UNITED STATES SECURITIES AND EXCHANGE COMMISSION WASHINGTON, D.C. 20549

	WASHINGTO	11, D.C. 2034)	
_	FORM	I 10-K	
ANNUAL REPORT PURSUANT TO SECTION 13 OR 15(0	i) OF THE SECURITIES E	EXCHANGE ACT OF 1934	
	For the fiscal year ended		
☐ TRANSITION REPORT PURSUANT TO SECTION 13 OR	•		34
	For the transition period Commission Fil	d fromto	
	MIDSTREAM	I PARTNERS	
ENABL	Exact name of registrant a	AM PARTNER as specified in its charter)	S, LP
Dela			72-1252419
(State or other jurisdiction of i	ncorporation or organizati	ion)	(I.R.S. Employer Identification No.)
499 West Sheridan Avenue, Suite	•	klahoma	73102
(Address of principal	al executive offices)		(Zip Code)
	(405) 52 Registrant's telephone nun		
Sec	urities registered pursuant	to Section 12(b) of the Act:	
Title of each class		symbol(s)	Name of each exchange on which registered
Common Units Representing Limited Partner Interests	EN	NBL	New York Stock Exchange
Securities registered pursuant to Section 12(g) of the Act: ${ m No}$	ne		
Indicate by check mark if the registrant is a well-known seasoned issu	uer, as defined in Rule 405 of	`the Securities Act. ☐ Yes ☒	No
Indicate by check mark if the registrant is not required to file reports	,		
Indicate by check mark whether the registrant (1) has filed all report such shorter period that the registrant was required to file such report	-		
Indicate by check mark whether the registrant has submitted electron during the preceding 12 months (or for such shorter period that the re			rsuant to Rule 405 of Regulation S-T (§ 232.405 of this chapter)
Indicate by check mark whether the registrant is a large accelerated definitions of "large accelerated filer," "accelerated filer," "smaller re			
Large accelerated filer		Accelerated filer	
Non-accelerated filer		Smaller reporting company	
	I	Emerging growth company	
If an emerging growth company, indicate by check mark if the restandards provided pursuant to Section 13(a) of the Exchange Act. \Box	gistrant has elected not to us	se the extended transition period	d for complying with any new or revised financial accounting
Indicate by check mark whether the registrant has filed a report on at $404(b)$ of the Sarbanes-Oxley Act (15 U.S.C.7262(b)) by the register			
Indicate by check mark whether the registrant is a shell company (as	defined in Rule 12b-2 of the	Exchange Act). ☐ Yes ⊠ No	
The aggregate market value of the Common Units held by non-affilia million.	tes of the registrant, based up	on the closing price of \$4.68 pe	r common unit on June 30, 2020, was approximately \$424
As of January 29, 2021, there were 435,565,067 common units outsta	nding.		
	DOCUMENTS INCORPOR	RATED BY REFERENCE	
	N	Ione	

ENABLE MIDSTREAM PARTNERS, LP FORM 10-K

TABLE OF CONTENTS

	Page
GLOSSARY OF TERMS	1
FORWARD-LOOKING STATEMENTS	1 4 5
SUMMARY OF RISK FACTORS	<u>5</u>
<u>Part I</u>	
Item 1. Business	7
Item 1A. Risk Factors	<u>31</u>
Item 1B. Unresolved Staff Comments	64 64 65
<u>Item 2. Properties</u>	<u>64</u>
<u>Item 3. Legal Proceedings</u>	<u>64</u>
<u>Item 4. Mine Safety Disclosures</u>	<u>65</u>
<u>Part II</u>	
Item 5. Market for Registrant's Common Equity, Related Stockholder Matters and Issuer Purchases of Equity Securities	<u>66</u>
<u>Item 6. Selected Financial Data</u>	<u>67</u>
Item 7. Management's Discussion and Analysis of Financial Condition and Results of Operations	68 92 93
<u>Item 7A. Quantitative and Qualitative Disclosures About Market Risk</u>	<u>92</u>
<u>Item 8. Financial Statements and Supplementary Data</u>	<u>93</u>
<u>Item 9. Changes in and Disagreements with Accountants on Accounting and Financial Disclosure</u>	<u>140</u>
Item 9A. Controls and Procedures	<u>140</u>
Part III	
Item 10. Directors, Executive Officers and Corporate Governance	<u>143</u>
Item 11. Executive Compensation	143 148
Item 12. Security Ownership of Certain Beneficial Owners and Management and Related Stockholder Matters	163
Item 13. Certain Relationships and Related Transactions, and Director Independence	165 165
Item 14. Principal Accounting Fees and Services	169
ichi 14. I fincipal Accounting I ces and services	<u>107</u>
Part IV	
Item 15. Exhibits, Financial Statement Schedules	<u>170</u>
Item 16. Form 10-K Summary	172
Signatures	173
<u>518-144-4-55</u>	<u>175</u>

i

Measurements

GLOSSARY

Measurements	
Bbl.	Barrel.42 U.S. gallons of petroleum products.
Bbl/d.	Barrels per day.
Bcf.	Billion cubic feet.
Bcf/d.	Billion cubic feet per day.
Btu.	British thermal unit. When used in terms of volume, Btu refers to the amount of natural gas required to raise the temperature of one pound of water by one degree Fahrenheit at one atmospheric pressure.
MBbl.	Thousand barrels.
MBbl/d.	Thousand barrels per day.
MMBtu.	Million British thermal units.
MMcf.	Million cubic feet of natural gas.
MMcf/d.	Million cubic feet per day.
TBtu.	Trillion British thermal units.
TBtu/d.	Trillion British thermal units per day.
Abbreviations	
ASC.	Accounting Standards Codification.
ASU.	Accounting Standards Update.
CAA.	Clean Air Act, as amended.
CFTC.	Commodity Futures Trading Commission.
CWA.	Clean Water Act.
DCF.	Distributable Cash Flow. Please read "Key Performance Indicators and Metrics" under Item 7. "Management's Discussion and Analysis of Financial Condition and Results of Operations" for the definition.
DOT.	Department of Transportation.
EBITDA.	Earnings before interest, taxes, depreciation and amortization.
EGT.	Enable Gas Transmission, LLC, a wholly owned subsidiary of the Partnership that operates an approximately 5,900-mile interstate pipeline that provides natural gas transportation and storage services to customers principally in the Anadarko, Arkoma and Ark-La-Tex Basins in Oklahoma, Texas, Arkansas, Louisiana, Missouri and Kansas.
EOCS.	Enable Oklahoma Crude Services, LLC, formerly Velocity Holdings, LLC, a wholly owned subsidiary of the Partnership that provides crude oil and condensate gathering services to customers in the SCOOP and STACK plays of the Anadarko Basin in Oklahoma.
EOIT.	Enable Oklahoma Intrastate Transmission, LLC, formerly Enogex LLC, a wholly owned subsidiary of the Partnership that operates an approximately 2,200-mile intrastate pipeline that provides natural gas transportation and storage services to customers in Oklahoma.
EPA.	Environmental Protection Agency.
ERISA.	Employee Retirement Income Security Act of 1974.
ESCP.	Enable South Central Pipeline, LLC, formerly Velocity Pipeline Partners, LLC, in which the Partnership, through EOCS, owns a 60% joint venture interest in a 26-mile pipeline system with a third party which owns and operates a refinery connected to the EOCS system.
ETGP.	Enable Texola Gathering & Processing, LLC, formerly Align Midstream, LLC, a wholly owned subsidiary of the Partnership that provides natural gas gathering and processing services to customers in the Cotton Valley and Haynesville plays of the Ark-La-Tex Basin in Texas.
FASB.	Financial Accounting Standards Board.
FERC.	Federal Energy Regulatory Commission.
GAAP.	Accounting principles generally accepted in the United States of America.
GHG.	Greenhouse gas.
0110.	Greenhouse gus.
ICA.	Interstate Commerce Act.

approximately 1,600-mile interstate pipeline that provides natural gas transportation and sforage services principally in Texas, Arkansas, Louisiana, Missouri and Illinois. NGA. Natural Gas Act of 1938. NGL(s). Natural Gas Hot of 1978. NGPA. Natural Gas Policy Act of 1978. NWP 12. United States Army Corps of Engineers Clean Water Act Section 404 Nationwide Permit 12. NYMEX. New York Mercantile Exchange. NYSE. New York Stock Exchange. OCC. Oklahoma Corporation Commission. OPEC. Organization of the Petroleum Exporting Countries. PIHMSA. Pipeline and Hazardous Materials Safety Administration. S&P. Standard & Poor's Rating Services. SCOOP. South Central Oklahoma Oil Province. SEC. Securities and Exchange Commission. SESH. Southeast Supply Header, LLC, in which the Partnership owns a 50% interest as of December 31, 2020, that operates an approximately 290-mile interstate natural gas pipeline from Perryville, Louisiana to southwestern Alabama near the Gulf Coast. STACK. Sooner Trend Anadarko Basin Canadian and Kingfisher Counties. WIT. West Texas Intermediate. Terms and Definitions 2019 Notes. S500 million aggregate principal amount of the Partnership's 2.400% senior notes due 2019. 2019 Term Loan Agreement. Unsecured term loan agreement dated January 29, 2019, by and among Enable Midstream Partners, LP and Bank of America, N.A., as administrative agent, and the several lenders from time to time party thereto. 2024 Notes. S600 million aggregate principal amount of the Partnership's 3.900% senior notes due 2024. 2027 Notes. S800 million aggregate principal amount of the Partnership's 4.950% senior notes due 2024. 2028 Notes. S800 million aggregate principal amount of the Partnership's 4.900% senior notes due 2024. 2028 Notes. S800 million aggregate principal amount of the Partnership's 4.900% senior notes due 2028. 2029 Notes. S500 million aggregate principal amount of the Partnership's 4.900% senior notes due 2029. 2044 Notes. S500 million aggregate principal amount of the Partnership's 5.0000		
LIBOR. London Interbank Offered Rate. LNG. Liquefied natural gas. MAOP. Maximum allowable operating pressure for gas pipelines. MOP. Maximum allowable operating pressure for hazardous liquid pipelines. MOR. Maximum operating pressure for hazardous liquid pipelines. Enable Mississipi River Transmission, LLC, a wholly owned subsidiary of the Partnership that operates an approximately 1,600-mile interstate pipeline that provides natural gas transportation and storage services principally in Texas, Arkansas, Louisiana, Missouri and Illinois. NGA. Natural Gas Act of 1938. NGL(6). Natural Gas Act of 1938. NGL(6). Natural Gas Policy Act of 1978. NGL(6). Natural Gas Policy Act of 1978. NWP 12. United States Army Corps of Engineers Clean Water Act Section 404 Nationwide Permit 12. NYMEX. New York Mercantile Exchange. NYSE. New York Stock Exchange. OCC. Oklahoma Corporation Commission. OPEC. Organization of the Petroleum Exporting Countries. PHMSA. Pipeline and Hazardous Materials Safety Administration. SAP. Standard & Poor's Rating Services. SCOOP. South Central Oklahoma Oil Province. SESH. Southeast Supply Header, LLC, in which the Partnership owns a 50% interest as of December 31, 2020, that operates an approximately 290-mile interstate natural gas pipeline from Perryville, Louisiana to southwestern Alabama near the Gulf Coast. STACK. Sooner Trend Anadarko Basin Canadian and Kingfisher Counties. WIT. West Texas Intermediate. Terms and Definitions 2019 Notes. S00 million aggregate principal amount of the Partnership's 2.400% senior notes due 2019. Unsecured term loan agreement dated January 29, 2019, by and among Enable Midstream Partners, LP and Bank of America, N.A., as administrative agent, and the several lenders from time to time party thereto. 2024 Notes. S00 million aggregate principal amount of the Partnership's 4.400% senior notes due 2019. 2024 Notes. S00 million aggregate principal amount of the Partnership's 4.950% senior notes due 2029. 2038 Notes. S800 million aggregate principal		
Liquefied natural gas MAOP Maximum allowable operating pressure for gas pipelines. MAOP Maximum allowable operating pressure for hazardous liquid pipelines. MRT.		
MAIOR Maximum allowable operating pressure for gas pipelines. MOP. Maximum operating pressure for hazardous liquid pipelines. MRT. Enable Mississippi River. Enable Mississippi River. MCA. Natural Gas Act of 1938. NG.I. Natural Gas Act of 1938. NGL(s). Natural Gas Holidy, which are the hydrocarbon liquids contained within the natural gas stream including condensate. NGPA. Natural Gas Policy Act of 1978. NWP 12. United States Army Corps of Fagineers Clean Water Act Section 404 Nationwide Permit 12. NYMEX. New York Mercantile Exchange. NSE. New York Stock Exchange. OCC. Oklahoma Corporation Commission. OFEC. Organization of the Petroleum Exporting Countries. PIIMSA. Pipeline and Hazardous Materials Safety Administration. SER Standard & Poor's Rating Services. SCOOP. South Central Oklahoma Oil Province. SEC. Securities and Exchange Commission. STACK. Soundesst Supply Header, LLC, in which the Partnership owns a 50% interest as of December 31, 2020, that operates an approximately 290-mile interstate natural gas pipeline from Perryville, Louisiana to southwestern Alabama near the Gulff Coast. S		
MOP. Maximum operating pressure for hazardous liquid pipelines. MRT. Enable Mississippi River Transmission, LLC, a wholly owned subsidiary of the Partnership that operates an approximately 1,600-mile interstate pipeline that provides natural gas transportation and storage services principally in Texas, Arkansas, Louisiana, Missouri and Illinois. NGA. Natural Gas Act of 138. NGL(s). Natural Gas Policy Act of 1978. NGPA. Natural Gas Policy Act of 1978. NGPA. Natural Gas Policy Act of 1978. NWP 12. United States Army Corps of Engineers Clean Water Act Section 404 Nationwide Permit 12. NYMEX. New York Mercantile Exchange. NISE. New York Mercantile Exchange. OCC. Oklahoma Corporation Commission. OPEC. Organization of the Petroleum Exporting Countries. PHMSA. Pipeline and Hazardous Materials Safety Administration. S&P. Standard & Poor's Rating Services. SCOOP. South Central Oklahoma Oil Province. SESH. Southeast Supply Header, LLC, in which the Partnership owns a 50% interest as of December 31, 2020, that operates an approximately 290-mile interstate natural gas pipeline from Perryville, Louisiana to southwestern Alabama near the Gulf Coast. STICK. Sooner Trend Anadarko Basin Canadian and Kingfishe	1.51	i C
### Spropromately 1,600 mile interstate pipeline that provides natural gas transportation and storage services principally in Pexas, Arkansas, Louisiana, Missouri and Illinois. ### NGL(s). **NGL(s).** **Natural Gas Act of 1938.** **NGPA.** **Natural Gas Policy Act of 1978.** **NWP 12.** **United States Army Corps of Engineers Clean Water Act Section 404 Nationwide Permit 12.** **NYMEX.** **New York Mercantile Exchange.** **OCC.** **Oklahoma Corporation Commission.** **OPEC.** **Organization of the Petroleum Exporting Countries.** **PIINSA.** **Pipeline and Hazardous Materials Safety Administration.** **SRP.** **Scoop.** **South Central Oklahoma Oil Province.** **SEC.** **Securities and Exchange Commission.** **SESIL.** **Southeast Supply Header, LLC, in which the Partnership owns a 50% interest as of December 31, 2020, that operates an approximately 290-mile interstate natural gas pipeline from Perryville, Louisiana to southwestern Alabama near the Cull Coast.** **STACK.** **Sooner Trend Anadarko Basin Canadian and Kingfisher Counties.** **WTI.** **WTI.** **West Texas Intermediate.** **Terms and Definition.** **State Sooner Trend Anadarko Basin Canadian and Kingfisher Counties.** **WTI.** **West Texas Intermediate.** **Terms and Definition.** **Sooner Trend Anadarko Basin Canadian and Kingfisher Counties.** **WTI.** **WIT.** **West Texas Intermediate.** **Terms and Definition.** **Sooner Trend Anadarko Basin Canadian and Kingfisher Counties.** **WTI.** **WIT.** **West Texas Intermediate.** **Terms and Definition.** **Sooner Trend Anadarko Basin Canadian and Kingfisher Counties.** **WTI.** **WIT.** **West Texas Intermediate.** **Terms and Definition.** **WIT.** **West Texas Intermediate.** **West Texas Intermediate.** **Terms and Definition.** **With Texas Interme		
approximately 1,600-mile interstate pipeline that provides natural gas transportation and storage services principally in Texas, Arkanasa, Lousiana, Missouri and Illinois. NGA. Natural Gas Act of 1938. NGG(s). Natural gas liquid(s), which are the hydrocarbon liquids contained within the natural gas stream including condensate. NGPA. Natural Gas Policy Act of 1978. NWP 12. United States Army Corps of Engineers Clean Water Act Section 404 Nationwide Permit 12. NYMEX. New York Mereantile Exchange. OCC. Oklahoma Corporation Commission. OPEC. Organization of the Petroleum Exporting Countries. PIPHMSA. Pipeline and Hazardous Materials Safety Administration. S&P. Standard & Poor's Rating Services. SCOOP. South Central Oklahoma Oil Province. SEC. Securities and Exchange Commission. SESH. Southeast Supply Header, LLC, in which the Partnership owns a 50% interest as of December 31, 2020, that operates an approximately 290-mile interstate natural gas pipeline from Perryville, Louisiana to southwestern Alabama near the Gulf Coast. STACK. Sooner Trend Anadarable y30-mile interstate natural gas pipeline from Perryville, Louisiana to southwestern Alabama near the Gulf Coast. STACK. Sooner Trend Anadarko Basin Canadian and Kingfisher Counties. WTI. West Texas Intermediate. Vest Texas Intermediate. Vest Texas Intermediate. Unsecured term loan agreegate principal amount of the Partnership's 2.400% senior notes due 2019. 2019 Notes. S500 million aggregate principal amount of the Partnership's 3.900% senior notes due 2024. 2027 Notes. S600 million aggregate principal amount of the Partnership's 4.950% senior notes due 2024. 2027 Notes. S600 million aggregate principal amount of the Partnership's 4.950% senior notes due 2024. 2028 Notes. S600 million aggregate principal amount of the Partnership's 4.950% senior notes due 2024. 2027 Notes. S500 million aggregate principal amount of the Partnership's 4.950% senior notes due 2024. 2028 Notes. S600 million aggregate principal amount of the P	MOP.	1 01
NGL(s). Natural gas liquid(s), which are the hydrocarbon liquids contained within the natural gas stream including condensate. NGPA. Natural Gas Policy Act of 1978. NWP 12. United States Army Corps of Engineers Clean Water Act Section 404 Nationwide Permit 12. NYMEX. New York Mcreantile Exchange. NYSE. New York Stock Exchange. OCC. Oklahoma Corporation Commission. OPEC. Organization of the Petroleum Exporting Countries. PIHMSA. Pipeline and Hazardous Materials Safety Administration. S&P. Standard & Poor's Rating Services. SCOOP. South Central Oklahoma Oil Province. SESH. South Least Supply Header, LLC, in which the Partnership owns a 50% interest as of December 31, 2020, that operates an approximately 290-mile interstate natural gas pipeline from Perryville, Louisiana to southwestern Alabama near the Gulf Coast. STACK. Sooner Trend Anadarko Basin Canadian and Kingfisher Counties. WIT. West Texas Intermediate. Terms and Definitions S500 million aggregate principal amount of the Partnership's 2.400% senior notes due 2019. 2019 Term Loan Agreement. Unsecured term loan agreement dated January 29, 2019, by ad among Enable Midstream Partners, LP and Bank of America, N.A., as administrative agent, and the several lenders from time to time party theret	MRT.	approximately 1.600-mile interstate pipeline that provides natural gas transportation and storage services
NGPA. Natural Gas Policy Act of 1978. NWP 12. United States Army Corps of Engineers Clean Water Act Section 404 Nationwide Permit 12. NYMEX. New York Mercantile Exchange. NYSE. New York Stock Exchange. OCC. Oklahoma Corporation Commission. OPEC. Organization of the Petroleum Exporting Countries. PIHMSA. Pipeline and Hazardous Materials Safety Administration. S&P. Standard & Poor's Rating Services. SCOOP. South Central Oklahoma Oil Province. SEC. Securities and Exchange Commission. SESH. Southeast Supply Header, LLC, in which the Partnership owns a 50% interest as of December 31, 2020, that operates an approximately 290-mile interstate natural gas pipeline from Perryville, Louisiana to southwestern Alabama near the Gulf Coast. STACK. Sooner Trend Anadarko Basin Canadian and Kingfisher Counties. WIT. West Texas Intermediate. Terms and Definitions 2019 Notes. S500 million aggregate principal amount of the Partnership's 2.400% senior notes due 2019. 2019 Term Loan Agreement. Unsecured term loan agreement dated January 29, 2019, by and among Enable Midstream Partners, LP and Bank of America, N.A., as administrative agent, and the several lenders from time to time party thereto. 2024 Notes. S600 million aggregate principal amount of the Partnership's 3.400% senior notes due 2024. 2027 Notes. S700 million aggregate principal amount of the Partnership's 4.400% senior notes due 2027. 2028 Notes. S800 million aggregate principal amount of the Partnership's 4.150% senior notes due 2027. 2029 Notes. S500 million aggregate principal amount of the Partnership's 5.000% senior notes due 2029. 2024 Notes. S500 million aggregate principal amount of the Partnership's 4.150% senior notes due 2029. 2029 Notes. S500 million aggregate principal amount of the Partnership's 5.000% senior notes due 2029. 2029 Notes. S500 million aggregate principal amount of the Partnership's 5.000% senior notes due 2029. 2029 Notes. S500 million aggregate principal amount of the Partnership's 5.000% senior notes due 2029. 2020 N	NGA.	Natural Gas Act of 1938.
NWP 12 United States Army Corps of Engineers Clean Water Act Section 404 Nationwide Permit 12. NYMEX. New York Mercantile Exchange. NYSE. New York Stock Exchange. OCC. Oklahoma Corporation Commission. OPEC. Organization of the Petroleum Exporting Countries. PHMSA. Pipeline and Hazardous Materials Safety Administration. S&P. Standard & Poor's Rating Services. SCOOP. South Central Oklahoma Oil Province. SEC. Securities and Exchange Commission. SESH. Southeast Supply Header, LLC, in which the Partnership owns a 50% interest as of December 31, 2020, that operates an approximately 290—mile interstate natural gas pipeline from Perryville, Louisiana to southwestern Alabama near the Gulf Coast. STACK. Sooner Trend Anadarko Basin Canadian and Kingfisher Counties. WTI. West Texas Intermediate. Terms and Definitions S500 million aggregate principal amount of the Partnership's 2.400% senior notes due 2019. 2019 Notes. \$500 million aggregate principal amount of the Partnership's 2.400% senior notes due 2024. 2021 Notes. \$600 million aggregate principal amount of the Partnership's 4.400% senior notes due 2024. 2023 Notes. \$500 million aggregate principal amount of the Partnership's 4.400% senior notes due	NGL(s).	
NYMEX. New York Mercantile Exchange. NYSE. New York Stock Exchange. OCC. Oklahoma Corporation Commission. OPEC. Organization of the Petroleum Exporting Countries. PHMSA. Pipeline and Hazardous Materials Safety Administration. S&P. Standard & Poor's Rating Services. SCOOP. South Central Oklahoma Oil Province. SEC. Securities and Exchange Commission. SESH. Southeast Supply Header, LLC, in which the Partnership owns a 50% interest as of December 31, 2020, that operates an approximately 290-mile interstate natural gas pipeline from Perryville, Louisiana to southwestern Alabama near the Gulf Coast. STACK. Sooner Trend Anadarko Basin Canadian and Kingfisher Counties. WITI. West Texas Intermediate. Terms and Definitions S500 million aggregate principal amount of the Partnership's 2.400% senior notes due 2019. 2019 Notes. \$500 million aggregate principal amount of the Partnership's 2.400% senior notes due 2019. 2019 Term Loan Agreement. Unsecured term loan agreement dated January 29, 2019, by and among Enable Midstream Partners, LP and Bank of America, NA., as administrative agent, and the several lenser from time to time party hereto. 2024 Notes. \$600 million aggregate principal amount of the Partnership's 3.900% senior notes due 2024.	NGPA.	Natural Gas Policy Act of 1978.
NYSE. New York Stock Exchange. OCC. Oklahoma Corporation Commission. OPEC Organization of the Petroleum Exporting Countries. PHMSA. Pipeline and Hazardous Materials Safety Administration. S&P. Standard & Poor's Rating Services. SCOOP. South Central Oklahoma Oil Province. SEC. Securities and Exchange Commission. SESII. Southeast Supply Header, LLC, in which the Partnership owns a 50% interest as of December 31, 2020, that operates an approximately 290-mile interstate natural gas pipeline from Perryville, Louisiana to southwestern Alabama near the Gulf Coast. STACK. Sooner Trend Anadarko Basin Canadian and Kingfisher Counties. WTI. West Texas Intermediate. Terms and Definitions 2019 Notes. \$500 million aggregate principal amount of the Partnership's 2.400% senior notes due 2019. Unsecured term loan agreement dated January 29, 2019, by and among Enable Midstream Partners, LP and Bank of America, N.A., as administrative agent, and the several lenders from time to time party thereto. 2024 Notes. \$600 million aggregate principal amount of the Partnership's 3.900% senior notes due 2027. 2028 Notes. \$500 million aggregate principal amount of the Partnership's 4.400% senior notes due 2027. 2028 Notes. \$800 million aggregate principal amount of the Partnership's 4.450% senior notes due 2027. 2028 Notes. \$800 million aggregate principal amount of the Partnership's 4.950% senior notes due 2028. 2029 Notes. \$550 million aggregate principal amount of the Partnership's 4.950% senior notes due 2028. 2044 Notes \$550 million aggregate principal amount of the Partnership's 4.150% senior notes due 2028. 2044 Notes \$550 million aggregate principal amount of the Partnership's 4.150% senior notes due 2028. 2044 Notes \$550 million aggregate principal amount of the Partnership's 5.000% senior notes due 2029. 2044 Notes \$550 million aggregate principal amount of the Partnership's 5.000% senior notes due 2044. 40 please read "Key Performance Indicators and Metrics" under Item 7. "Management's Discussion and Analysis of Financial Conditi	NWP 12.	United States Army Corps of Engineers Clean Water Act Section 404 Nationwide Permit 12.
OCC. Oklahoma Corporation Commission. OPEC. Organization of the Petroleum Exporting Countries. PHMSA. Pipeline and Hazardous Materials Safety Administration. S&P. Standard & Poor's Rating Services. SCOOP. South Central Oklahoma Oil Province. SEC. Securities and Exchange Commission. SESH. Southeast Supply Header, LLC, in which the Partnership owns a 50% interest as of December 31, 2020, that operates an approximately 290-mile interstate natural gas pipeline from Perryville, Louisiana to southwestern Alabama near the Gulf Coast. STACK. Sooner Trend Anadarko Basin Canadian and Kingfisher Counties. WITI. West Texas Intermediate. Terms and Definitions S500 million aggregate principal amount of the Partnership's 2.400% senior notes due 2019. 2019 Term Loan Agreement. Unsecured term loan agreement dated January 29, 2019, by and among Enable Midstream Partners, LP and Bank of America, N.A., as administrative agent, and the several lenders from time to time party thereto. 2024 Notes. \$600 million aggregate principal amount of the Partnership's 3.900% senior notes due 2024. 2027 Notes. \$700 million aggregate principal amount of the Partnership's 4.400% senior notes due 2024. 2028 Notes. \$800 million aggregate principal amount of the Partnership's 4.950% senior notes due 2029.	NYMEX.	New York Mercantile Exchange.
OPEC. Organization of the Petroleum Exporting Countries. PHMSA. Pipeline and Hazardous Materials Safety Administration. S&P. Standard & Poor's Rating Services. SCOOP. South Central Oklahoma Oil Province. SEC. Securities and Exchange Commission. SESH. Southeast Supply Header, LLC, in which the Partnership owns a 50% interest as of December 31, 2020, that operates an approximately 290-mile interstate natural gas pipeline from Perryville, Louisiana to southwestern Alabama near the Gulf Coast. STACK. Sooner Trend Anadarko Basin Canadian and Kingfisher Counties. WTI. West Texas Intermediate. Terms and Definitions S500 million aggregate principal amount of the Partnership's 2.400% senior notes due 2019. 2019 Notes. \$500 million aggregate principal amount of the Partnership's 3.900% senior notes due 2019. 2024 Notes. \$600 million aggregate principal amount of the Partnership's 4.400% senior notes due 2024. 2027 Notes. \$800 million aggregate principal amount of the Partnership's 4.400% senior notes due 2027. 2028 Notes. \$800 million aggregate principal amount of the Partnership's 4.400% senior notes due 2028. 2029 Notes. \$550 million aggregate principal amount of the Partnership's 5.400% senior notes due 2029. 2044 Notes. \$550 million aggregate princip	NYSE.	New York Stock Exchange.
PHMSA. Pipeline and Hazardous Materials Safety Administration. S&P. Standard & Poor's Rating Services. SCOOP. South Central Oklahoma Oil Province. SEC. Securities and Exchange Commission. SESH. Southeast Supply Header, LLC, in which the Partnership owns a 50% interest as of December 31, 2020, that operates an approximately 290-mile interstate natural gas pipeline from Perryville, Louisiana to southwestern Alabama near the Gulf Coast. STACK. Sooner Trend Anadarko Basin Canadian and Kingfisher Counties. WTI. West Texas Intermediate. Terms and Definitions S500 million aggregate principal amount of the Partnership's 2.400% senior notes due 2019. 2019 Notes. \$500 million aggregate principal amount of the Partnership's 2.900% senior notes due 2019. 2019 Term Loan Agreement. Unsecured term loan agreement dated January 29, 2019, by and among Enable Midstream Partners, LP and Bank of America, N.A., as administrative agent, and the several lenders from time to time party thereto. 2024 Notes. \$600 million aggregate principal amount of the Partnership's 3.900% senior notes due 2024. 2027 Notes. \$700 million aggregate principal amount of the Partnership's 4.150% senior notes due 2028. 2029 Notes. \$800 million aggregate principal amount of the Partnership's 4.150% senior notes due 2028. 2029 Notes. \$550 millio	OCC.	Oklahoma Corporation Commission.
PHMSA. Pipeline and Hazardous Materials Safety Administration. S&P. Standard & Poor's Rating Services. SCOOP. South Central Oklahoma Oil Province. SEC. Securities and Exchange Commission. SESH. Southeast Supply Header, LLC, in which the Partnership owns a 50% interest as of December 31, 2020, that operates an approximately 290-mile interstate natural gas pipeline from Perryville, Louisiana to southwestern Alabama near the Gulf Coast. STACK. Sooner Trend Anadarko Basin Canadian and Kingfisher Counties. WTI. West Texas Intermediate. Terms and Definitions S500 million aggregate principal amount of the Partnership's 2.400% senior notes due 2019. 2019 Notes. \$500 million aggregate principal amount of the Partnership's 2.900% senior notes due 2019. 2019 Term Loan Agreement. Unsecured term loan agreement dated January 29, 2019, by and among Enable Midstream Partners, LP and Bank of America, N.A., as administrative agent, and the several lenders from time to time party thereto. 2024 Notes. \$600 million aggregate principal amount of the Partnership's 3.900% senior notes due 2024. 2027 Notes. \$700 million aggregate principal amount of the Partnership's 4.150% senior notes due 2028. 2029 Notes. \$800 million aggregate principal amount of the Partnership's 4.150% senior notes due 2028. 2029 Notes. \$550 millio	OPEC.	Organization of the Petroleum Exporting Countries.
S&P. Standard & Poor's Rating Services. SCOOP. South Central Oklahoma Oil Province. SEC. Securities and Exchange Commission. SEM. Southeast Supply Header, LLC, in which the Partnership owns a 50% interest as of December 31, 2020, that operates an approximately 290-mile interstate natural gas pipeline from Perryville, Louisiana to southwestern Alabama near the Gulf Coast. STACK. Sooner Trend Anadarko Basin Canadian and Kingfisher Counties. WTI. West Texas Intermediate. Terms and Definitions Terms and Definitions 2019 Notes. \$500 million aggregate principal amount of the Partnership's 2.400% senior notes due 2019. 2019 Term Loan Agreement. Unsecured term loan agreement dated January 29, 2019, by and among Enable Midstream Partners, LP and Bank of America, N.A., as administrative agent, and the several lenders from time to time party thereto. 2024 Notes. \$600 million aggregate principal amount of the Partnership's 3.900% senior notes due 2024. 2027 Notes. \$700 million aggregate principal amount of the Partnership's 4.400% senior notes due 2027. 2028 Notes. \$800 million aggregate principal amount of the Partnership's 4.150% senior notes due 2028. 2029 Notes. \$550 million aggregate principal amount of the Partnership's 4.150% senior notes due 2029. 2024 Notes. \$550 million aggregate principal amount o	PHMSA.	, ,
SCOOP. South Central Oklahoma Oil Province. SEC. Securities and Exchange Commission. SESH. Southeast Supply Header, LLC, in which the Partnership owns a 50% interest as of December 31, 2020, that operates an approximately 290-mile interstate natural gas pipeline from Perryville, Louisiana to southwestern Alabama near the Gulf Coast. STACK. Sooner Trend Anadarko Basin Canadian and Kingfisher Counties. WTI. West Texas Intermediate. Terms and Definitions 2019 Notes. \$500 million aggregate principal amount of the Partnership's 2.400% senior notes due 2019. 2019 Term Loan Agreement. Unsecured term loan agreement dated January 29, 2019, by and among Enable Midstream Partners, LP and Bank of America, N.A., as administrative agent, and the several lenders from time to time party thereto. 2024 Notes. \$600 million aggregate principal amount of the Partnership's 3.900% senior notes due 2024. 2027 Notes. \$700 million aggregate principal amount of the Partnership's 4.400% senior notes due 2027. 2028 Notes. \$800 million aggregate principal amount of the Partnership's 4.150% senior notes due 2028. 2029 Notes. \$550 million aggregate principal amount of the Partnership's 4.150% senior notes due 2044. Adjusted EBITDA. Please read "Key Performance Indicators and Metrics" under Item 7. "Management's Discussion and Analysis of Financial Condition and Results of Operations"	S&P.	•
Southeast Supply Header, LLC, in which the Partnership owns a 50% interest as of December 31, 2020, that operates an approximately 290-mile interstate natural gas pipeline from Perryville, Louisiana to southwestern Alabama near the Gulf Coast. STACK. Sooner Trend Anadarko Basin Canadian and Kingfisher Counties. WTI. West Texas Intermediate. Terms and Definitions 2019 Notes. \$5500 million aggregate principal amount of the Partnership's 2.400% senior notes due 2019. 2019 Term Loan Agreement. Unsecured term loan agreement dated January 29, 2019, by and among Enable Midstream Partners, LP and Bank of America, N.A., as administrative agent, and the several lenders from time to time party thereto. 2024 Notes. \$600 million aggregate principal amount of the Partnership's 3.900% senior notes due 2024. 2027 Notes. \$500 million aggregate principal amount of the Partnership's 4.400% senior notes due 2024. 2028 Notes. \$800 million aggregate principal amount of the Partnership's 4.450% senior notes due 2028. 2029 Notes. \$550 million aggregate principal amount of the Partnership's 4.150% senior notes due 2029. 2044 Notes. \$550 million aggregate principal amount of the Partnership's 5.000% senior notes due 2029. 2044 Notes. \$550 million aggregate principal amount of the Partnership's 5.000% senior notes due 2024. Adjusted EBITDA. Please read "Key Performance Indicators and Metrics" under Item 7. "Management's Discussion and Analysis of Financial Condition and Results of Operations" for the definition. Adjusted interest expense. Please read "Key Performance Indicators and Metrics" under Item 7. "Management's Discussion and Analysis of Financial Condition and Results of Operations" for the definition. Atoka. Atoka Midstream LLC, in which the Partnership owns a 50% interest as of December 31, 2020, which provides gathering and processing services to customers in the Arkoma Basin in Oklahoma. The offer and sale, from time to time, of common units representing limited partner interests having an aggregate offering pr	SCOOP.	Č
Southeast Supply Header, LLC, in which the Partnership owns a 50% interest as of December 31, 2020, that operates an approximately 290-mile interstate natural gas pipeline from Perryville, Louisiana to southwestern Alabama near the Gulf Coast. STACK. Sooner Trend Anadarko Basin Canadian and Kingfisher Counties. WTI. West Texas Intermediate. Terms and Definitions 2019 Notes. \$5500 million aggregate principal amount of the Partnership's 2.400% senior notes due 2019. 2019 Term Loan Agreement. Unsecured term loan agreement dated January 29, 2019, by and among Enable Midstream Partners, LP and Bank of America, N.A., as administrative agent, and the several lenders from time to time party thereto. 2024 Notes. \$600 million aggregate principal amount of the Partnership's 3.900% senior notes due 2024. 2027 Notes. \$500 million aggregate principal amount of the Partnership's 4.400% senior notes due 2024. 2028 Notes. \$800 million aggregate principal amount of the Partnership's 4.450% senior notes due 2028. 2029 Notes. \$550 million aggregate principal amount of the Partnership's 4.150% senior notes due 2029. 2044 Notes. \$550 million aggregate principal amount of the Partnership's 5.000% senior notes due 2029. 2044 Notes. \$550 million aggregate principal amount of the Partnership's 5.000% senior notes due 2024. Adjusted EBITDA. Please read "Key Performance Indicators and Metrics" under Item 7. "Management's Discussion and Analysis of Financial Condition and Results of Operations" for the definition. Adjusted interest expense. Please read "Key Performance Indicators and Metrics" under Item 7. "Management's Discussion and Analysis of Financial Condition and Results of Operations" for the definition. Atoka. Atoka Midstream LLC, in which the Partnership owns a 50% interest as of December 31, 2020, which provides gathering and processing services to customers in the Arkoma Basin in Oklahoma. The offer and sale, from time to time, of common units representing limited partner interests having an aggregate offering pr	SEC.	Securities and Exchange Commission.
Terms and Definitions 2019 Notes. \$500 million aggregate principal amount of the Partnership's 2.400% senior notes due 2019. 2019 Term Loan Agreement. Unsecured term loan agreement dated January 29, 2019, by and among Enable Midstream Partners, LP and Bank of America, N.A., as administrative agent, and the several lenders from time to time party thereto. 2024 Notes. \$600 million aggregate principal amount of the Partnership's 3.900% senior notes due 2024. 2027 Notes. \$700 million aggregate principal amount of the Partnership's 4.400% senior notes due 2027. 2028 Notes. \$800 million aggregate principal amount of the Partnership's 4.950% senior notes due 2028. 2029 Notes. \$550 million aggregate principal amount of the Partnership's 5.000% senior notes due 2029. 2044 Notes. \$550 million aggregate principal amount of the Partnership's 5.000% senior notes due 2024. Adjusted EBITDA. \$550 million aggregate principal amount of the Partnership's 5.000% senior notes due 2044. Adjusted EBITDA. Please read "Key Performance Indicators and Metrics" under Item 7. "Management's Discussion and Analysis of Financial Condition and Results of Operations" for the definition. Adjusted interest expense. Please read "Key Performance Indicators and Metrics" under Item 7. "Management's Discussion and Analysis of Financial Condition and Results of Operations" for the definition. Atoka Midstream LLC, in which the Partnership owns a 50% interest as of December 31, 2020, which provides gathering and processing services to customers in the Arkoma Basin in Oklahoma. ATM Program. The offer and sale, from time to time, of common units representing limited partner interests having an aggregate offering price of up to \$200 million in quantities, by sales methods and at prices determined by market conditions and other factors at the time of such sales, pursuant to that certain ATM Equity Offering Sales Agreement, entered into on May 12, 2017.	SESH.	Southeast Supply Header, LLC, in which the Partnership owns a 50% interest as of December 31, 2020, that operates an approximately 290-mile interstate natural gas pipeline from Perryville, Louisiana to southwestern
Terms and Definitions 2019 Notes. \$500 million aggregate principal amount of the Partnership's 2.400% senior notes due 2019. 2019 Term Loan Agreement. Unsecured term loan agreement dated January 29, 2019, by and among Enable Midstream Partners, LP and Bank of America, N.A., as administrative agent, and the several lenders from time to time party thereto. 2024 Notes. \$600 million aggregate principal amount of the Partnership's 3.900% senior notes due 2024. 2027 Notes. \$700 million aggregate principal amount of the Partnership's 4.400% senior notes due 2027. 2028 Notes. \$800 million aggregate principal amount of the Partnership's 4.950% senior notes due 2028. 2029 Notes. \$550 million aggregate principal amount of the Partnership's 5.000% senior notes due 2029. 2044 Notes. \$550 million aggregate principal amount of the Partnership's 5.000% senior notes due 2024. Adjusted EBITDA. \$550 million aggregate principal amount of the Partnership's 5.000% senior notes due 2044. Adjusted EBITDA. Please read "Key Performance Indicators and Metrics" under Item 7. "Management's Discussion and Analysis of Financial Condition and Results of Operations" for the definition. Adjusted interest expense. Please read "Key Performance Indicators and Metrics" under Item 7. "Management's Discussion and Analysis of Financial Condition and Results of Operations" for the definition. Atoka Midstream LLC, in which the Partnership owns a 50% interest as of December 31, 2020, which provides gathering and processing services to customers in the Arkoma Basin in Oklahoma. ATM Program. The offer and sale, from time to time, of common units representing limited partner interests having an aggregate offering price of up to \$200 million in quantities, by sales methods and at prices determined by market conditions and other factors at the time of such sales, pursuant to that certain ATM Equity Offering Sales Agreement, entered into on May 12, 2017.	STACK.	Sooner Trend Anadarko Basin Canadian and Kingfisher Counties.
2019 Notes. \$500 million aggregate principal amount of the Partnership's 2.400% senior notes due 2019. 2019 Term Loan Agreement. Unsecured term loan agreement dated January 29, 2019, by and among Enable Midstream Partners, LP and Bank of America, N.A., as administrative agent, and the several lenders from time to time party thereto. \$600 million aggregate principal amount of the Partnership's 3.900% senior notes due 2024. \$700 million aggregate principal amount of the Partnership's 4.400% senior notes due 2027. \$800 million aggregate principal amount of the Partnership's 4.950% senior notes due 2028. \$800 million aggregate principal amount of the Partnership's 4.950% senior notes due 2028. \$550 million aggregate principal amount of the Partnership's 5.000% senior notes due 2029. \$550 million aggregate principal amount of the Partnership's 5.000% senior notes due 2029. \$550 million aggregate principal amount of the Partnership's 5.000% senior notes due 2044. **Adjusted EBITDA.** Please read "Key Performance Indicators and Metrics" under Item 7. "Management's Discussion and Analysis of Financial Condition and Results of Operations" for the definition. **Adoka didstream LLC, in which the Partnership owns a 50% interest as of December 31, 2020, which provides gathering and processing services to customers in the Arkoma Basin in Oklahoma. **ATM Program.** The offer and sale, from time to time, of common units representing limited partner interests having an aggregate offering price of up to \$200 million in quantities, by sales methods and at prices determined by market conditions and other factors at the time of such sales, pursuant to that certain ATM Equity Offering Sales Agreement, entered into on May 12, 2017. **Board of Directors.** The board of directors of Enable GP, LLC.	WTI.	· · · · · · · · · · · · · · · · · · ·
2019 Term Loan Agreement. Unsecured term loan agreement dated January 29, 2019, by and among Enable Midstream Partners, LP and Bank of America, N.A., as administrative agent, and the several lenders from time to time party thereto. 2024 Notes. \$600 million aggregate principal amount of the Partnership's 3.900% senior notes due 2024. \$700 million aggregate principal amount of the Partnership's 4.400% senior notes due 2027. 2028 Notes. \$800 million aggregate principal amount of the Partnership's 4.950% senior notes due 2028. \$550 million aggregate principal amount of the Partnership's 4.150% senior notes due 2029. 2044 Notes. \$550 million aggregate principal amount of the Partnership's 5.000% senior notes due 2044. Adjusted EBITDA. Please read "Key Performance Indicators and Metrics" under Item 7. "Management's Discussion and Analysis of Financial Condition and Results of Operations" for the definition. Adjusted interest expense. Please read "Key Performance Indicators and Metrics" under Item 7. "Management's Discussion and Analysis of Financial Condition and Results of Operations" for the definition. Atoka. Atoka Midstream LLC, in which the Partnership owns a 50% interest as of December 31, 2020, which provides gathering and processing services to customers in the Arkoma Basin in Oklahoma. ATM Program. The offer and sale, from time to time, of common units representing limited partner interests having an aggregate offering price of up to \$200 million in quantities, by sales methods and at prices determined by market conditions and other factors at the time of such sales, pursuant to that certain ATM Equity Offering Sales Agreement, entered into on May 12, 2017. Board of Directors. The board of directors of Enable GP, LLC.	Terms and Definitions	
2019 Term Loan Agreement. Unsecured term loan agreement dated January 29, 2019, by and among Enable Midstream Partners, LP and Bank of America, N.A., as administrative agent, and the several lenders from time to time party thereto. 2024 Notes. \$600 million aggregate principal amount of the Partnership's 3.900% senior notes due 2024. \$700 million aggregate principal amount of the Partnership's 4.400% senior notes due 2027. 2028 Notes. \$800 million aggregate principal amount of the Partnership's 4.950% senior notes due 2028. \$550 million aggregate principal amount of the Partnership's 4.150% senior notes due 2029. 2044 Notes. \$550 million aggregate principal amount of the Partnership's 5.000% senior notes due 2044. Adjusted EBITDA. Please read "Key Performance Indicators and Metrics" under Item 7. "Management's Discussion and Analysis of Financial Condition and Results of Operations" for the definition. Adjusted interest expense. Please read "Key Performance Indicators and Metrics" under Item 7. "Management's Discussion and Analysis of Financial Condition and Results of Operations" for the definition. Atoka. Atoka Midstream LLC, in which the Partnership owns a 50% interest as of December 31, 2020, which provides gathering and processing services to customers in the Arkoma Basin in Oklahoma. ATM Program. The offer and sale, from time to time, of common units representing limited partner interests having an aggregate offering price of up to \$200 million in quantities, by sales methods and at prices determined by market conditions and other factors at the time of such sales, pursuant to that certain ATM Equity Offering Sales Agreement, entered into on May 12, 2017. Board of Directors. The board of directors of Enable GP, LLC.	2019 Notes.	\$500 million aggregate principal amount of the Partnership's 2.400% senior notes due 2019.
2027 Notes. \$700 million aggregate principal amount of the Partnership's 4.400% senior notes due 2027. 2028 Notes. \$800 million aggregate principal amount of the Partnership's 4.950% senior notes due 2028. 2029 Notes. \$550 million aggregate principal amount of the Partnership's 4.150% senior notes due 2029. 2044 Notes. \$550 million aggregate principal amount of the Partnership's 5.000% senior notes due 2044. Adjusted EBITDA. Please read "Key Performance Indicators and Metrics" under Item 7. "Management's Discussion and Analysis of Financial Condition and Results of Operations" for the definition. Adjusted interest expense. Please read "Key Performance Indicators and Metrics" under Item 7. "Management's Discussion and Analysis of Financial Condition and Results of Operations" for the definition. Atoka. Atoka Midstream LLC, in which the Partnership owns a 50% interest as of December 31, 2020, which provides gathering and processing services to customers in the Arkoma Basin in Oklahoma. The offer and sale, from time to time, of common units representing limited partner interests having an aggregate offering price of up to \$200 million in quantities, by sales methods and at prices determined by market conditions and other factors at the time of such sales, pursuant to that certain ATM Equity Offering Sales Agreement, entered into on May 12, 2017. Board of Directors. The board of directors of Enable GP, LLC.	2019 Term Loan Agreement.	Unsecured term loan agreement dated January 29, 2019, by and among Enable Midstream Partners, LP and Bank
2027 Notes. \$700 million aggregate principal amount of the Partnership's 4.400% senior notes due 2027. 2028 Notes. \$800 million aggregate principal amount of the Partnership's 4.950% senior notes due 2028. 2029 Notes. \$550 million aggregate principal amount of the Partnership's 4.150% senior notes due 2029. 2044 Notes. \$550 million aggregate principal amount of the Partnership's 5.000% senior notes due 2044. Adjusted EBITDA. Please read "Key Performance Indicators and Metrics" under Item 7. "Management's Discussion and Analysis of Financial Condition and Results of Operations" for the definition. Adjusted interest expense. Please read "Key Performance Indicators and Metrics" under Item 7. "Management's Discussion and Analysis of Financial Condition and Results of Operations" for the definition. Atoka. Atoka Midstream LLC, in which the Partnership owns a 50% interest as of December 31, 2020, which provides gathering and processing services to customers in the Arkoma Basin in Oklahoma. The offer and sale, from time to time, of common units representing limited partner interests having an aggregate offering price of up to \$200 million in quantities, by sales methods and at prices determined by market conditions and other factors at the time of such sales, pursuant to that certain ATM Equity Offering Sales Agreement, entered into on May 12, 2017. Board of Directors. The board of directors of Enable GP, LLC.	2024 Notes.	\$600 million aggregate principal amount of the Partnership's 3.900% senior notes due 2024.
 \$550 million aggregate principal amount of the Partnership's 4.150% senior notes due 2029. \$2044 Notes. \$550 million aggregate principal amount of the Partnership's 5.000% senior notes due 2044. Adjusted EBITDA. Please read "Key Performance Indicators and Metrics" under Item 7. "Management's Discussion and Analysis of Financial Condition and Results of Operations" for the definition. Adjusted interest expense. Please read "Key Performance Indicators and Metrics" under Item 7. "Management's Discussion and Analysis of Financial Condition and Results of Operations" for the definition. Atoka. Atoka Midstream LLC, in which the Partnership owns a 50% interest as of December 31, 2020, which provides gathering and processing services to customers in the Arkoma Basin in Oklahoma. ATM Program. The offer and sale, from time to time, of common units representing limited partner interests having an aggregate offering price of up to \$200 million in quantities, by sales methods and at prices determined by market conditions and other factors at the time of such sales, pursuant to that certain ATM Equity Offering Sales Agreement, entered into on May 12, 2017. Board of Directors. The board of directors of Enable GP, LLC. 	2027 Notes.	
 \$550 million aggregate principal amount of the Partnership's 4.150% senior notes due 2029. \$2044 Notes. \$550 million aggregate principal amount of the Partnership's 5.000% senior notes due 2044. Adjusted EBITDA. Please read "Key Performance Indicators and Metrics" under Item 7. "Management's Discussion and Analysis of Financial Condition and Results of Operations" for the definition. Adjusted interest expense. Please read "Key Performance Indicators and Metrics" under Item 7. "Management's Discussion and Analysis of Financial Condition and Results of Operations" for the definition. Atoka. Atoka Midstream LLC, in which the Partnership owns a 50% interest as of December 31, 2020, which provides gathering and processing services to customers in the Arkoma Basin in Oklahoma. ATM Program. The offer and sale, from time to time, of common units representing limited partner interests having an aggregate offering price of up to \$200 million in quantities, by sales methods and at prices determined by market conditions and other factors at the time of such sales, pursuant to that certain ATM Equity Offering Sales Agreement, entered into on May 12, 2017. Board of Directors. The board of directors of Enable GP, LLC. 	2028 Notes.	\$800 million aggregate principal amount of the Partnership's 4.950% senior notes due 2028.
 2044 Notes. \$550 million aggregate principal amount of the Partnership's 5.000% senior notes due 2044. Adjusted EBITDA. Please read "Key Performance Indicators and Metrics" under Item 7. "Management's Discussion and Analysis of Financial Condition and Results of Operations" for the definition. Adjusted interest expense. Please read "Key Performance Indicators and Metrics" under Item 7. "Management's Discussion and Analysis of Financial Condition and Results of Operations" for the definition. Atoka. Atoka Midstream LLC, in which the Partnership owns a 50% interest as of December 31, 2020, which provides gathering and processing services to customers in the Arkoma Basin in Oklahoma. ATM Program. The offer and sale, from time to time, of common units representing limited partner interests having an aggregate offering price of up to \$200 million in quantities, by sales methods and at prices determined by market conditions and other factors at the time of such sales, pursuant to that certain ATM Equity Offering Sales Agreement, entered into on May 12, 2017. Board of Directors. The board of directors of Enable GP, LLC. 	2029 Notes.	· · · · · · · · · · · · · · · · · · ·
Adjusted EBITDA. Please read "Key Performance Indicators and Metrics" under Item 7. "Management's Discussion and Analysis of Financial Condition and Results of Operations" for the definition. Adjusted interest expense. Please read "Key Performance Indicators and Metrics" under Item 7. "Management's Discussion and Analysis of Financial Condition and Results of Operations" for the definition. Atoka. Atoka Midstream LLC, in which the Partnership owns a 50% interest as of December 31, 2020, which provides gathering and processing services to customers in the Arkoma Basin in Oklahoma. The offer and sale, from time to time, of common units representing limited partner interests having an aggregate offering price of up to \$200 million in quantities, by sales methods and at prices determined by market conditions and other factors at the time of such sales, pursuant to that certain ATM Equity Offering Sales Agreement, entered into on May 12, 2017. Board of Directors. The board of directors of Enable GP, LLC.	2044 Notes.	
Adjusted interest expense. Please read "Key Performance Indicators and Metrics" under Item 7. "Management's Discussion and Analysis of Financial Condition and Results of Operations" for the definition. Atoka. Atoka Midstream LLC, in which the Partnership owns a 50% interest as of December 31, 2020, which provides gathering and processing services to customers in the Arkoma Basin in Oklahoma. The offer and sale, from time to time, of common units representing limited partner interests having an aggregate offering price of up to \$200 million in quantities, by sales methods and at prices determined by market conditions and other factors at the time of such sales, pursuant to that certain ATM Equity Offering Sales Agreement, entered into on May 12, 2017. Board of Directors. The board of directors of Enable GP, LLC.	Adjusted EBITDA.	Please read "Key Performance Indicators and Metrics" under Item 7. "Management's Discussion and Analysis of
gathering and processing services to customers in the Arkoma Basin in Oklahoma. ATM Program. The offer and sale, from time to time, of common units representing limited partner interests having an aggregate offering price of up to \$200 million in quantities, by sales methods and at prices determined by market conditions and other factors at the time of such sales, pursuant to that certain ATM Equity Offering Sales Agreement, entered into on May 12, 2017. Board of Directors. The board of directors of Enable GP, LLC.	Adjusted interest expense.	Please read "Key Performance Indicators and Metrics" under Item 7. "Management's Discussion and Analysis of
offering price of up to \$200 million in quantities, by sales methods and at prices determined by market conditions and other factors at the time of such sales, pursuant to that certain ATM Equity Offering Sales Agreement, entered into on May 12, 2017. Board of Directors. The board of directors of Enable GP, LLC.	Atoka.	Atoka Midstream LLC, in which the Partnership owns a 50% interest as of December 31, 2020, which provides gathering and processing services to customers in the Arkoma Basin in Oklahoma.
	ATM Program.	offering price of up to \$200 million in quantities, by sales methods and at prices determined by market conditions and other factors at the time of such sales, pursuant to that certain ATM Equity Offering Sales Agreement, entered
	Board of Directors.	The board of directors of Enable GP, LLC.
		CenterPoint Energy, Inc., a Texas corporation, and its subsidiaries.

Series A Preferred Units.

Wynnewood Refinery.

Sponsors.

A natural gas liquid with a low vapor pressure, mainly composed of propane, butane, pentane and heavier Condensate. hydrocarbon fractions. Corps. United States Army Corps of Engineers. Distribution coverage ratio. Please read "Key Performance Indicators and Metrics" under Item 7. "Management's Discussion and Analysis of Financial Condition and Results of Operations" for the definition. Dodd-Frank Wall Street Reform and Consumer Protection Act. Dodd-Frank Act. Enable GP, LLC, the general partner of Enable Midstream Partners, LP. Enable GP. Enable Midstream Services, LLC, a wholly owned subsidiary of Enable Midstream Partners, LP. Enable Midstream Services. \$250 million aggregate principal amount of EOIT's 6.25% senior notes that were repaid in March 2020. EOIT Senior Notes. Energy Transfer. Energy Transfer LP, a Delaware limited partnership. Exchange Act. Securities Exchange Act of 1934, as amended. Fractionation The separation of the heterogeneous mixture of extracted NGLs into individual components for end-use sale. The difference between the actual amounts of natural gas delivered from or received by a pipeline, as compared to Gas imbalance. the amounts scheduled to be delivered or received. General partner. Enable GP, LLC, the general partner of Enable Midstream Partners, LP. Gross margin. Please read "Key Performance Indicators and Metrics" under Item 7. "Management's Discussion and Analysis of Financial Condition and Results of Operations" for the definition. Lean gas. Natural gas that is primarily methane. A supply driven project designed to deliver gas from the Anadarko and Arkoma Basins to delivery points with access to emerging Gulf Coast markets and growing demand markets in the Southeast. MASS project. Moody's Investor Services. Moody's. OGE Energy Corp., an Oklahoma corporation, and its subsidiaries. OGE Energy. Partnership. Enable Midstream Partners, LP and its subsidiaries. Fifth Amended and Restated Agreement of Limited Partnership of Enable Midstream Partners, LP dated as of Partnership Agreement. November 14, 2017. Revolving Credit Facility. \$1.75 billion senior unsecured revolving credit facility. Rich gas. Natural gas containing higher concentrations of NGLs. Securities Act. Securities Act of 1933, as amended.

A refinery owned by CVR Energy, Inc. and connected to the ESCP system.

partner interests in the Partnership. CenterPoint Energy and OGE Energy.

10% Series A Fixed-to-Floating Non-Cumulative Redeemable Perpetual Preferred Units representing limited

FORWARD-LOOKING STATEMENTS

Some of the information in this report may contain forward-looking statements. Forward-looking statements give our current expectations, contain projections of results of operations or of financial condition, or forecasts of future events. Words such as "could," "will," "should," "may," "assume," "forecast," "position," "predict," "strategy," "expect," "intend," "plan," "estimate," "anticipate," "believe," "project," "budget," "potential," or "continue," and similar expressions are used to identify forward-looking statements. Without limiting the generality of the foregoing, forward-looking statements contained in this report include our expectations of plans, strategies, objectives, growth and anticipated financial and operational performance, including revenue projections, capital expenditures and tax position, and matters relating to our pending merger with Energy Transfer. In particular, our statements with respect to continuity plans and preparedness measures we have implemented in response to the novel coronavirus (COVID-19) pandemic and its expected impact on our business, operations, earnings and results are forward-looking statements. Forward-looking statements can be affected by assumptions used or by known or unknown risks or uncertainties. Consequently, no forward-looking statements can be guaranteed.

A forward-looking statement may include a statement of the assumptions or bases underlying the forward-looking statement. We believe that we have chosen these assumptions or bases in good faith and that they are reasonable. However, when considering these forward-looking statements, you should keep in mind the risk factors and other cautionary statements in this report. Those risk factors and other factors noted throughout this report could cause our actual results to differ materially from those disclosed in any forward-looking statement. You are cautioned not to place undue reliance on any forward-looking statements. You should also understand that it is not possible to predict or identify all such factors and should not consider the following list to be a complete statement of all potential risks and uncertainties. Factors that could cause our actual results to differ materially from the results contemplated by such forward-looking statements include:

- our pending merger with Energy Transfer and the expected timing of the consummation of the merger;
- changes in general economic conditions, including world health events and the material and adverse consequences of the COVID-19 pandemic and its unfolding impact on the global and national economy;
- · competitive conditions in our industry;
- actions taken by our customers and competitors;
- the supply and demand for natural gas, NGLs, crude oil and midstream services;
- the actions of OPEC and other significant producers and governments;
- · our ability to successfully implement our business plan;
- our ability to complete internal growth projects on time and on budget;
- the price and availability of debt and equity financing;
- strategic decisions by CenterPoint Energy and OGE Energy regarding their ownership of us and Enable GP;
- operating hazards and other risks incidental to transporting, storing, gathering and processing natural gas, NGLs, crude oil and midstream products;
- · natural disasters, weather-related delays, casualty losses and other matters beyond our control;
- · interest rates;
- the timing and extent of changes in labor and material prices;
- labor relations:
- · large customer defaults;
- changes in the availability and cost of capital;
- changes in tax status;
- the effects of existing and future laws and governmental regulations;
- changes in insurance markets impacting costs and the level and types of coverage available;
- the timing and extent of changes in commodity prices;
- the suspension, reduction or termination of our customers' obligations under our commercial agreements;
- · disruptions due to equipment interruption or failure at our facilities, or third-party facilities on which our business is dependent;
- the effects of current or future litigation, including the recent U.S. Supreme Court ruling involving the Muscogee (Creek) Nation reservation in Eastern Oklahoma; and
- other factors set forth in this report and our other filings with the SEC.

Forward-looking statements speak only as of the date on which they are made. We expressly disclaim any obligation to update or revise any forward-looking statement, whether as a result of new information, future events or otherwise, except as required by law.

SUMMARY OF RISK FACTORS

An investment in our common units involves a significant degree of risk. Below is a summary of certain risk factors that you should consider in evaluating us and our common units. However, this list is not exhaustive. Before you invest in our common units, you should carefully consider the risk factors discussed or referenced below and under Item 1A. "Risk Factors" in this Annual Report on Form 10-K. If any of the risks discussed below and under Item 1A. "Risk Factors" were actually to occur, our business, financial position or results of operations could be materially adversely affected, which may adversely impact our cash available for distribution or the trading price of our common units.

Risks Related to Our Business

- Natural gas, NGL and crude oil prices are volatile, and changes in these prices could adversely affect our financial position, results of operations
 and our ability to make cash distributions to unitholders.
- A pandemic, epidemic or outbreak of an infectious disease, such as the COVID-19 pandemic, may materially adversely affect our business.
- Our businesses are dependent, in part, on the drilling and production decisions of others.
- If third-party pipelines and other facilities interconnected to our gathering, processing or transportation facilities become partially or fully
 unavailable to us for any reason, our financial position, results of operations and ability to make cash distributions to unitholders could be
 adversely affected.
- · An impairment of long-lived assets, including intangible assets or equity method investments could reduce our earnings.
- Because the exchange ratio is fixed and because the market price of Energy Transfer's common units may fluctuate, our unitholders cannot be certain of the precise value of any merger consideration they may receive in the Energy Transfer merger.
- Our pending merger with Energy Transfer may not be completed and any failure to complete the merger could negatively impact the price of our common units, as well as our future businesses and financial results.
- The merger agreement limits our ability to pursue alternatives to the merger.
- We will be subject to business uncertainties while the merger with Energy Transfer is pending.
- The common units representing limited partner interests in Energy Transfer to be received by our common unitholders upon completion of the merger will have different rights than our common units.
- Completion of our pending merger with Energy Transfer may trigger change in control or other provisions in certain agreements to which we are a party.
- We will incur significant transaction and merger-related costs in connection with our pending merger with Energy Transfer, which may be in excess of those anticipated by us.
- We may be a target of securities class action and derivative lawsuits related to our pending merger with Energy Transfer, which could result in substantial costs and may delay or prevent the merger from being completed.
- We depend on a small number of customers for a significant portion of our gathering and processing revenues and our transportation and storage revenues
- We are exposed to credit risks of our customers, and any material nonpayment or nonperformance by our customers could adversely affect our financial position, results of operations and ability to make cash distributions to unitholders.
- Our and our operating subsidiaries' debt levels may limit our and their flexibility in obtaining additional financing and in pursuing other business opportunities.
- Our credit facilities contain operating and financial restrictions, including covenants and restrictions that may be affected by events beyond our control, which could adversely affect our financial condition, results of operations and ability to make cash distributions to our unitholders.

- An increase in interest rates could adversely impact the price of our common units, our ability to issue equity or incur debt for acquisitions or
 other purposes and our ability to make cash distributions at our intended levels.
- We may not be able to recover the costs of our substantial planned investment in capital improvements and additions, and the actual cost of such improvements and additions may be significantly higher than we anticipate.
- · Our ability to grow is dependent in part on our ability to access external financing sources on acceptable terms.
- We may be unable to obtain or renew permits necessary for our operations, which could inhibit our ability to do business.
- Our operations may be impacted by certain indigenous rights protections.
- Increased regulation of hydraulic fracturing and wastewater injection wells could result in reductions or delays in natural gas and crude oil
 production by our customers, which could adversely affect our financial position, results of operations and ability to make cash distributions to
 unitholders.

Risks Related to Our Partnership Structure

- We may not have sufficient cash from operations following the establishment of cash reserves and payment of fees and expenses, including cost reimbursements to our general partner and its affiliates, to enable us to maintain or increase the distributions to holders of our common units.
- The amount of cash we have available for distribution to our limited partners depends primarily on our cash flow rather than on our profitability, which may prevent us from making distributions, even during periods in which we record net income.
- Our Partnership Agreement requires that we distribute all of our available cash, which could limit our ability to grow and make acquisitions.
- Affiliates of our general partner, including CenterPoint Energy and OGE Energy, may compete with us, and neither our general partner nor its
 affiliates have any obligation to present business opportunities to us.
- Our general partner and its affiliates, including CenterPoint Energy and OGE Energy, have conflicts of interest with us and limited duties to us and our unitholders, and they may favor their own interests to the detriment of us and our other common unitholders.
- Our Partnership Agreement replaces our general partner's fiduciary duties to holders of our common units with contractual standards governing its duties.
- Our Partnership Agreement restricts the remedies available to holders of our common units for actions taken by our general partner that might otherwise constitute breaches of fiduciary duty.
- Holders of our common units have limited voting rights and are not entitled to elect our general partner or its directors.
- Our general partner's interest in us and control of our general partner may be transferred to a third party without unitholder consent.
- · We may issue additional units without unitholder approval, which would dilute existing unitholder ownership interests.

Tax Risks to Common Unitholders

- Our tax treatment depends on our status as a partnership for federal income tax purposes. If the IRS were to treat us as a corporation for federal
 income tax purposes, which would subject us to entity-level taxation, then our distributable cash flow to our unitholders would be substantially
 reduced.
- Even if unitholders do not receive any cash distributions from us, unitholders will be required to pay taxes on their share of our taxable income. A unitholder's share of our taxable income may be increased as a result of the IRS successfully contesting any of the federal income tax positions we take.
- Tax-exempt entities and non-U.S. persons face unique tax issues from owning our common units that may result in adverse tax consequences to them.

PART I

Item 1. Business

Development of Our Business

Overview

Enable Midstream Partners, LP owns, operates and develops midstream energy infrastructure assets strategically located to serve our customers. We are traded on the NYSE under the symbol "ENBL." Our general partner is owned by CenterPoint Energy and OGE Energy. In this report, the terms "Partnership" and "Registrant" as well as the terms "our," "we," "us" and "its," are sometimes used as abbreviated references to Enable Midstream Partners, LP together with its consolidated subsidiaries.

Our assets and operations are organized into two reportable segments: (i) gathering and processing and (ii) transportation and storage. Our gathering and processing segment primarily provides natural gas gathering and processing services to our producer customers and crude oil, condensate and produced water gathering services to our producer and refiner customers. Our transportation and storage segment provides interstate and intrastate natural gas pipeline transportation and storage services primarily to our producer, power plant, LDC and industrial end-user customers.

Our natural gas gathering and processing assets are primarily located in Oklahoma, Texas, Arkansas and Louisiana and serve natural gas production in the Anadarko, Arkoma and Ark-La-Tex Basins. Our crude oil gathering assets are located in Oklahoma and North Dakota and serve crude oil production in the Anadarko and Williston Basins. Our natural gas transportation and storage assets consist primarily of an interstate pipeline system extending from western Oklahoma and the Texas Panhandle to Louisiana, an interstate pipeline system extending from Louisiana to Illinois, an intrastate pipeline system in Oklahoma and our investment in SESH, a pipeline extending from Louisiana to Alabama.

As of December 31, 2020, our portfolio of midstream energy infrastructure assets primarily included:

- approximately 14,000 miles of natural gas, crude oil, condensate and produced water gathering pipelines;
- 15 major processing plants with 2.6 Bcf/d of processing capacity;
- approximately 7,800 miles of interstate pipelines (including SESH);
- approximately 2,200 miles of intrastate pipelines; and
- seven natural gas storage facilities with 84.5 Bcf of storage capacity.

Our Business Strategies

Our primary business objective is to increase the cash available for distribution to our unitholders over time and maintain our financial flexibility. We strive to meet this objective through the following strategies:

- Capitalize on Organic Growth and Asset Optimization Opportunities Associated with Our Strategically Located Assets: We own and operate assets servicing four major producing basins and key natural gas and crude oil demand centers in the United States. We strive to grow our business by utilizing a disciplined approach emphasizing capital efficiency when operating our existing assets and developing new midstream energy infrastructure projects to support new and existing customers in these areas. We work to optimize our assets and operations by exploiting emerging opportunities and applying strict cost discipline while maintaining our commitment to safety and reliability.
- Maintain Strong Customer Relationships to Attract New Volumes and Expand Beyond Our Existing Asset Footprint and Business Lines:
 Management believes that we have built a strong and loyal customer base through exemplary customer service and reliable project execution.
 We have invested in organic growth projects in support of our existing and new customers. We work to build and maintain relationships with key customers both on the supply and demand sides of the natural gas and crude oil value chain, in an effort to attract new volumes and to expand our asset footprint and business lines.
- Continue to Minimize Direct Commodity Price Exposure Through Fee-Based Contracts: We continually seek ways to minimize our exposure to commodity price risk. Management believes that focusing on fee-based revenues

- reduces our direct commodity price exposure. We intend to maintain our focus on increasing the percentage of long-term, fee-based contracts with our customers.
- Grow Through Accretive Acquisitions: We continually evaluate potential acquisitions of complementary assets with the potential for attractive returns in new and existing operating areas and midstream business lines. We will continue to analyze acquisition opportunities using disciplined financial and operating practices, including evaluating and managing risks to cash available for distribution.

Our Sponsors

CenterPoint Energy and OGE Energy each own a significant interest in us. As of December 31, 2020, CenterPoint Energy owned 53.7% of our common units outstanding and 100% of our Series A Preferred Units, and OGE Energy owned 25.5% of our common units outstanding. In addition, our sponsors own Enable GP, our general partner. CenterPoint Energy owns a 50% management interest and a 40% economic interest in our general partner, and OGE Energy owns a 50% management interest and a 60% economic interest in our general partner. Enable GP owns the non-economic general partner interest in us and all of our incentive distribution rights.

CenterPoint Energy (NYSE: CNP) is a public utility holding company whose operating subsidiaries own and operate electric transmission, distribution and power generation facilities, own and operate natural gas distribution facilities, and supply natural gas to commercial, industrial and utility customers. OGE Energy (NYSE: OGE) is an energy services provider offering physical delivery and related services for electricity.

Our sponsors are customers of our transportation and storage business. For the year ended December 31, 2020, approximately 3% of our gross margin was derived from transportation and storage contracts with an electric utility owned by OGE Energy. For the year ended December 31, 2020, approximately 6% of our gross margin was derived from transportation and storage contracts servicing LDCs owned by CenterPoint Energy.

In addition, our sponsors have entered into a number of agreements affecting us. For a more detailed description of our relationship and agreements with CenterPoint Energy and OGE Energy, please read Item 13. "Certain Relationships and Related Transactions, and Director Independence." Although management believes our relationships with CenterPoint Energy and OGE Energy are positive attributes, there can be no assurance that we will benefit from these relationships or that these relationships will continue.

On December 4, 2020, CenterPoint Energy disclosed it is in the process of evaluating its investment in the Partnership. CenterPoint Energy said that during this process it intends to consider various plans, proposals and other strategic alternatives with respect to the its investment in the Partnership and Enable GP, which may result in the disposition of a portion or all of its interests in the Partnership and the GP or other transactions involving the Partnership.

Available Information

Our website address is www.enablemidstream.com. Documents and information on our website are not incorporated by reference in this report. Our annual reports on Form 10-K, quarterly reports on Form 10-Q, current reports on Form 8-K and amendments to those reports filed with or furnished to the SEC are available, free of charge, on our website as soon as reasonably practicable after we electronically file or furnish such materials.

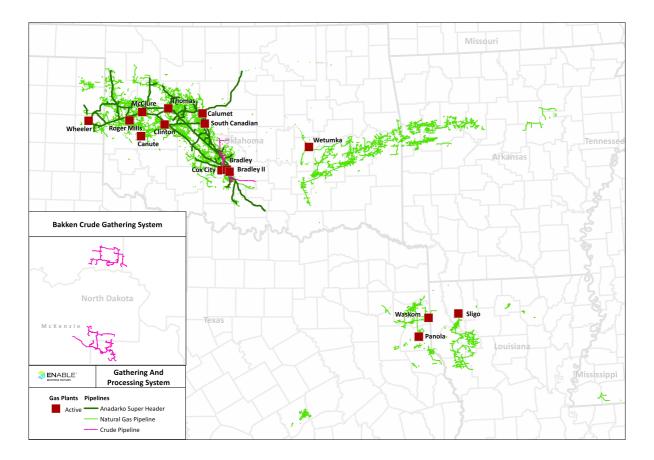
Description of Our Business

Our assets and operations are organized into two reportable segments: (i) gathering and processing and (ii) transportation and storage. We report natural gas gathered, processed and transported by energy content stated in millions or trillions of British thermal units (MMBtu or TBtu). We report natural gas processing, transportation, and storage capacity by volume stated in millions or billions of cubic feet (MMcf or Bcf), and we also report processing inlet volumes in millions of cubic feet. An MMcf of pipeline quality natural gas generally has an energy content of 1,000 MMBtu. We report crude oil, condensate and produced water capacities, crude oil, condensate, and produced water gathered, NGLs production capacity, and NGLs produced and sold, by volume stated in barrels or thousands of barrels (Bbl or MBbl).

Gathering and Processing

We own and operate substantial natural gas gathering and processing and crude oil, condensate and produced water gathering assets primarily in five states. Our gathering and processing operations consist primarily of natural gas gathering and

processing assets serving the Anadarko, Arkoma and Ark-La-Tex Basins, crude oil and condensate gathering assets serving the Anadarko Basin, and crude oil and produced water gathering assets serving the Williston Basin. We provide a variety of services to the active producers in our operating areas, including gathering, compressing, treating, and processing natural gas, fractionating NGLs, and gathering crude oil, condensate and produced water. We serve shale and other unconventional plays in the basins in which we operate.



Natural Gas

- Anadarko Basin (Oklahoma, Texas Panhandle). We have natural gas gathering and processing operations in those portions of the Anadarko Basin located in Oklahoma and the Texas Panhandle where, as of December 31, 2020, we served approximately 220 producers. Our operations include gathering and processing natural gas produced from the SCOOP, STACK, Granite Wash, Cleveland, Marmaton, Tonkawa, Cana Woodford and Mississippi Lime plays. The current focus of our Anadarko Basin gathering and processing operations is primarily on rich gas production.
- Arkoma Basin (Oklahoma, Arkansas). In the Arkoma Basin, our operations primarily serve the Woodford Shale play located in Oklahoma and the Fayetteville Shale play located in Arkansas. Our Arkoma Basin gathering and processing operations serve both rich and lean gas production. As of December 31, 2020, we served approximately 80 producers in the Arkoma Basin.
- Ark-La-Tex Basin (Arkansas, Louisiana and Texas). We have gathering and processing operations in the Ark-La-Tex Basin located in Arkansas, Louisiana and Texas. Our Ark-La-Tex gathering and processing operations primarily serve the Haynesville, Cotton Valley and the lower Bossier plays. As of December 31, 2020, we served approximately 90 producers in the Ark-La-Tex Basin where our gathering and processing operations provide service for both rich and lean gas production.

Crude Oil, Condensate and Produced Water

- Anadarko Basin (Oklahoma). Our operations in the Anadarko Basin are located in Oklahoma and include the gathering of crude oil and condensate from producers in the SCOOP and STACK plays (including the area where the SCOOP and STACK come together known as the Merge play). As of December 31, 2020, our customers included six producers and one refinery.
- Williston Basin (North Dakota). Our Williston Basin operations are located in North Dakota, and are focused on gathering of crude oil and produced water primarily for XTO Energy Inc. (XTO), an affiliate of ExxonMobil Corporation, with pipeline gathering systems in Dunn, McKenzie, Williams and Mountrail Counties of North Dakota.

Natural Gas Gathering and Processing Assets. The following table sets forth certain information regarding our natural gas gathering and processing assets as of or for the year ended December 31, 2020:

<u>Asset/Basin</u>	Approximate Length (miles)	Approximate Compression (Horsepower)	Average Gathered Volume (TBtu/d)	Number of Processing Plants	Processing Capacity (MMcf/d)	NGLs Produced (MBbl/d) ⁽¹⁾
Anadarko Basin (2)	8,700	830,600	2.07	11	1,845	110.91
Arkoma Basin	3,000	133,200	0.42	1	60	3.88
Ark-La-Tex Basin (3)	1,800	162,400	1.77	3	645	8.87
Total	13,500	1,126,200	4.26	15	2,550	123.66

- (1) Excludes condensate.
- (2) Anadarko Basin processing capacity does not include firm contracted capacity of 400 MMcf/d at Energy Transfer's Godley plant.
- (3) Ark-La-Tex Basin assets also include 14,500 Bbl/d of fractionation capacity and 6,300 Bbl/d of ethane pipeline capacity, which are not listed in the table.

Our natural gas gathering systems consist of networks of pipelines that collect natural gas from points at or near our customers' wells for delivery to plants for processing or pipelines for transportation. Natural gas is moved from the receipt points to the delivery points on our gathering systems by the use of compression.

The following table sets forth information with respect to our natural gas processing plants as of or for the year ended December 31, 2020:

	Processing Plant Assets (1)	Year Installed	Type of Plant	Average Daily Inlet Volumes (MMcf/d)	Inlet Capacity (MMcf/d)	NGL Production Capacity, (Bbl/d)
Anadarko					_	
Bradley II		2016	Cryogenic	182	200	28,000
Bradley		2015	Cryogenic	183	200	28,000
McClure		2013	Cryogenic	182	200	22,000
Wheeler		2012	Cryogenic	138	200	22,000
South Canadian		2011	Cryogenic	197	200	26,000
Clinton		2009	Cryogenic	70	120	14,000
Roger Mills		2008	Refrigeration	2	100	_
Canute		1996	Cryogenic	26	60	4,300
Cox City		1994	Cryogenic	124	180	14,500
Thomas		1981	Cryogenic	1	135	9,900
Calumet		1969	Lean Oil	96	250	8,000
Arkoma						
Wetumka		1983	Cryogenic	31	60	5,000
Ark-La-Tex						
Panola		2007	Cryogenic	2	100	8,000
Sligo (3)		2004	Refrigeration	20	225	1,400
Waskom		1995 (4)	Cryogenic	195	320	14,500
Total				1,449	2,550	205,600

⁽¹⁾ In addition to the processing plants listed above, the Partnership is a party to a 10-year gathering and processing agreement, which became effective on July 1, 2018, and provides for 400 MMcf/d of deliveries to Energy Transfer, LP's Godley Plant in Johnson County, Texas.

The natural gas processing assets in the Anadarko Basin include 11 processing plants, 10 of which are interconnected through our super-header system. The super-header system is configured to facilitate the flow of natural gas across our operating areas in western Oklahoma and the Texas Panhandle to the Bradley II, Bradley, McClure, Wheeler, South Canadian, Clinton, Canute, Cox City, Thomas and Calumet processing plants. The super-header system allows us to optimize the utilization of the connected processing plants and additional third-party contracted capacity at Energy Transfer, LP's Godley plant. Similarly, the natural gas processing assets in the Ark-La-Tex Basin include three processing plants, of which Waskom and Panola are interconnected to optimize the utilization of these processing plants. Optimization of our interconnected processing plants may result in certain plants being temporarily idled.

Natural gas that is gathered, and when applicable, processed, is typically redelivered to our customers at interconnections with transportation pipelines. Our gathering lines interconnect with both our interstate and intrastate pipelines, as well as other interstate and intrastate pipelines, including the Acadian, ANR, ETC Tiger, Fayetteville Express Pipeline, Gulf South, Natural Gas Pipeline Company of America, Northern Natural, Panhandle Eastern, Ozark Gas Transmission, Regency, Southern Natural Gas, Tennessee Gas, Texas Eastern, Texas Gas, Oklahoma Gas Transmission and Energy Transfer Katy pipelines. These connections provide producers with access to a variety of natural gas markets.

Natural gas is comprised primarily of methane, but at the wellhead natural gas may contain varying amounts of NGLs which may be separated at our processing plants from the wellhead natural gas. We typically purchase the NGLs produced at our processing plants, and most of the NGLs are delivered into third-party pipelines and transported to Conway, Kansas, or Mont Belvieu, Texas, where the NGLs are exchanged for fractionated NGLs that are sold under contract or on the spot market. At our Cox City, Calumet and Wetumka plants, we operate depropanizers that allow us to extract propane from the NGL stream

⁽²⁾ Excludes condensate

⁽³⁾ Average daily inlet volumes and inlet capacity includes 20 MMcf/d and 25 MMcf/d, respectively, related to a separate cryogenic unit.

⁽⁴⁾ A processing plant has been in operation on the Waskom plant site since 1940. The Waskom plant was upgraded to cryogenic in 1995.

and sell propane to local markets. Additionally, we operate a fractionator at our Waskom plant and sell ethane, propane, butane and natural gasoline to local markets.

Crude Oil, Condensate and Produced Water Gathering Assets. The following table sets forth certain information regarding our crude oil gathering assets as of or for the year ended December 31, 2020:

<u>Asset/Basin</u>	Approximate Length (miles)	Design Capacity (MBbls/d)	Average Throughput Volume (MBbls/d)
Anadarko Basin crude oil and condensate	190	275	95.44
Williston Basin crude oil	180	58	29.40
Williston Basin produced water	160	19	19.16
Total	530	352	144.00

Our Anadarko Basin crude oil and condensate gathering assets were designed and built to serve the crude oil and condensate production in the SCOOP and STACK plays (including the area where the SCOOP and STACK come together known as the Merge play). A portion of our operations are conducted through ESCP, a joint venture with a subsidiary of CVR Energy, Inc., which is operated by us and in which we own a 60% membership interest. On our system, crude oil and condensate is either received on gathering lines near our customers' wells or via truck unloading terminals. We do not take title to crude oil or condensate gathered on our system. Crude oil and condensate gathered on our Anadarko Basin gathering system can be redelivered to our customers through interconnections to the Basin Pipeline, the Red River Pipeline and the Wynnewood Refinery. For the year ended December 31, 2020, 56% of crude oil and condensate gathered on the system was delivered to the Wynnewood Refinery.

Our Williston Basin crude oil and produced water gathering assets were designed and built to primarily serve the crude oil production of XTO. On our systems, crude oil is received on crude oil gathering pipelines near our customers' wells for delivery to third-party transportation pipelines, and produced water is received by produced water gathering pipelines for delivery to third-party disposal wells. We do not take title to crude oil or produced water gathered on those systems, and we do not own or operate produced water disposal wells. Crude oil gathered on our Williston Basin gathering systems in Dunn and McKenzie Counties can be delivered to our interconnections, which can be further delivered to the BakkenLink Pipeline and the Dakota Access Pipeline. Crude oil gathered on our Williston Basin gathering systems in Williams and Mountrail Counties can be delivered to our interconnection, which can be further delivered to the Enbridge North Dakota Pipeline and the Dakota Access Pipeline.

Natural Gas Gathering and Processing Customers. For the year ended December 31, 2020, our top natural gas gathering and processing customers by gathered volumes were Continental Resources, Inc. (Continental), Vine Oil & Gas LP (Vine), GeoSouthern Energy Corporation (GeoSouthern), XTO, Marathon Oil Corporation (Marathon Oil), Tapstone Energy LLC, Ovintiv Inc. (Ovintiv), Unbridled Resources, LLC, Red Wolf Operating, LLC and Rockcliff Energy LLC. For the year ended December 31, 2020, our top ten natural gas producer customers accounted for approximately 70% of our natural gas gathered volumes.

Crude Oil, Condensate and Produced Water Gathering Customers. Our Anadarko Basin crude oil gathering system gathers crude oil and condensate from producers, which are primarily delivered to CVR Energy, Inc. Our Anadarko Basin crude oil and condensate gathering systems are intrastate pipeline systems, and the rates and terms of service are regulated by the OCC. Our Williston Basin crude oil and produced water gathering systems primarily serve XTO. Crude oil on the Williston Basin systems is delivered for transportation on third-party interstate pipeline systems, and produced water is delivered to third party injection wells. Our Williston Basin crude oil gathering systems, but not our produced water gathering systems, are considered interstate pipeline systems, and the rates and terms of service are regulated by FERC under the Interstate Commerce Act.

Contracts. Our contracts typically provide for crude oil, condensate and produced water gathering services that are fee-based, for natural gas gathering services that are fee-based and for natural gas processing arrangements that are fee-based, or percent-of-liquids, percent-of-proceeds or keep-whole based.

• Under a typical fee-based processing arrangement, we process the raw natural gas to extract the NGLs, purchase the NGLs from the producer less a fee, return the processed natural gas to the producer and sell the NGLs for our own account.

- Under a typical percent-of-liquids processing arrangement, we process the raw natural gas to extract the NGLs, purchase the NGLs, less the value
 of the percentage of NGLs retained on our own account, from the producer, return the processed natural gas to the producer and sell the NGLs for
 our own account.
- Under a typical percent-of-proceeds processing arrangement, we process the raw natural gas to extract the NGLs, purchase the NGLs, less the value of the percentage of natural gas and NGLs retained on our own account, return the remaining percentage of processed natural gas to the producer and sell the purchased natural gas and NGLs for our own account.
- Under a typical keep-whole arrangement, we process raw natural gas to extract the NGLs, return a quantity of the processed natural gas to the producer that is equivalent to the raw natural gas on a Btu basis and retain and sell the NGLs for our own account.

For the year ended December 31, 2020, 83% of our gathering and processing gross margin was fee-based, and the remaining 17% of our gathering and processing gross margin was primarily from sales of commodities, including natural gas, natural gas liquids and condensate received under percent-of-proceeds, percent-of-liquids and keep-whole arrangements. For the year ended December 31, 2020, 61%, 33% and 6% of our natural gas processing inlet volumes were processed under arrangements that were fee-based, percent-of-proceeds or percent-of-liquids, and keep-whole, respectively.

Certain of our natural gas gathering contracts across our operating areas contain minimum volume commitments from our customers. Additionally, a portion of the crude oil gathered by our crude oil gathering system in the Williston Basin is under a contract with a minimum volume commitment. Under a minimum volume commitment, a customer agrees to either deliver a minimum volume of natural gas or crude oil to our system for service or pay the service fees for the minimum volume of natural gas or crude oil regardless of whether or not the minimum volume of natural gas or crude oil is delivered. We call any payment for the difference between the volume gathered and the minimum volume committed a shortfall payment. As of December 31, 2020, the percentage of our gathering and processing gross margin attributable to natural gas and crude oil gathering contracts with minimum volume commitments, and the volume commitment-weighted average remaining terms of those contracts, were as follows:

	Anadarko Basin	Arkoma Basin	Ark-La-Tex Basin	Williston Basin (2)	Total
Percentage of gathering and processing gross margin attributable to gathering contracts with minimum volume commitments	5 %	5 %	2 %	1 %	13 %
Percentage attributable to shortfall payments (1)	11 %	72 %	12 %	<u> </u>	33 %
Natural gas volume commitment-weighted average remaining contract term (in years) (3)	7.5	3.7	1.8	_	5.1
Crude oil and condensate volume commitment-weighted average remaining contract term (in years) (3)	_	_	_	8.2	8.2

- (1) Represents the percentage of gathering and processing gross margin from gathering contracts with minimum volume commitments that were attributable to shortfall payments.
- (2) Under the Williston Basin contracts, if the customer ships in excess of the minimum volume, this volume commitment could end before the expiration of the contract term.
- (3) Weighted-average is based upon volumes for the year ended December 31, 2020.

For our gathering and processing contracts that do not have minimum volume commitments, we strive to obtain acreage dedications. Under an acreage dedication, a customer agrees to deliver all of the natural gas, crude oil or condensate produced from a given area to our system for gathering, and, if applicable, processing. As of December 31, 2020, the gross acres dedicated under gathering agreements and the volume-weighted average remaining term for all gathering and processing contracts were as follows:

	Anadarko Basin	Arkoma Basin	Ark-La-1ex Basin	Williston Basin	Total
Gross acreage dedication (in millions)	4.9	1.6	0.8	0.3	7.6
Natural gas volume-weighted average remaining contract term (in years)	6.1	1.9	3.6	_	4.7
Crude oil and condensate volume-weighted average remaining contract term (in years)	11.3	_	_	8.3	10.3

Construction. Our gathering and processing business involves the construction of gathering and processing assets as needed to serve our existing and new customers. For example, during the year ended December 31, 2020, we invested \$59 million of expansion capital in the construction of gathering and processing assets, which primarily included well connections to our gathering system. The Partnership has taken steps to preserve the previously announced Wildhorse Plant, a cryogenic processing plant in Garvin County, Oklahoma for which construction was halted, so that construction can be resumed when the need for additional processing capacity on our super-header system arises.

Trends in Market Demand and Competition. Competition for our gathering and processing systems is primarily a function of rates, terms of service, flexibility and reliability. For natural gas gathering and processing, rates include fees for services, retained fuel and prices paid for NGLs. Our gathering and processing systems compete with other midstream service providers, including those affiliated with producers. Our crude oil, condensate and produced water gathering systems also compete against trucking and railroad transportation companies. In the process of selling NGLs, we compete against other natural gas processors extracting and selling NGLs. For more information related to trends and uncertainties, please read Item 7. "Management's Discussion and Analysis of Financial Condition and Results of Operations—Results of Operations—Trends and Uncertainties Affecting Results of Operations."

Seasonality. While the results of our gathering and processing segment are not materially affected by seasonality, from time to time our operations and construction of assets can be impacted by inclement weather.

Transportation and Storage

We own and operate interstate and intrastate natural gas transportation and storage systems primarily across nine states. Our transportation and storage systems consist primarily of our interstate systems, EGT and MRT, our intrastate system, EOIT, and our investment in SESH. Our transportation and storage assets transport natural gas from areas of production and interconnected pipelines to power plants, LDCs and industrial end users as well as interconnected pipelines for delivery to additional markets. Our transportation and storage assets also provide facilities where natural gas can be stored by customers.

The following table sets forth certain information regarding our transportation and storage assets as of or for the year ended December 31, 2020:

Transportation and Storage										
<u>Asset</u>	Length (miles)	Compression (Horsepower)	Average Throughput (TBtu/d)	Transportation Capacity (Bcf/d) ⁽¹⁾	Transportation Firm Contracted Capacity (Bcf/d) ⁽²⁾	Storage Capacity (Bcf)	Storage Firm Contracted Capacity (Bcf/d)			
EGT	5,900	397,000	3.02	6.2	4.60	29.0	22.92			
MRT	1,600	121,700	0.64	1.7	1.45	31.5	26.03			
EOIT	2,200	213,600	1.79 (3)	(3)	_	24.0	10.21			
Subtotal	9,700	732,300	5.45	7.9	6.05	84.5	59.16			
SESH	290	107,000	(5)	(4)	(5)	(5)	(5)			
Total	9,990	839,300	5.45	7.9	6.05	84.5	59.16			

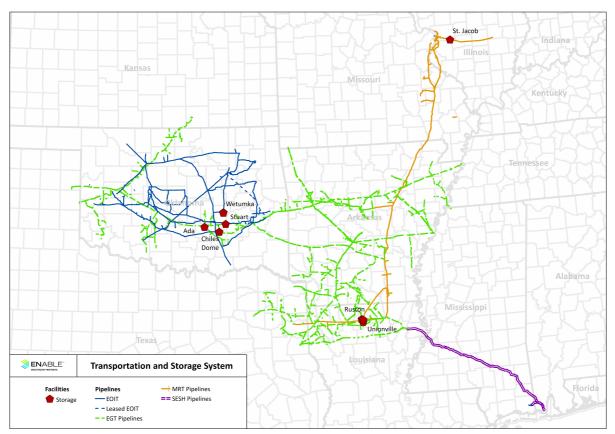
- (1) Actual volumes transported per day may be less than total firm contracted capacity based on demand.
- (2) Transportation Firm Contracted Capacity includes contracts with affiliates and our subsidiaries.
- (3) Our EOIT pipeline system is a web-like configuration with multidirectional flow capabilities between numerous receipt and delivery points, which limits our ability to determine an overall system capacity. During the year ended December 31, 2020, the peak daily throughput was 2.4 TBtu/d or, on a volumetric basis, 2.4 Bcf/d.
- (4) SESH has 1.09 Bcf/d of transportation capacity from Perryville, Louisiana to its endpoint in Mobile County, Alabama.
- (5) We own a 50% interest in SESH and as such, do not include certain information regarding its transportation and storage assets in the table set forth above.

Our transportation and storage assets were designed and built to primarily serve large natural gas and electric utilities in our areas of operation. In addition, our transportation and storage assets serve natural gas producers, industrial end users and natural gas marketers. For the year ended December 31, 2020, our top transportation and storage customers by revenue were affiliates of CenterPoint Energy, Spire Inc. (Spire), Continental, OGE Energy, American Electric Power Co. (AEP), Ovintiv, Midcontinent Express Pipeline LLC, BP PLC, Entergy Corporation, and Associated Electric Cooperative.

From time to time, our transportation and storage business involves the construction of natural gas pipelines as needed to serve our existing and new customers. For example, during the year ended December 31, 2020, we invested \$49 million of

expansion capital in the construction of transportation pipeline and facilities, including the acquisition of right-of-way, environmental permitting, regulatory filings and engineering related to the Gulf Run Pipeline project, and construction of the MASS project, which began during 2020. In September 2018, we executed a precedent agreement for the development of the Gulf Run Pipeline, an interstate natural gas transportation project. The Gulf Run Pipeline project is designed to connect U.S. natural gas supplies to the LNG export market on the Gulf Coast. On January 30, 2019, a final investment decision was made by Golden Pass LNG, the cornerstone shipper for the LNG facility to be served by the Gulf Run Pipeline project. Subject to approval of the project by FERC, the Partnership will be required to construct a large-diameter pipeline from northern Louisiana to Gulf Coast markets. In addition, the Partnership requested approval to transfer existing EGT transportation infrastructure to the Gulf Run Pipeline. On February 28, 2020, the Partnership filed applications with FERC to obtain authorization to construct and operate the pipeline. FERC issued the environmental assessment on October 29, 2020. Under the precedent agreement, the Partnership estimates the cost to complete the Gulf Run Pipeline project just to serve Golden Pass LNG would be as much as \$500 million and the project is backed by a 20-year firm transportation service agreement for 1.1 Bcf/d. The project scope filed for in the application is expected to provide for approximately 1.7 Bcf/d of capacity, which would both accommodate Golden Pass LNG's 1.1 Bcf/d commitment and allow for additional capacity subscriptions that may develop from ongoing discussions, at an estimated cost of approximately \$640 million, which excludes amounts related to allowance for funds used during construction. Ultimately, the project will be sized to meet contracted customer capacity commitments. The project is expected to be placed into service in late 2022.

Our transportation assets include approximately 9,990 miles of transportation pipelines in Texas, Oklahoma, Arkansas, Louisiana, Kansas, Mississippi, Alabama, Missouri and Illinois (including SESH), providing access to natural gas supplies from the Anadarko, Arkoma and Ark-La-Tex Basins to natural gas consuming markets in the Southeastern, Northeastern and Midwestern United States. Our storage assets, as of December 31, 2020, provide a combined capacity of 84.5 Bcf with 1.9 Bcf/d of aggregate maximum withdrawal capacity from our seven storage facilities in Oklahoma, Louisiana and Illinois. On September 23, 2019, the Partnership entered into an agreement to sell its undivided 1/12th interest in the Bistineau Storage Facility in Louisiana. On January 27, 2020, FERC approved the sale. The Partnership closed the sale on April 1, 2020. See Note 17 "Commitments and Contingencies" in the Notes to the Consolidated Financial Statements in Part II, Item 8. "Financial Statements and Supplementary Data" for further discussion.



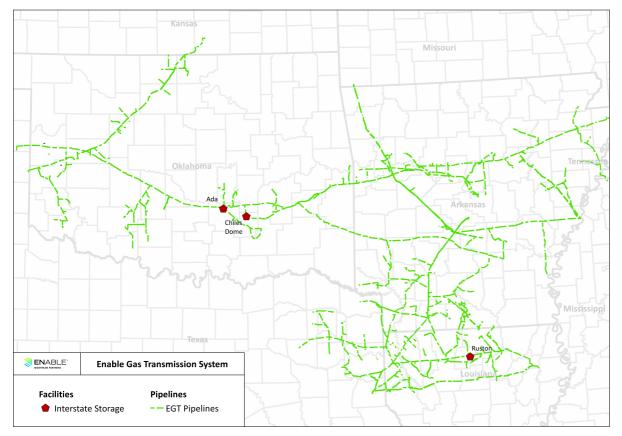
Our transportation and storage assets are comprised of three categories: (1) interstate transportation and storage, (2) intrastate transportation and storage and (3) our investment in SESH.

Interstate Transportation and Storage

Our interstate transportation and storage business consists of EGT and MRT. As interstate pipelines, EGT and MRT are subject to regulation as natural gas companies by FERC under the NGA.

EGT

EGT provides natural gas transportation and storage services primarily to customers in Oklahoma, Texas, Arkansas, Louisiana, Missouri and Kansas. In addition to 5,900 miles of interstate pipelines with capacity of 6.2 Bcf/d, EGT has two underground natural gas storage facilities in Oklahoma and one underground natural gas storage facility in Louisiana, which, as of December 31, 2020, operate at a combined capacity of 29.0 Bcf with 739 MMcf/d of aggregate maximum withdrawal capacity.



Interconnections and Delivery Points. In addition to delivering natural gas to utilities and industrial end users in Oklahoma, Louisiana, Texas and Arkansas, EGT receives natural gas from and delivers natural gas to a variety of intrastate and interstate pipelines through its numerous interconnections. Those interconnections include ANR, Columbia Gulf, El Paso Natural Gas, EOIT, Gulf South, Midcontinent Express Pipeline, MRT, Northern Natural Gas, Natural Gas Pipeline Company of America, Panhandle Eastern Pipe Line, SESH, SONAT, Southern Star, Tennessee Gas, Texas Eastern, Texas Gas and Trunkline. Through EGT's interconnection with SESH, our customers have access to the Southeast power generation market. Through our interconnections with other pipelines, our customers have access to the Midwest and Northeast markets. Many of EGT's interconnections are at the Perryville Hub, which provides the ability to move natural gas between 17 major interstate pipelines. As a result, EGT provides our customers with access to not only natural gas consuming markets in Oklahoma, Louisiana, Texas and Arkansas, but also most of the major natural gas consuming markets east of the Mississippi River. In addition, EGT provides our customers supplying those markets with access to natural gas from producing basins and shale

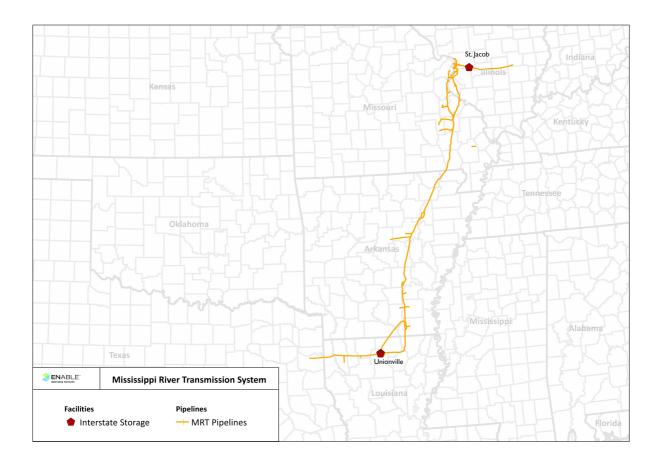
plays across the Mid-continent, including the Anadarko, Arkoma and Ark-La-Tex Basins and the Barnett, Fayetteville, Granite Wash, Haynesville, SCOOP and STACK plays.

Customers. EGT primarily serves LDCs owned by CenterPoint Energy, producers in key plays in the Mid-continent, power plants, other LDCs and industrial end users. EGT's customers are primarily located in Arkansas, Louisiana, Oklahoma and Texas. For the year ended December 31, 2020, approximately 28% of EGT's service revenues were attributable to contracts with LDCs owned by CenterPoint Energy. As of December 31, 2020, contracts with LDCs owned by CenterPoint Energy had a volume-weighted average remaining contract life of 8.5 years for transportation and 6.3 years for storage. In addition to CenterPoint Energy's LDCs, EGT's other major customers include Continental and Ovintiv.

Contracts. Although EGT has established maximum rates for interstate transportation and storage services as required by FERC, EGT is authorized to enter into negotiated rate and discounted rate agreements with its customers. EGT's services are typically provided under firm, fee-based transportation and storage agreements. As of December 31, 2020, approximately 44% of our aggregate contracted firm transportation capacity on EGT was subscribed under negotiated rate contracts and 100% of our aggregate contracted firm storage capacity on EGT was subscribed under negotiated rate contracts. For the year ended December 31, 2020, approximately 42% of our aggregate contracted firm transportation capacity on EGT was subscribed under discounted rate contracts. For the year ended December 31, 2020, approximately 55% of our transportation and storage gross margin was derived from EGT's firm contracts, 74% of EGT's transportation capacity was under firm contracts and 79% of EGT's storage capacity was under firm contracts. EGT's transportation capacity under firm contracts had a volume-weighted average remaining contract life of 4.0 years and EGT's storage capacity under firm contracts had a volume-weighted average remaining contract life of 6.3 years. During 2020, CenterPoint's LDCs in Arkansas, Louisiana, Oklahoma and Northeast Texas extended their transportation and storage services with EGT. As of December 31, 2020, EGT's transportation contracts representing 3%, 8%, and 89% of CenterPoint Energy's firm transportation capacity are scheduled to expire in 2021, 2024, and 2030, respectively. EGT's firm storage contracts representing 33% and 67% of CenterPoint Energy's firm storage capacity are scheduled to expire in 2021 and 2030, respectively.

MRT

MRT provides natural gas transportation and storage services principally in Texas, Arkansas, Louisiana, Missouri and Illinois. In addition to 1,600 miles of interstate pipelines with capacity of 1.7 Bcf/d, MRT has underground natural gas storage facilities in Louisiana, which includes the East Unionville and West Unionville fields, and one underground natural gas storage facility in Illinois, which, as of December 31, 2020, operate at a combined capacity of 31.5 Bcf with 590 MMcf/d of aggregate maximum withdrawal capacity.



Interconnections and Delivery Points. MRT receives natural gas from a variety of interstate and intrastate pipelines through its interconnections and delivers natural gas primarily to the St. Louis market. Those interconnections include EGT, Gulf South, Natural Gas Pipeline Company of America, Ozark Gas Transmission, Texas Eastern, Texas Gas, Trunkline and STL Pipeline. From MRT's west line, we provide our customers with access to supply from East Texas and North Louisiana, including the Haynesville Shale. From MRT's mainline, we provide our customers with access to supply from the Anadarko, Arkoma and Ark-La-Tex Basins. Supply from the Fayetteville Shale is transported though our interconnection with EGT, Texas Gas and Ozark Gas Transmission. From MRT's east line, we provide our customers with access to supply from the Mid-continent and the Marcellus Shale through our interconnections with Natural Gas Pipeline Company of America and Trunkline. As a result, MRT provides the St. Louis market with access to natural gas from a variety of major producing basins across the U.S.

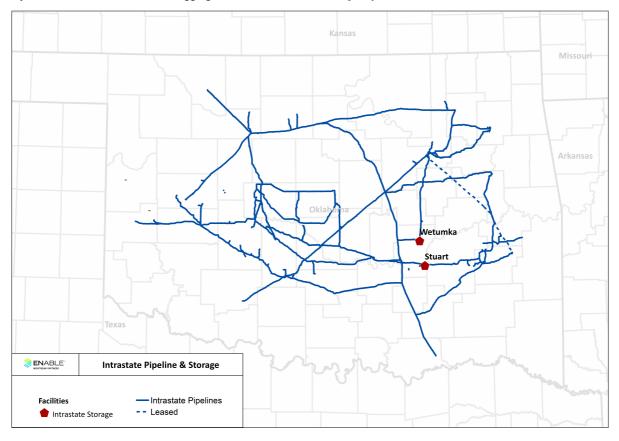
Customers. MRT primarily serves the St. Louis LDC owned by Spire. For the year ended December 31, 2020, 63% of MRT's service revenues were attributable to contracts with Spire. As of December 31, 2020, contracts with Spire had a volume-weighted average remaining contract life of 4.1 years for transportation and 3.3 years for storage. MRT's other customers include utilities and industrial end users. MRT's customers are primarily located in Arkansas, Missouri and Illinois.

Contracts. MRT's services are typically provided under firm, fee-based transportation and storage agreements, with rates and terms of service regulated by FERC. On March 26, 2020, MRT received FERC approval of its uncontested rate case settlements with customers. As a result of the settlements, effective August 1, 2019, MRT's maximum firm transportation rates for service across both of MRT's pipeline zones increased by approximately 60% and storage deliverability and capacity rates increased by approximately 30%, as compared to the rates in effect immediately prior to January 1, 2019. The settlements also included contract extensions for most firm transportation and storage customers through July 31, 2024. Although MRT has established maximum rates for interstate transportation and storage services as required by FERC, MRT is authorized to enter into negotiated rate and discounted rate agreements with its customers. As of December 31, 2020, approximately 14% of our aggregate contracted firm transportation capacity on MRT was subscribed under negotiated rate contracts and approximately 12% of our aggregate contracted firm transportation capacity on MRT was subscribed under negotiated rate contracts. For the year ended December 31, 2020, approximately 69% of our aggregate contracted firm transportation capacity on MRT was

subscribed under discounted rate contracts and approximately 78% of our aggregate contracted firm storage capacity on MRT was subscribed under discounted rate contracts. For the year ended December 31, 2020, approximately 17% of our transportation and storage gross margin was derived from MRT's firm contracts, 83% of MRT's transportation capacity was under firm contracts and 85% of MRT's storage capacity was under firm contracts. As of December 31, 2020, MRT's transportation capacity under firm contracts had a volume-weighted average remaining contract life of 3.9 years and MRT's storage capacity under firm contracts had a volume-weighted average remaining contract life of 3.3 years. MRT's firm transportation contracts representing 63%, 24% and 12% of Spire's firm transportation capacity are scheduled to expire in 2024, 2025 and 2026, respectively. All of Spire's firm storage contracts are scheduled to expire in 2024.

Intrastate Transportation and Storage

Our intrastate natural gas transportation and storage assets consist primarily of EOIT. EOIT provides transportation and storage services in Oklahoma. Our EOIT system delivers natural gas from the Anadarko and Arkoma Basins, including the SCOOP, STACK, Cana Woodford, Granite Wash, Cleveland, Tonkawa, and Mississippi Lime Shale plays in western Oklahoma, to utilities and industrial end users connected to EOIT and to interstate and intrastate pipelines interconnected with EOIT. EOIT had 1.79 TBtu/d of average daily throughput for the year ended December 31, 2020. In addition to 2,200 miles of intrastate pipelines, EOIT has two underground natural gas storage facilities in Oklahoma, which, as of December 31, 2020 operate at a combined capacity of 24 Bcf with 605 MMcf/d of aggregate maximum withdrawal capacity.



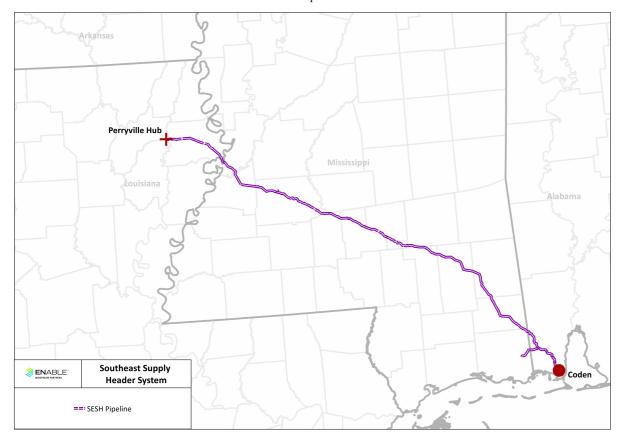
Interconnections and Delivery Points. EOIT has 80 interconnections, which include interconnects with EGT and 11 third-party interstate and intrastate natural gas pipelines, including ANR Pipeline, El Paso Natural Gas Pipeline, Gulf Crossing Pipeline Company LLC, Midcontinent Express Pipeline, Natural Gas Pipeline Company of America, Northern Natural Gas Company, ONEOK Gas Transmission, Ozark Gas Transmission, Panhandle Eastern Pipe Line, Postrock KPC Pipeline, LLC, and Southern Star Central Gas Pipeline. In addition, EOIT connects to 46 end-user customers, including 15 natural gas-fired electric generation facilities in Oklahoma.

Customers. EOIT's customers include Oklahoma's two largest electric utilities, OG&E, an affiliate of OGE Energy and Public Service Company of Oklahoma (PSO), an affiliate of AEP. For the year ended December 31, 2020, approximately 7% of our transportation and storage gross margin was attributable to firm contracts with OG&E, and approximately 3% of our transportation and storage gross margin was attributable to a firm contract with PSO. Our no-notice load-following transportation agreement with OG&E for three of its generating facilities extends through May 1, 2024 and will remain in effect year to year thereafter unless either party provides notice of termination to the other party at least 180 days prior to the commencement of the succeeding annual period. Our firm transportation agreement with OG&E, for one of its generating facilities extends through December 1, 2038. Our transportation agreement with PSO extends through December 31, 2023. EOIT's customers also include other electric generators, LDCs, Arkoma and Anadarko Basin producers and industrial end users.

Contracts. EOIT provides fee-based firm and interruptible transportation and storage services on both an intrastate basis and, pursuant to Section 311 of the NGPA, on an interstate basis. For the year ended December 31, 2020, approximately 22% of our transportation and storage gross margin was derived from EOIT's firm contracts. EOIT's transportation capacity was under firm contracts with a volume-weighted average remaining contract life of 7.0 years and EOIT's storage capacity was under firm contracts with a volume-weighted average remaining contract life of 1.2 years.

Our Investment in SESH

SESH is an approximately 290-mile interstate pipeline that provides transportation services in Louisiana, Mississippi and Alabama. We own a 50% interest in SESH and provide field operations for the pipeline. Enbridge Inc. owns the remaining 50% interest in SESH and provides gas control and commercial operations for the pipeline. As of December 31, 2020, SESH operates at 1.09 Bcf/d of transportation capacity from the Perryville Hub in Louisiana to its endpoint in Mobile County, Alabama.



Interconnections and Delivery Points. SESH runs from the Perryville Hub in northeastern Louisiana to southwestern Alabama near the Gulf Coast. SESH has 20 interconnects with third-party natural gas pipelines and provides access to major Southeast and Northeast markets. Natural gas transported by SESH is transported directly to generating facilities in Mississippi

and Alabama and to interconnecting pipelines that supply companies generating electricity for the Florida power market. SESH also interconnects with three high-deliverability storage facilities, Mississippi Hub Storage, Petal Gas Storage and Southern Pines Energy Center.

Customers and Contracts. SESH's customers are primarily companies that generate electricity for the Southeast power market. The rates charged by SESH for interstate transportation services are regulated by FERC. SESH's transportation services are typically provided under firm, fee-based negotiated rate agreements. As of December 31, 2020, SESH's transportation contracts have a volume-weighted average remaining contract life of 3.7 years.

Seasonality

Customer demand for natural gas transportation and storage services: on EGT and MRT is usually higher in winter, primarily to due to LDC demand to serve residential and commercial natural gas requirements and on EOIT and SESH is usually higher in summer, primarily due to electric utility demand for natural gas.

Trends in Market Demand and Competition

Competition for our natural gas transportation and storage systems are primarily a function of rates, terms of service, flexibility and reliability. For natural gas transportation and storage, rates include both fees for services and retained fuel. EGT competes with a variety of other interstate and intrastate pipelines across Texas, Oklahoma, Arkansas and Louisiana. MRT competes with various intrastate and interstate pipelines serving the St. Louis market. EOIT competes with a variety of interstate and intrastate pipelines across Oklahoma. SESH competes with other interstate and intrastate pipelines providing access to the Southeast power generation markets. For more information related to trends and uncertainties, please read Item 7. "Management's Discussion and Analysis of Financial Condition and Results of Operations—Results of Operations—Trends and Uncertainties Affecting Results of Operations."

Regulatory Compliance

Our business is subject to a wide range of government regulations. The regulations with the most significant impact on our business are economic regulations, safety and health regulations and environmental regulations.

Economic Regulation

Interstate Natural Gas Pipeline Regulation

EGT, MRT and SESH are subject to regulation by FERC and are considered "natural gas companies" under the NGA. The NGA prohibits natural gas companies from granting any undue preference or advantage, or unduly discriminating against any person with respect to pipeline rates or terms and conditions of service, including unduly discriminatory or preferential access to information. FERC authority over natural gas companies that provide natural gas pipeline transportation services in interstate commerce includes:

- rates, terms and conditions of service and service contracts;
- certification and construction of new facilities or expansion of existing facilities;
- abandonment of facilities;
- · maintenance of accounts and records;
- acquisition and disposition of facilities;
- · initiation, extension or abandonment of services;
- accounting, depreciation and amortization policies;
- conduct and relationship with certain affiliates;
- · market manipulation in connection with the purchase or sale of natural gas or transportation in interstate commerce; and
- · various other matters.

Under the NGA, the rates for service on interstate facilities must be just and reasonable and not unduly discriminatory. Generally, the maximum recourse rates for interstate pipelines are based on the pipeline's cost of service including recovery of and a return on the pipeline's actual prudent investment cost. Key determinants in the ratemaking process are the total costs of providing service, allowed rate of return and throughput projections. Our interstate pipeline operations may be affected by

changes in the demand for natural gas, the available supply and relative price of natural gas in the Mid-continent and Gulf Coast natural gas supply regions and general economic conditions.

Rate and tariff changes can only be implemented upon approval by FERC. Two primary methods are available for changing the rates, terms and conditions of service of an interstate natural gas pipeline. Under the first method, the pipeline voluntarily seeks a rate or tariff change by making a filing with FERC justifying the proposed change. FERC provides notice of the proposed change to the public through publication on its website and in the *Federal Register*. If FERC determines that a proposed change is just and reasonable, FERC grants approval of and allows the pipeline to implement the change. If FERC determines that a proposed change may not be just and reasonable, FERC may suspend the proposed change for up to five months. Subsequent to any suspension period ordered by FERC, the proposed change may be placed into effect by the company, pending final FERC approval. In most cases, a proposed rate change is placed into effect before a final FERC determination on such rate change, and the pipeline is permitted to collect the proposed rate subject to refund with interest. Under the second method, FERC may, on its own motion or based on a complaint filed by a third party, initiate a proceeding seeking to compel the company to change its rates, terms and/or conditions of service. If FERC determines that the existing rates, terms and/or conditions of service are unjust, unreasonable, unduly discriminatory or preferential, then any rate reduction or change that it orders generally will be effective prospectively from the date of the FERC order requiring this change.

From time-to-time, our interstate pipelines file rate cases with FERC which may propose, among other things increases in the maximum tariff rates for firm and interruptible services. For example, MRT filed general rate cases with FERC pursuant to Section 4 of the Natural Gas Act on June 29, 2018 (the 2018 Rate Case) and on October 30, 2019 (the 2019 Rate Case). On March 26, 2020, FERC issued an order approving settlements filed in the 2018 Rate Case and the 2019 Rate Case. The settlements included contract extensions for most firm transportation and storage customers through July 31, 2024. Upon issuance of the order and approval of the settlements of the MRT rate cases, the Partnership recognized \$17 million of revenues from amounts previously held in reserve related to transportation and storage services performed in 2019. In May 2020, \$21 million previously held in reserve was refunded to customers, which was inclusive of interest.

FERC issued a Notice of Inquiry on April 19, 2018 (April 2018 NOI), thereby initiating a review of its policies on certification of natural gas pipelines, including an examination of its long-standing Policy Statement on Certification of New Interstate Natural Gas Pipeline Facilities, issued in 1999, that is used to determine whether to grant certificates for new pipeline projects. Though FERC has not taken any further action regarding the April 2018 NOI, we are unable to predict what, if any, changes may be proposed as a result of the April 2018 NOI that will affect our natural gas pipeline business or when such proposals, if any, might become effective. We do not expect that any changes in this policy would materially affect our plans and operations.

In addition, the Energy Policy Act of 2005 amended the Natural Gas Act to (i) prohibit market manipulation by any entity; (ii) direct the FERC to facilitate market transparency in the market for the sale or transportation of physical natural gas in interstate commerce; and (iii) significantly increase the penalties for violations of the Natural Gas Act, the Natural Gas Policy Act of 1978 and FERC rules, regulations or orders thereunder. The anti-manipulation rules apply to interstate gas pipelines and storage companies that provide interstate services, such as Section 311 service, as well as otherwise non-jurisdictional entities to the extent the activities are conducted "in connection with" gas sales, purchases or transportation subject to FERC jurisdiction. The anti-manipulation rules do not apply to activities that relate only to intrastate or other non-jurisdictional transactions. As a result of the Energy Policy Act of 2005, the FERC has the authority to impose civil penalties for violations of these statutes and FERC rules, regulations and orders, up to approximately \$1.31 million per day, per violation.

Intrastate Natural Gas Pipeline and Storage Regulation

In Oklahoma, our intrastate pipeline system, EOIT, is subject to limited regulation by the OCC. Oklahoma has a non-discriminatory access requirement, which is subject to a complaint-based review. EOIT's rates and terms of service are not subject to regulation by the OCC.

Intrastate natural gas transportation is largely regulated by the state in which the transportation takes place. An intrastate natural gas pipeline system may transport natural gas in interstate commerce provided that the rates, terms and conditions of such transportation service comply with FERC's regulations under Section 311 of the NGPA and Part 284 of FERC's regulations. The NGPA regulates, among other things, the provision of transportation and storage services by an intrastate natural gas pipeline on behalf of an interstate natural gas pipeline or a LDC served by an interstate natural gas pipeline. Under Section 311, rates charged for transportation must be fair and equitable, and amounts collected in excess of fair and equitable rates are subject to refund with interest. The rates under Section 311 are maximum rates and an intrastate pipeline may agree to discount contractual rates at or below such maximum rates. Rates for service pursuant to Section 311 of the NGPA are

generally subject to review and approval by FERC at least once every five years. Should FERC determine not to authorize rates equal to or greater than our currently approved Section 311 rates, our results of operations and cash flows may be adversely affected.

Failure to observe the service limitations applicable to transportation services provided under Section 311, failure to comply with the rates approved by FERC for Section 311 service, or failure to comply with the terms and conditions of service established in the pipeline's FERC-approved Statement of Operating Conditions could result in the assertion of federal NGA jurisdiction by FERC and/or the imposition of administrative, civil and criminal penalties, as described in the "—Interstate Natural Gas Pipeline Regulation" section above.

EOIT currently has two zones under its Section 311 transportation rate structure—an East Zone and a West Zone. For Section 311 service, EOIT may charge up to its maximum established zonal East and West interruptible transportation rates for interruptible transportation in one zone or cumulative maximum rates for transportation in both zones. Finally, EOIT may charge the applicable fixed zonal fuel percentage(s) for the fuel used in transporting natural gas under Section 311 on our system. The fixed zonal fuel percentages are the same for firm and interruptible Section 311 services.

Under FERC Order No. 735, intrastate pipelines providing transportation services under Section 311 of the NGPA are required to report on a quarterly basis via FERC Form 549D more detailed information and storage transaction information, including: rates charged by the pipeline under each contract; receipt and delivery points and zones or segments covered by each contract; the quantity of natural gas the shipper is entitled to transport, store, or deliver; the duration of the contract; and whether there is an affiliate relationship between the pipeline and the shipper. Order No. 735 further requires that such information must be supplied through an electronic reporting system and will be posted on FERC's website, and that such quarterly reports may not contain information redacted as privileged. FERC promulgated this rule after determining that such transactional information would help shippers make more informed purchasing decisions and would improve the ability of both shippers and FERC to monitor actual transactions for evidence of market power or undue discrimination. Order No. 735 also extends FERC's periodic review of the rates charged by the subject pipelines from three to five years. In Order No. 735-A, FERC generally reaffirmed Order No. 735 requiring Section 311 service providers to report on a quarterly basis storage and transportation transactions containing specific information for each transaction, aggregated by contract. Our intrastate storage assets at the Wetumka Storage Field offer both fee-based firm and interruptible storage services under Section 311 of the NGPA pursuant to terms and conditions specified in our statement of operating conditions for gas storage at market-based rates. Our intrastate Stuart Storage Field currently is used exclusively to provide intrastate storage service, even though FERC previously authorized the use of that storage facility for Section 311 interstate service.

Natural Gas Gathering and Processing Regulation

Section 1(b) of the NGA exempts natural gas gathering and processing facilities from the jurisdiction of FERC. Although FERC has not made formal determinations with respect to all of our facilities that we consider to be natural gas gathering facilities, management believes that our natural gas gathering pipelines meet the traditional tests that FERC has used to determine that a pipeline is a natural gas gathering pipeline and is therefore not subject to FERC's NGA jurisdiction. The distinction between FERC-regulated transmission services and federally unregulated natural gas gathering services, however, has been the subject of substantial litigation, and FERC determines whether facilities are natural gas gathering facilities on a case-by-case basis, so the classification and regulation of our natural gas gathering facilities is subject to change based on future determinations by FERC, the courts or Congress. If FERC were to consider the status of an individual facility and determine that the facility and/or services provided by it are not exempt from FERC regulation under the NGA and that the facility provides interstate service, the rates for, and terms and conditions of, services provided by such facility would be subject to regulation by FERC under the NGA or the NGPA. Such regulation could decrease revenue, increase operating costs, and, depending upon the facility in question, could adversely affect our results of operations and cash flows. In addition, if any of our facilities were found to have provided services or otherwise operated in violation of the NGA or NGPA, this could result in the imposition of civil penalties as well as a requirement to disgorge charges collected for such service in excess of the rate established by FERC.

States may regulate gathering pipelines. State regulation of natural gas gathering facilities generally includes various safety, environmental and, in some circumstances, requirements prohibiting undue discrimination, and in some instances complaint-based rate regulation. Our natural gas gathering operations may be subject to ratable take and common purchaser statutes in the states in which they operate. The ratable take statutes generally require gatherers to take, without undue discrimination, natural gas production that may be tendered to the gatherer for handling. Similarly, common purchaser statutes generally require gatherers to purchase without undue discrimination as to source of supply or producer. These statutes are designed to prohibit discrimination in favor of one producer over another producer or one source of supply over another source

of supply. These statutes have the effect of restricting our right as an owner of gathering facilities to decide with whom we contract to purchase or transport natural gas.

Our gathering operations could be adversely affected should they be subject in the future to the application of state or federal regulation of rates and services. Our natural gas gathering operations could also be subject to additional safety and operational regulations relating to the design, construction, testing, operation, replacement and maintenance of gathering facilities, such as the new rules being promulgated by PHMSA. Additional rules and legislation pertaining to these matters are considered or adopted from time to time. We cannot predict what effect, if any, such changes might have on its operations, but the industry could be required to incur additional capital expenditures and increased costs depending on future legislative and regulatory changes.

Sales of Natural Gas

The price at which we buy and sell natural gas currently is not subject to federal regulation and, for the most part, is not subject to state regulation. However, with regard to our physical purchases and sales of these energy commodities, and any related hedging activities that we undertake, we are required to observe anti-market manipulation laws and related regulations enforced by FERC and/or the CFTC. Should we violate the anti-market manipulation laws and regulations, we could also be subject to related third-party damage claims by, among others, market participants, sellers, royalty owners and taxing authorities.

Our sales of natural gas are affected by the availability, terms and cost of pipeline transportation. As noted above, the price and terms of access to pipeline transportation are subject to extensive federal and state regulation. FERC is continually proposing and implementing new rules and regulations affecting those segments of the natural gas industry, most notably interstate natural gas transmission companies that remain subject to FERC jurisdiction. These initiatives also may affect the intrastate transportation of natural gas under certain circumstances. The stated purpose of many of these regulatory changes is to promote competition among the various sectors of the natural gas industry. We cannot predict the ultimate impact of these regulatory changes on our natural gas marketing operations.

Interstate Crude Oil Gathering Regulation

Crude oil gathering pipelines that transport crude oil in interstate commerce may be regulated as common carriers by FERC under the ICA, the Energy Policy Act of 1992 and the rules and regulations promulgated under those laws. Our crude oil gathering systems in the Williston Basin transport crude oil in interstate commerce. The ICA and FERC regulations require that rates for interstate service pipelines that transport crude oil and refined petroleum products (collectively referred to as "petroleum pipelines") and certain other liquids, be just and reasonable and are to be non-discriminatory or not confer any undue preference upon any shipper. FERC regulations also require interstate common carrier petroleum pipelines to file with FERC and publicly post tariffs stating their interstate transportation rates and terms and conditions of service. Under the ICA, FERC or interested persons may challenge existing or changed rates or services. FERC is authorized to investigate such charges and may suspend the effectiveness of a new rate for up to seven months. A successful rate challenge could result in a common carrier paying refunds together with interest for the period that the rate was in effect. FERC may also order a pipeline to change its rates and may require a common carrier to pay shippers reparations for damages sustained for a period up to two years prior to the filing of a complaint.

If our rate levels were investigated by FERC, the inquiry could result in a comparison of our rates to those charged by others or to an investigation of our costs, including:

- the overall cost of service, including operating costs and overhead;
- the allocation of overhead and other administrative and general expenses to the regulated entity;
- the appropriate capital structure to be utilized in calculating rates;
- the appropriate rate of return on equity and interest rates on debt;
- the rate base, including the proper starting rate base; and
- the throughput underlying the rate.

For some time now, FERC has been issuing regulatory assurances that necessarily balance the anti-discrimination and undue preference requirements of common carriage with the expectations of investors in new and expanding petroleum pipelines. There is an inherent tension between the requirements imposed upon a common carrier and the need for owners of petroleum pipelines to be able to enter into long-term, firm contracts with shippers willing to make the commitments which underpin such large capital investments. For example, FERC has found that shipper contract rates are not per se violations of

the duty of non-discrimination, provided that such rates are available to all similarly-situated shippers. In the same vein, FERC has approved varying term commitments with tiered rate discounts on the basis that committed shippers were not similarly situated with uncommitted shippers and further that different types of committed shippers were not similarly situated with each other if their commitment level materially differed. FERC has also found that shippers making certain capacity commitments to the pipeline can take advantage of priority or firm service, which is service that is not subject to typical capacity allocation requirements, so long as any interested shipper has an equal opportunity to make such a commitment to the carrier. FERC's solution has been to allow carriers to hold an "open season" prior to the in-service date of a pipeline, during which time interested shippers can make commitments to the proposed pipeline project. Throughput commitments from interested shippers during an open season can be for firm service or for non-firm service. Typically, such an open season is for a 30-day period, must be publicly announced, and culminates in interested parties entering into transportation agreements with the carrier. Under FERC precedent, a carrier typically may reserve up to 90% of available capacity for the provision of firm or priority service to shippers making a commitment. At least 10% of capacity ordinarily is reserved for uncommitted shippers, i.e., "walk-up" shippers.

Under the ICA, FERC does not have authority over the placement of crude oil transportation assets nor over the abandonment of facilities or services. Accordingly, no approval from FERC is necessary prior to placing a new petroleum pipeline project in operation. However, FERC highly encourages carriers to file a Petition for Declaratory Order to seek regulatory assurances for key terms of service offered during an open season. As long as the shippers on our Williston Basin crude oil gathering system move crude oil in interstate commerce, our crude oil gathering system will not be regulated by the North Dakota Public Service Commission.

FERC utilizes an indexing rate methodology which, as currently in effect, allows common carriers to change their rates within prescribed ceiling levels that are tied to changes in the Producer Price Index. The indexing methodology is applicable to existing rates, with the exclusion of market-based rates. FERC's indexing methodology is subject to review every five years. Many existing pipelines, including our Williston Basin crude oil gathering systems, utilize the FERC oil index to change transportation rates annually every July 1. During the five-year period commencing July 1, 2016 and ending June 30, 2021, common carriers charging indexed rates are permitted to adjust their indexed ceilings annually by the Producer Price Index plus 1.23%. On December 17, 2020, FERC established a new index level of Producer Price Index plus 0.78% for the five-year period from July 1, 2021, to June 30, 2026. FERC's establishment of a just and reasonable rate, including the determination of the appropriate oil pipeline index may impact our revenues associated with any transportation services we may provide pursuant to cost-of-service based rates, including indexed rates, beginning July 1, 2021.

Intrastate Crude Oil and Condensate Gathering Regulation

Our crude oil and condensate gathering system in the Anadarko Basin is located in Oklahoma and is subject to limited regulation by the OCC. Crude oil and condensate gathering systems are common carriers under Oklahoma law and are prohibited from unjust or unlawful discrimination in favor of one customer over another. Additional rules and legislation pertaining to these matters are considered or adopted from time to time. Our crude oil and condensate gathering results of operations and cash flows could be adversely affected should they be subject in the future to the application of state or federal regulation of rates and services.

Safety and Health Regulation

Pipeline Safety

Our pipeline facilities are subject to regulation under federal pipeline safety statutes and comparable state statutes. Federal pipeline safety statutes include the Natural Gas Pipeline Safety Act of 1968 (NGPSA), which provides for safety requirements in the design, construction, operation and maintenance of natural gas pipeline facilities, and the Hazardous Liquid Pipeline Safety Act of 1979 (HLPSA), which provides for safety requirements for the design, construction, operation and maintenance of hazardous liquids pipelines facilities, including NGL and crude oil pipelines. The NGPSA and the HLPSA have been subject to a number of amendments and supplements including the Pipeline Safety Act of 1992, the Accountable Pipeline Safety and Partnership Act of 1996, the Pipeline Safety Improvement Act of 2002, the Pipeline Inspection, Protection, Enforcement and Safety Act of 2006 (the PIPES Act of 2006), the Pipeline Safety, Regulatory Certainty, Job Creation Act of 2011 (the 2011 Pipeline Safety Act), the Securing America's Future Energy: Protecting our Infrastructure of Pipelines and Enhancing Safety Act of 2020 (the PIPES Act of 2020).

Passed as part of the Consolidated Appropriations Act of 2021, the PIPES Act of 2020 reauthorized PHMSA through 2023 and directed the agency to move forward with several regulatory actions, including the "Pipeline Safety: Class Location

Change Requirements" and the "Pipeline Safety: Safety of Gas Transmission and Gathering Pipelines" proposed rulemakings. Congress has also instructed PHMSA to issue final regulations that will require operators of non-rural gas gathering lines and new and existing transmission and distribution pipeline facilities to conduct certain leak detection and repair programs and to require facility inspection and maintenance plans to align with those regulations.

We are regulated under federal pipeline safety statutes by DOT through PHMSA. PHMSA sets and enforces pipeline safety regulations and standards. PHMSA's enforcement authority includes the ability to assess civil penalties for violations of pipeline safety regulations. PHMSA has civil penalty authority of up to \$222,504 per day per violation, with a maximum of \$2,225,034 for any related series of violations. In addition to governing the design, construction, operation and maintenance of natural gas and hazardous liquids pipeline facilities, PHMSA's regulations require the following for certain pipelines: an inspection and maintenance plan; an integrity management program, which includes the determination of pipeline integrity risks and periodic assessments of pipeline segments in high consequence areas; a drug and alcohol testing program; an operator qualification program, which includes training for personnel performing tasks covered by pipeline safety rules; a public awareness program, which provides relevant information to residents, public officials and emergency responders; and a control room management plan.

As part of regulating pipeline safety, PHMSA periodically promulgates pipeline safety regulations. For example, in October 2019, PHMSA published three final rules on pipeline safety. The Enhanced Emergency Order Procedures rule (effective December 2, 2019) implements an existing statutory authorization for PHMSA to issue emergency orders related to pipeline safety if unsafe conditions or practices, or a combination thereof, constitutes or causes an imminent hazard. The Safety of Hazardous Liquid Pipelines rule (effective July 1, 2020) expands PHMSA's regulation of the safety of hazardous liquid pipelines by extending reporting requirements to certain hazardous liquid gravity flow and rural gathering pipelines, establishing new requirements for integrity management programs for hazardous liquid pipelines in high consequence areas (HCAs) and certain other hazardous liquid pipelines, and expanding various inspection and leak detection requirements. The new integrity management requirements provide that operators of onshore pipeline segments that can accommodate in-line inspection (ILI) tools that are not currently subject to integrity management requirements to complete assessments using ILI tools at least once every ten years. The new integrity management rules also require that all hazardous liquids pipelines located in HCAs or areas that could affect HCAs be capable of accommodating ILI tools within 20 years unless certain limited exceptions apply. The Safety of Gas Transmission Pipelines rule (effective July 1, 2020) requires operators of certain gas transmission pipelines to reconfirm the MAOP of their lines and establishes a new Moderate Consequence Area (MCA) for determining regulatory requirements for gas transmission pipeline segments outside of HCAs. An MCA for gas pipelines is also based on population totals in addition to the existence of certain principal, high-capacity roadways, but an MCA does not meet the relative higher population totals required to be deemed an HCA and therefore such areas are located outside of HCA coverages. The rule also establishes new requirements for conducting baseline assessments and incorporates industry standards and guidelines as well as new requirements for integrity management on pipeline mileage located outside of HCAs (including all MCAs and those Class 3 and Class 4 areas found not to be in HCAs) within 14 years of the publication date of the rule and at least once every 10 years thereafter. We estimate that we will incur an average of \$10 million per year in additional costs to comply with these rules beginning in 2022.

PHMSA is working on two additional rules related to gas pipeline safety. The rule entitled "Pipeline Safety: Safety of Gas Transmission Pipelines, Repair Criteria, Integrity Management Improvements, Cathodic Protection, Management of Change, and Other Related Amendments" is expected to adjust the repair criteria for pipelines in HCAs, create new criteria for pipelines in non-HCAs, and strengthen integrity management assessment requirements. The rule entitled "Safety of Gas Gathering Pipelines" is expected to require all gas gathering pipeline operators to report incidents and annual pipeline data and to extend regulatory safety requirements to certain gas gathering pipelines in rural areas. These additional rulemakings are expected to be published and effective in 2021. We will begin the process of assessing the impact of these rules when they are published.

Separately, on February 12, 2020, PHMSA published a final rule (effective March 13, 2020) regarding the safety of underground natural gas storage facilities. This rule maintains several elements from the earlier interim rule, incorporating American Petroleum Institute Recommended Practices 1170 and 1171 in PHMSA regulations; revises the definition of underground natural gas storage facility; and clarifies certain reporting and notification criteria. Although the rule may result in increased compliance costs, the changes are not expected to have a material impact on our future costs of operations and revenue from operations.

States are largely preempted by federal law from regulating pipeline safety but may assume responsibility for administering and enforcing intrastate pipeline regulations at least as stringent as the federal standards. For example, the OCC administers the intrastate pipeline safety program in Oklahoma, and the Texas Railroad Commission administers the intrastate pipeline safety program in Texas. In practice, states vary in their authority and capacity to address pipeline safety.

We incur significant costs in complying with federal and state pipeline safety laws and regulations and otherwise administering our pipeline safety program. In 2020, we incurred maintenance capital expenditures and operation and maintenance expenses of \$66 million under our pipeline safety program, including costs related to integrity assessments and repairs, threat and risk analyses, implementing preventative and mitigative measures, and conducting activities to support MAOP or MOP. We currently estimate that we will incur maintenance capital expenditures and operation and maintenance expenses of up to \$68 million in 2021 under our pipeline safety program. While we cannot predict the outcome of pending or future legislative or regulatory initiatives, we anticipate that pipeline safety requirements will continue to become more stringent over time. As a result, we may incur significant additional costs to comply with the new pipeline safety regulations, the pending pipeline safety regulations, and any new pipeline safety laws and regulations associated with our pipeline facilities, which could have a material impact on our costs of operations and revenue from operations.

Occupational Health and Safety

In addition to these pipeline safety requirements, we are subject to a number of federal and state laws and regulations, including Occupational Safety and Health Act of 1970 (OSHA) and comparable state statutes, whose purpose is to protect the safety and health of workers, both generally and within the pipeline industry. In addition, the OSHA hazard communication standard, the EPA community right-to-know regulations under Title III of the Federal Superfund Amendment and Reauthorization Act and comparable state statutes require that information be maintained concerning hazardous materials used or produced in our operations and that this information be provided to employees, state and local government authorities and citizens. We are also subject to OSHA Process Safety Management regulations, which are designed to prevent or minimize the consequences of catastrophic releases of toxic, reactive, flammable or explosive chemicals. These regulations apply to any process which involves a chemical at or above the specified thresholds or any process which involves flammable liquid or gas, pressurized tanks, caverns and wells in excess of 10,000 pounds at various locations. We have an internal program of inspection designed to monitor and enforce compliance with worker safety and health requirements. We are also subject to EPA Risk Management Program (RMP) regulations. Under the RMP regulations, we have implemented a program to prevent or minimize the consequences of accidental chemical releases at our facilities that use, manufacture and store particular hazardous chemicals. The RMP regulations were amended by the EPA under a final rule published December 19, 2019. The amendments were intended to better address potential security risks and ensure regulatory consistency, and we do not anticipate that they will significantly increase our cost of compliance.

Environmental Regulation

General

Our operations are subject to extensive federal, state and local environmental laws and regulations. These laws and regulations can restrict or impact our business activities in many ways, such as requiring permits to conduct our activities, limiting our emissions of materials into the environment, requiring emissions control equipment, regulating our construction to mitigate harm to protected species, restricting the way we can handle or dispose of waste, and requiring remediation to mitigate the impact of materials discharged into the environment in connection with our current operations or attributable to former operations. Compliance with these laws and regulations increases our capital expenditures and operating expenses, and any failure to comply with these laws and regulations could result in the assessment of significant administrative, civil and criminal liabilities, injunctions or other penalties.

We have adopted policies, procedures, and practices to comply with environmental laws and regulations, and we incur significant costs in connection with compliance. In 2020, we incurred approximately \$4 million in maintenance capital expenditures in connection with routine environmental compliance with existing laws and regulations, such as environmental controls, monitoring, testing and permit compliance. We expect to incur \$3 million in 2021 in maintenance capital expenditures for routine environmental compliance with existing laws and regulations. We also incur, and expect to continue to incur, additional costs in connection with spill response and construction. With respect to construction, existing environmental laws and regulations impact the cost of planning, design, permitting, installation, and start-up. While we cannot predict the outcome of legislative or regulatory initiatives, we anticipate that environmental requirements will continue to become more restrictive over time. As a result, we may incur significant additional costs to comply with any new environmental laws and regulations applicable to our operations. For more information, please read Item 1A. "Risk Factors—Costs of compliance with existing environmental laws and regulations may adversely affect our financial position, results of operations and ability to make cash distributions to unitholders."

Air

Our operations are subject to the federal CAA, as amended, and comparable state laws and regulations. These laws and

regulations regulate emissions of air pollutants from various industrial sources, including natural gas processing plants and compressor stations, and impose various monitoring and reporting requirements. Such laws and regulations require that we obtain pre-approval for the construction or modification of certain projects or facilities expected to produce air emissions or result in the increase of existing air emissions (including greenhouse gas emissions as discussed below), obtain and strictly comply with air permits containing various emissions and operational limitations, and incur expenditures to install and maintain emissions control equipment.

Climate Change

The threat of climate change continues to attract considerable attention in the United States and in foreign countries. Numerous proposals have been made and could continue to be made at the international, national, regional and state levels of government to monitor and limit existing emissions of GHGs as well as to restrict or eliminate such future emissions. As a result, our operations as well as the operations of our crude oil and natural gas exploration and production customers are subject to a series of regulatory, political, litigation, and financial risks associated with the production and processing of fossil fuels and emission of GHGs.

In the United States, no comprehensive climate change legislation has been implemented at the federal level. However, following the U.S. Supreme Court finding that GHG emissions constitute a pollutant under the CAA, the EPA has adopted regulations that, among other things, establish construction and operating permit reviews for GHG emissions from certain large stationary sources, require the monitoring and annual reporting of GHG emissions from certain petroleum and natural gas system sources in the United States, and together with the DOT, implement GHG emissions limits on vehicles manufactured for operation in the United States. The regulation of methane from oil and gas facilities has been subject to uncertainty in recent years; in September 2020, the Trump Administration revised prior regulations to rescind certain methane standards and remove the transmission and storage segments from the source category for certain regulations. However, on January 20, 2021, President Biden signed an executive order calling for the suspension, revision, or recission of the September 2020 rule and the establishment of new standards applicable to existing oil and gas operations, including the transmission and storage segments. Additionally, various states and groups of states have adopted or are considering adopting legislation, regulations or other regulatory initiatives that are focused on such areas as GHG cap and trade programs, carbon taxes, reporting and tracking programs, and restriction of emissions. Internationally, the United Nations-sponsored "Paris Agreement" requires member states to individually determine and submit non-binding emission reduction targets every five years after 2020. Although the United States had withdrawn from the agreement, President Biden has signed executive orders recommitting the United States to the agreement and calling on the federal government to begin formulating the United States' nationally determined emissions reduction targets under the agreement.

Governmental, scientific, and public concern over the threat of climate change arising from GHG emissions has resulted in increasing political risks in the United States, including climate change related pledges made by the recently elected administration. These have included promises to limit emissions and curtail the production of oil and gas on federal lands, such as through the cessation of leasing public land for hydrocarbon development. For example, on January 27, 2021, President Biden issued an executive order that commits to substantial action on climate change, calling for, among other things, the increased use of zero-emissions vehicles by the federal government, the elimination of subsidies provided to the fossil fuel industry, and increased emphasis on climate-related risk across governmental agencies and economic sectors. Separately, on January 20, 2021, the Acting Secretary of the U.S. Department of the Interior issued an order that, among other things, imposed a temporary suspension on the issuance of fossil fuel authorizations, including leases and permits on federal lands. Although the order says it does not limit existing operations under valid leases, on January 27, 2021, President Biden signed an executive order suspending new oil and gas leasing on federal lands, pending completion of a review of the federal government's oil and gas permitting and leasing practices. Other actions that could be pursued may include the imposition of more restrictive requirements for the establishment of pipeline infrastructure or the permitting of LNG export facilities. Additionally, following the election of President Biden and a Democratic Congress, there is an increased chance for climate change legislation to be promulgated by the federal government. Litigation risks are also increasing, as a number of cities and other local governments have sought to bring suit against the largest crude oil and natural gas companies in state or federal court, alleging, among other things, that such companies created public nuisances by producing fuels that contributed to climate change. Suits have also been brought against such companies under shareholder and consumer protection laws, alleging that the companies have been aware of the adverse effects of climate change but failed to adequately disclose those impacts.

There are also increasing financial risks for fossil fuel producers as shareholders currently invested in fossil-fuel energy companies may elect in the future to shift some or all of their investments into other sectors. Institutional lenders who provide financing to fossil-fuel energy companies also have become more attentive to sustainable lending practices and some of them may elect not to provide funding for fossil fuel energy companies. There is also a risk that financial institutions will be required to adopt policies that have the effect of reducing the funding provided to the fossil fuel sector. Recently, President Biden signed

an executive order calling for the development of a climate finance plan and, separately, the Federal Reserve announced that it has joined the Network for Greening the Financial System, a consortium of financial regulators focused on addressing climate-related risks in the financial sector. A material reduction in the capital available to the fossil fuel industry could make it more difficult to secure funding for exploration development, production, transportation and processing activities, which could result in decreased demand for our midstream services.

The adoption and implementation of new or more stringent international, federal or state legislation, regulations or other regulatory initiatives that impose more stringent standards for GHG emissions from the crude oil and natural gas sector or otherwise restrict the areas in which this sector may produce oil and natural gas or generate GHG emissions could result in increased costs of compliance or costs of consuming, and thereby reduce demand for, oil and natural gas, which could reduce demand for our services and products. Additionally, political, litigation and financial risks may result in our crude oil and natural gas customers restricting or canceling production activities, incurring liability for infrastructure damages as a result of climatic changes, or impairing their ability to continue to operate in an economic manner, which also could reduce demand for our services and products. One or more of these developments could have a material adverse effect on our business, financial condition and results of operations.

National Environmental Policy Act

National Environmental Policy Act (NEPA) provides for an environmental impact assessment process in connection with certain projects that involve federal lands or require approvals by federal agencies. The NEPA process implicates a number of other environmental laws and regulations, including the Endangered Species Act, Migratory Bird Treaty Act, Rivers and Harbors Act, Clean Water Act, Bald and Golden Eagle Protection Act, Fish and Wildlife Coordination Act, Marine Mammal Protection Act and National Historic Preservation Act. The NEPA review process can be lengthy and subjective and can cause delays in projects. Our projects that are subject to the NEPA can include pipeline construction and pipeline integrity projects that involve federal lands or require approvals by federal agencies. Ineffective implementation of the NEPA process could cause significant impacts to such projects in the form of delays or significant compliance costs. On July 15, 2020, the Council on Environmental Quality issued a final rulemaking to amend the regulations for implementing the procedural provisions of the NEPA. This rulemaking modernizes and clarifies these regulations, which had not been comprehensively revised since their promulgation in 1978. However, these amendments may be subject to change under the new presidential administration.

Protected Species

Certain federal laws, including the Bald and Golden Eagle Protection Act, the Migratory Bird Treaty Act and the Endangered Species Act, provide special protection to certain designated species. These laws and any state equivalents provide for significant civil and criminal penalties for unpermitted activities that result in harm to or harassment of certain protected animals and plants, including damage to their habitats. If such species are located in an area in which we conduct operations, or if additional species in those areas become subject to protection, our operations and development projects, particularly pipeline projects, could be restricted or delayed, or we could be required to implement expensive mitigation measures. The designation of previously unprotected species, such as the Lesser Prairie Chicken, as threatened or endangered in areas where our operations are conducted could cause us to incur increased costs arising from species protection measures or could result in limitations on our customer's exploration and production activities that could have an adverse impact on demand for our services. Portions of our areas of operations are designated as critical or suitable habitat for threatened and endangered species. If additional portions of our areas of operations were designated as critical or suitable habitat for threatened and endangered species, it could adversely impact the cost of operating our systems and of constructing new facilities. Compliance with all applicable laws providing special protection for designated species has not posed a material cost on our business and operations to date.

Hazardous Substances and Waste

Our operations are subject to federal and state environmental laws and regulations relating to the management and release of hazardous substances, solid and hazardous wastes, and petroleum hydrocarbons. For instance, our operations are subject to the Comprehensive Environmental Response, Compensation and Liability Act of 1980 (CERCLA or Superfund), as amended, and comparable state cleanup laws that impose liability, without regard to the legality of the original conduct, on certain classes of persons responsible for the release of hazardous substances into the environment. These persons include current and prior owners or operators of the site where the release occurred and companies that disposed or arranged for the disposal of the hazardous substances found at the site. Under CERCLA, these persons may, jointly and severally, be subject to strict liability for the costs of cleaning up the hazardous substances that have been released into the environment, for damages to natural resources and for the costs of certain health studies. CERCLA also authorizes the EPA and, in some instances, third parties to act in response to threats to the public health or the environment and to seek to recover the costs they incur from the responsible

classes of persons. It is not uncommon for neighboring landowners and other third parties to file claims for personal injury and property damage allegedly caused by hazardous substances or other pollutants released into the environment. Because we utilize various products and generate wastes that are considered hazardous substances for purposes of CERCLA, we could be subject to liability for the costs of cleaning up and restoring sites where those substances have been released to the environment.

Our operations also generate solid and hazardous wastes that are subject to the federal Resource Conservation and Recovery Act of 1976 (RCRA) as well as comparable state laws. While RCRA regulates both solid and hazardous wastes, it imposes detailed requirements for the handling, storage, treatment and disposal of hazardous waste. RCRA currently exempts many natural gas gathering and field processing wastes from classification as hazardous waste. However, it is possible that these wastes, which could include wastes currently generated during our operations, will in the future be designated as "hazardous wastes" and therefore be subject to more rigorous and costly disposal requirements. Such changes to the law could have an impact on our capital expenditures and operating expenses.

Water

Our operations are subject to the federal CWA and analogous state laws and regulations. These laws and regulations impose detailed requirements and strict controls regarding the discharge of pollutants into state and federal waters. The discharge of pollutants, including discharges resulting from a spill or leak, is prohibited unless authorized by a permit or other agency approval. In addition, the CWA and analogous state laws require individual permits or coverage under general permits for discharges of storm water runoff from certain types of facilities. These permits may require us to monitor and sample the storm water runoff from some of our facilities. The CWA and regulations implemented thereunder also prohibit discharges of dredged and fill material in wetlands and other waters of the United States unless authorized by an appropriately issued permit. In 2015, the EPA and the Corps published a final rule attempting to clarify the federal jurisdictional reach over waters of the United States (WOTUS). Following the change in U.S. presidential administrations, there have been several attempts to modify or eliminate this rule. For example, on January 23, 2020, the EPA and the Corps finalized the Navigable Waters Protection Rule, which narrows the definition of "waters of the United States" relative to the 2015 WOTUS rule. Legal challenges to both this and prior revisions to the definition of WOTUS are ongoing, and it is possible that the new presidential administration could propose a broader interpretation of the CWA's jurisdiction. Therefore, the scope of jurisdiction under the CWA is uncertain at this time, and any increase in scope could result in increased costs or delays with respect to obtaining permits for such activities as dredge and fill operations in wetland areas. Separately, spill prevention, control and countermeasure requirements of federal laws require appropriate containment berms and similar structures to help prevent the contamination of regulated waters in the event of a hydrocarbon tank

Certain of our operations are also subject to the Oil Pollution Act of 1990 (OPA) which amends and augments oil spill provisions of the CWA and imposes certain duties and liabilities on certain "responsible parties" related to the prevention of oil spills and damages resulting from such spills in or threatening United States waters or adjoining shorelines. A liable "responsible party" includes the owner or operator of a facility, vessel or pipeline that is a source of an oil discharge or that poses the substantial threat of discharge, or in the case of offshore facilities, the lessee or permittee of the area in which a discharging facility is located. Under OPA, joint and several liability, without regard to fault, may be assigned for oil removal costs and a variety of public and private damages. Although defenses exist to the liability imposed by OPA, they are limited. In the event of a crude oil discharge or substantial threat of discharge, we may be liable for costs and damages.

In April 2020, the federal district court for the district of Montana issued an order vacating the NWP 12 for alleged failure to comply with consultation requirements under the federal Endangered Species Act. Pipeline companies and other developers of underground infrastructure frequently rely upon NWP 12 and other general permits for construction and maintenance projects in jurisdictional wetland areas. Subsequent proceedings limited this order to the Keystone XL pipeline, which is not related to our operations. Additionally, in response to the vacatur, the Corps published a reissuance of the NWP 12 for oil and natural gas pipeline activities, including certain revisions to the conditions for the use of NWP 12; however, the rule may be subject to further revisions or suspension under the Biden administration. While the full extent and impact of the court's action, as well as the NWP 12 re-issuance, is unclear at this time, a disruption in our ability to obtain coverage under NWP 12 or other general permits may result in increased costs and project delays if we are required to seek individual permits from the Corps.

Hydraulic Fracturing

Hydraulic fracturing is an important and common practice that is used to stimulate production of hydrocarbons from tight formations. The process involves the injection of water, sand and chemicals under pressure into the formation to fracture the surrounding rock and stimulate production. The process is regulated by state agencies, typically the state's commission that regulates oil and gas production. A number of federal agencies, including the EPA and the U.S. Department of Energy, have

analyzed, or have been requested to review, a variety of environmental issues associated with hydraulic fracturing. For example, the EPA finalized regulations under the CWA in June 2016 prohibiting wastewater discharges from hydraulic fracturing and certain other natural gas operations to publicly owned wastewater treatment plants. In addition, some states have adopted, and other states are considering adopting, regulations that could impose more stringent disclosure and/or well construction requirements on hydraulic fracturing operations.

State and federal regulatory agencies also recently focused on a possible connection between the operation of injection wells used for oil and gas wastewater disposal and seismic activity. Similar concerns have been raised that hydraulic fracturing may also contribute to seismic activity. When caused by human activity, such events are called induced seismicity. In March 2016, the United States Geological Survey identified six states with the most significant hazards from induced seismicity: Oklahoma, Kansas, Texas, Colorado, New Mexico, and Arkansas. In light of these concerns, some state regulatory agencies have modified their regulations or issued orders to address induced seismicity through restrictions on disposal wells or enhanced well construction and monitoring requirements. Certain environmental and other groups have also suggested that additional federal, state and local laws and regulations may be needed to more closely regulate the wastewater disposal process.

If new laws or regulations that significantly restrict hydraulic fracturing or wastewater disposal wells are adopted, such laws could lead to greater opposition to, and litigation concerning, related oil and gas producing activities and to operational delays or increased operating costs for our customers, which in turn could reduce the demand for our services. For more information, please read Item 1A. "Risk Factors–Risks Related to Our Business–Increased regulation of hydraulic fracturing and wastewater injection wells could result in reductions or delays in natural gas production by our customers, which could adversely affect our financial position, results of operations and ability to make cash distributions to unitholders."

Human Capital Management

As of December 31, 2020, we have approximately 1,706 employees, including 75 employees seconded from OGE Energy. These employees remain seconded to the Partnership, subject to certain termination rights of the Partnership and OGE Energy, in order to continue their participation in OGE Energy's defined benefit and retiree medical plans. Please read Item 13. "Certain Relationships and Related Transactions, and Director Independence—Employee Secondment" for a description of the agreements governing these relationships.

Of our approximately 1,706 employees: 1,231 are employed in our operations departments, which include field operations, pipeline safety, engineering and construction, and safety, health and technical services and 475 are employed in our administrative departments, which include accounting, commercial, enterprise technology, finance, human resources, legal and other functions; and 1,706 are employed in full-time positions and none are employed in part-time positions. Because our workforce primarily consists of full-time, skilled labor and professionals, we seek to attract and retain employees with competitive pay and benefits. During 2020, our voluntary turnover rate was 3.7% and our total turnover rate was 10%. Because voluntary turnover includes both employees who retire and employees who voluntarily leave the Partnership for other reasons, we closely monitor retirement eligibility and proactively engage in succession planning. As of December 31, 2020, we have approximately 163 employees who are retirement eligible, of which 66 of these retirement eligible employees accepted an offer under our voluntary retirement program. Please see Item 7. "Management's Discussion and Analysis of Financial Condition and Results of Operations—Results of Operations—Trends and Uncertainties" for more information related to our voluntary retirement program and impact of the COVID 19 pandemic on our workforce.

We also seek to attract and retain employees by creating and maintaining a culture based upon our values of safety, integrity, customer service, teamwork and accountability. Based on these values, we prioritize the well-being and safety of our employees. Safety is not only a core value for the Partnership, it is critical to our business. We know that our success as a company depends on providing a safe working environment for employees. To assess the success of our safety program, we monitor our Total Recordable Incident Rate (TRIR), Lost Time Incident Rate (LTIR) and Preventable Vehicle Incident Rate (PVIR). For 2020, our TRIR was 1.205, LTIR was 0.663 and PVIR was 0.920.

Item 1A. Risk Factors

You should carefully consider each of the following risks and all of the other information contained in this Annual Report on Form 10-K in evaluating us and our common units. Some of these risks relate principally to our business and the industry in which we operate, while others relate principally to tax matters, ownership of our common units, our preferred units and securities markets generally. If any of the following risks were actually to occur, our business, financial position or results of operations could be materially adversely affected, which may adversely impact our cash available for distribution or the trading price of our common units.

Risks Related to Our Business

Results of Operations and Financial Condition

Our contracts are subject to renewal risks.

As contracts with our existing suppliers and customers expire, we generally seek to negotiate extensions or renewals of those contracts or enter into new contracts with other suppliers and customers. We may be unable to extend or renew existing contracts or enter into new contracts on favorable commercial terms, if at all. Depending on prevailing market conditions at the time of an extension or renewal, gathering and processing customers with feebased contracts may desire to enter into contracts under different fee arrangements, and gathering and processing customers with contracts that contain minimum volume commitments may desire to enter into contracts without minimum volume commitments. Likewise, our transportation and storage customers may choose not to extend or renew expiring contracts based on the economics of the related areas of production. To the extent we are unable to renew or replace our expiring contracts on terms that are favorable to us, if at all, or successfully manage our overall contract mix over time, our financial position, results of operations and ability to make cash distributions to unitholders could be adversely affected.

Our businesses are dependent, in part, on the drilling and production decisions of others. In response to sharp declines in demand for oil and gas as well as commodity prices resulting from the economic impact of the COVID-19 pandemic, many producers have significantly reduced previously anticipated drilling and production activities and may make additional reductions in the future

Our businesses are dependent on the drilling and production of natural gas and crude oil. We have no control over the level of drilling activity in our areas of operation, or the amount of natural gas, NGLs and crude oil reserves associated with wells connected to our systems, or the amount of natural gas, NGLs and crude oil produced from the wells connected to our systems. In addition, as the rate at which production from wells currently connected to our system naturally declines over time, our gross margin associated with those wells will also decline. To maintain or increase throughput levels on our gathering and transportation systems and the asset utilization rates at our natural gas processing plants, our customers must continually obtain new natural gas, NGLs and crude oil supplies. Drilling activity in the areas served by our systems significantly impacts our ability to obtain new volumes of natural gas, NGLs and crude oil on our systems. If we are not able to obtain new volumes of natural gas, NGLs and crude oil to replace the natural decline in volumes from existing wells, throughput on our gathering, processing, transportation and storage facilities would decline, which could adversely affect our financial position, results of operations and ability to make cash distributions to unitholders. We have no control over producers or their drilling and production decisions, which are affected by, among other things:

- the availability and cost of capital;
- prevailing and projected commodity prices, including the prices of natural gas, NGLs and crude oil;
- · demand for natural gas, NGLs and crude oil;
- · levels of reserves;
- · geological considerations;
- global or national health events, including epidemics and pandemics such as the ongoing COVID-19 pandemic;
- environmental or other governmental regulations, including the availability of drilling permits, the regulation of hydraulic fracturing, and the regulation of air emissions; and
- the availability of drilling rigs and other costs of production and equipment.

Fluctuations in energy prices can also greatly affect the development of new natural gas, NGLs and crude oil reserves. Drilling and production activity generally decreases as commodity prices decrease. In general terms, the prices of natural gas, NGLs, crude oil and other hydrocarbon products fluctuate in response to changes in supply and demand, market uncertainty and

a variety of additional factors that are beyond our control. Because of these and other factors, even if new reserves are known to exist in areas served by our assets, producers may choose not to develop those reserves. Declines in natural gas, NGLs or crude oil prices can have a negative impact on exploration, development and production activity and, if sustained, could lead to decreases in such activity. For instance, the recent COVID-19 pandemic has adversely affected our business by (i) reducing the demand for natural gas, NGLs and crude oil due to reduced global and national economic activity, leading to significantly lower prices for natural gas, NGLs and crude oil, (ii) impairing the supply chain of certain of our customers for which we provide gathering and processing services, which could lead to further reduction of the utilization of our systems, and (iii) reducing producer activity across our footprint, which is expected to continue to result in reduced utilization of our services. We currently cannot predict the duration or magnitude of the effects of the COVID-19 pandemic on supply and demand for natural gas, NGLs and crude oil or the exploration, development and production activity of the producers across our areas of operation. In addition, concerns about global economic growth, as well as uncertainty regarding the timing, pace and extent of an economic recovery in the United States and abroad, have had a significant adverse impact on global financial markets and commodity prices, and sustained low natural gas, NGLs or crude oil prices could also lead producers to shut in production from their existing wells. Sustained reductions in exploration or production activity in our areas of operation could lead to further reductions in the utilization of our systems, which could adversely affect our financial position, results of operations and ability to make cash distributions to unitholders and result in the impairment of our assets.

In addition, it may be more difficult to maintain or increase the current volumes on our gathering systems and in our processing plants, as several of the formations in the unconventional resource plays in which we operate generally have higher initial production rates and steeper production decline curves than wells in more conventional basins. Should we determine that the economics of our gathering assets do not justify the capital expenditures needed to grow or maintain volumes associated therewith, we may reduce such capital expenditures, which could cause revenues associated with these assets to decline over time.

Our industry is highly competitive and increased competitive pressure could adversely affect our financial position, results of operations and ability to make cash distributions to unitholders.

We compete with other midstream service providers in our areas of operation. The principal elements of competition for both gathering and processing services and transportation and storage services are rates, terms of service, flexibility and reliability. Our competitors include other midstream service providers, including those affiliated with producers, that may have greater financial resources or greater access to new volumes of natural gas, NGLs and crude oil than we do. Our competitors may create additional competition by expanding existing or constructing new gathering, processing, transportation and storage systems. Our producer customers may become competitors by developing their own midstream systems. Excess gathering processing, transportation or storage capacity in the areas we serve may increase competitive pressure by decreasing rates and adversely impact our ability to renew existing or enter into new contracts. Natural gas, NGLs and crude oil used as or to produce fuel compete with other forms of energy, including electricity and coal. Increased demand for one form of energy over another could lead to a reduction in demand for associated midstream services. All of these competitive pressures could adversely affect our financial position, results of operations and ability to make cash distributions to unitholders.

Natural gas, NGL and crude oil prices are volatile, and changes in these prices could adversely affect our financial position, results of operations and our ability to make cash distributions to unitholders. Prices for all three of these commodities have been adversely affected by the impact of the COVID-19 pandemic, with crude oil prices reaching historic lows in April 2020.

Our financial position, results of operations and ability to make cash distributions to unitholders could be negatively affected by adverse changes in the prices of natural gas, NGLs and crude oil depending on factors that are beyond our control. These factors include demand for these commodities, which fluctuates with changes in market and economic conditions and other factors, including the impact of seasonality and weather, general economic conditions, the level of domestic and offshore natural gas production and consumption, the availability of imported natural gas, LNG, NGLs and crude oil, actions taken by foreign natural gas and oil producing nations, the availability of local, intrastate and interstate transportation systems, the availability and marketing of competitive fuels, the impact of energy conservation efforts, technological advances affecting energy consumption, global or national health concerns, and the extent of governmental regulation and taxation. For example, the price of, and demand for, natural gas, NGLs and crude oil declined significantly in response to the ongoing spread and economic effects of the COVID-19 pandemic, including significant governmental measures being implemented to control the spread of the virus, including quarantines, travel restrictions and business shutdowns, and Russia's March 2020 rejection of a plan backed by Saudi Arabia and other members of OPEC to reduce production of crude oil in response to declining global demand. Following the rejection of the plan, Saudi Arabia significantly reduced the prices at which it sells crude oil, and both Saudi Arabia and Russia announced plans to increase production. While a coalition of 23 nations led by Saudi Arabia and Russia subsequently agreed to reduce production of crude oil by 9.7 million barrels per day in May and June of 2020, NGL and

crude oil prices have remained depressed. These events, combined with the continuing COVID-19 pandemic and uncertainty regarding the length of time it will take for the United States and the rest of the world to slow the spread of COVID-19 to the point where applicable authorities are comfortable easing current restrictions on various commercial and economic activities, contributed to a sharp drop in prices for crude oil in the first and second quarters of 2020.

Our natural gas processing arrangements expose us to commodity price fluctuations. In 2020, 6%, 33%, and 61% of our processing plant inlet volumes consisted of keep-whole arrangements, percent-of-proceeds or percent-of-liquids, and fee-based, respectively. If the price at which we sell natural gas or NGLs is less than the cost at which we purchase natural gas or NGLs under these arrangements, then our financial position, results of operations and ability to make cash distributions to unitholders could be adversely affected. We use certain derivative instruments to manage our commodity price risk exposures.

At any given time, our overall portfolio of processing contracts may reflect a net short position in natural gas (meaning that we are a net buyer of natural gas) and a net long position in NGLs (meaning that we are a net seller of NGLs). As a result, our financial position, results of operations and ability to make cash distributions to unitholders could be adversely affected to the extent the price of NGLs decreases in relation to the price of natural gas.

A pandemic, epidemic or outbreak of an infectious disease, such as the COVID-19 pandemic, may materially adversely affect our business.

A global or national pandemic, such as COVID-19, may cause disruptions to our business and operational plans, which may include (i) shortages of employees, (ii) unavailability of contractors and subcontractors, (iii) interruption of supplies from third parties upon which we rely, (iv) recommendations of, or restrictions imposed by, government and health authorities, including quarantines, travel restrictions and business shutdowns, to address the COVID-19 pandemic and (v) restrictions that we and our contractors and subcontractors impose, including facility shutdowns, to ensure the safety of employees and others. For example, many of our employees have been temporarily required to work remotely which may disrupt our operations or increase the risk of a cybersecurity incident. While it is not possible to predict their extent or duration, these disruptions may have a material adverse effect on our business, financial condition and results of operations.

The effects of the COVID-19 pandemic and concerns regarding its continued global spread have negatively impacted domestic and international demand for natural gas, NGLs and crude oil, which has and could continue to contribute to price volatility and materially and adversely affect our customers' operations and future production, resulting in less demand for our services and/or the reduction of commercial opportunities that might otherwise be available to us. The effects of the COVID-19 pandemic have also negatively impacted domestic and international economic conditions, which has and could continue to contribute to price declines and volatility in the financial markets. While it is not possible to predict their extent or duration, these economic conditions could materially and adversely affect the availability of debt or equity financing to us, which may result in a significant reduction of our liquidity.

We provide certain transportation and storage services under fixed-price "negotiated rate" contracts that are not subject to adjustment, even if our cost to perform such services exceeds the revenues received from such contracts, and, as a result, our costs could exceed our revenues received under such contracts.

We have been authorized by FERC to provide transportation and storage services at our facilities at negotiated rates. As of December 31, 2020, approximately 37% of our aggregate contracted firm transportation capacity on EGT and MRT and 52% of our aggregate contracted firm storage capacity on EGT and MRT, was subscribed under such "negotiated rate" contracts. These contracts generally do not include provisions allowing for adjustment for increased costs due to inflation, pipeline safety activities or other factors that are not tied to an applicable tracking mechanism authorized by FERC. Successful recovery of any shortfall of revenue, representing the difference between "recourse rates" (if higher) and negotiated rates, is not assured under current FERC policies. If our costs increase and we are not able to recover any shortfall of revenue associated with our negotiated rate contracts, the cash flow realized by our systems could decrease and, therefore, the cash we have available for distribution to our unitholders could also decrease.

If third-party pipelines and other facilities interconnected to our gathering, processing or transportation facilities become partially or fully unavailable to us for any reason, our financial position, results of operations and ability to make cash distributions to unitholders could be adversely affected.

We depend upon (i) third-party pipelines to deliver natural gas to, and take natural gas from, our natural gas transportation systems, (ii) third-party pipelines and other facilities to take crude oil, condensate and produced water from our crude oil, condensate and produced water gathering systems, and, in some cases, (iii) third-party facilities to process natural gas from our gathering systems. We also depend on third-party facilities to transport and fractionate NGLs that are delivered to the third

party at the tailgates of our processing plants. Fractionation is the separation of the heterogeneous mixture of extracted NGLs into individual components for end-use sale. An outage or disruption on certain pipelines or fractionators operated by a third party could result in the shutdown of certain of our processing plants and gathering systems, and a prolonged outage or disruption could ultimately result in a reduction in the volume of natural gas we gather and NGLs we are able to produce. For example, substantially all of the crude oil gathered by our Williston Basin systems is delivered indirectly for transport to the Dakota Access Pipeline (DAPL). Although the crude oil gathered by our Williston Basin crude oil systems may also be delivered for transport to other pipelines, such as BakkenLink Pipeline and Enbridge North Dakota Pipeline, a shutdown of DAPL, or any other significant pipeline providing transportation services from the Williston Basin, could result in the shut-in of wells connected to our Williston Basin crude oil systems if our customers are unable to obtain sufficient capacity on those pipelines at an effective cost. In July 2020, the federal district court for the District of Columbia vacated the Corps' grant of an easement to DAPL and issued an order requiring DAPL to be shut down and emptied of crude oil by August 5, 2020, pending the completion of an environmental impact analysis for the pipeline. On January 26, 2021, the Court of Appeals for the District of Columbia affirmed the vacatur of the easement, but declined to require the pipeline to shut down while an Environmental Impact Statement is prepared. However, the Court of Appeals stated that the Corps may require the pipeline to shut down pending the required environmental review. The District Court is currently considering whether to enjoin the operation of the pipeline due to the lack of an easement and has not yet ruled on this matter. We are unable to predict the likelihood or extent of any shut down or the resulting impact on our operations in the Williston Basin. Additionally, we depend on third parties to provide electricity for compression, pumping and other operational activities at many of our facilities. Since we do not own or operate any of these third-party pipelines or other facilities, their continuing operation is not within our control. If any of these third-party pipelines or other facilities become partially or fully unavailable to us for any reason, our financial position, results of operations and ability to make cash distributions to unitholders could be adversely affected.

We do not own all of the land on which our pipelines and facilities are located, which could disrupt our operations.

We do not own all of the land on which our pipelines and facilities have been constructed, and we are therefore subject to the possibility of more onerous terms and/or increased costs to retain necessary land use if we do not have valid rights-of-way or if such rights-of-way lapse or terminate. We may obtain the rights to construct and operate our pipelines for a specific period of time on lands owned by governmental agencies, American Indian tribes, or other third parties, including on American Indian allotments, title to which is held in trust by the United States. A loss of these rights, through our inability to renew right-of-way contracts or otherwise, could cause us to cease operations temporarily or permanently on the affected land, increase costs related to the construction and continuing operations elsewhere, and adversely affect our financial position, results of operations and ability to make cash distributions to unitholders.

An impairment of long-lived assets, including intangible assets or equity method investments could reduce our earnings.

Long-lived assets, including intangible assets with finite useful lives and property, plant and equipment, are evaluated for impairment when events or changes in circumstances indicate that the carrying amount may not be recoverable. An impairment of long-lived assets is recognized if the carrying amount is not recoverable and exceeds fair value. Due to decreases in natural gas and NGL market prices during 2020 as a result of the economic effects of the ongoing COVID-19 pandemic, together with the dispute over crude oil production levels between Russia and members of OPEC led by Saudi Arabia, as of March 31, 2020, management reassessed the carrying value of the Atoka assets, in which the Partnership owns a 50% interest in the consolidated joint venture, which is a component of the gathering and processing segment. Based on forecasted future undiscounted cash flows, management determined that the carrying value of the Atoka assets were not fully recoverable. The Partnership recognized a \$16 million impairment, which is included in Impairments of property, plant and equipment and goodwill on the Consolidated Statements of Income for the year ended December 31, 2020.

Equity method investments are evaluated for impairment when events or circumstances indicate that the carrying value of the investment might not be recoverable. An impairment of an equity method investment is recognized if the fair value of the investment as a whole, and not the underlying assets, has declined and the decline is other than temporary. An example of an investment that we account for under the equity method is our investment in SESH. If we enter into additional joint ventures, we could have additional equity method investments. At September 30, 2020, the Partnership estimated the fair value of its investment in SESH was below the carrying value and concluded the decline in value was other than temporary due to the expiration of a transportation contract and then current status of renewal negotiations. As a result, the Partnership recorded a \$225 million impairment on its investment in SESH for the year ended December 31, 2020, which is included in Equity in earnings (losses) of equity method affiliate, net in the Partnership's Consolidated Statements of Income.

We could experience future events or circumstances that result in an impairment of long-lived assets, including intangible assets, equity method investments, or goodwill. If we recognize an impairment, we would take an immediate non-cash charge to

earnings with a correlative effect on equity and balance sheet leverage as measured by debt to total capitalization. As a result, an impairment could have an adverse effect on our results of operations and our ability to satisfy the financial ratios or other covenants under our existing or future debt agreements.

Our business involves many hazards and operational risks, some of which may not be fully covered by insurance. Insufficient insurance coverage and increased insurance costs could adversely affect our financial position, results of operations and our ability to make cash distributions to unitholders.

Our operations are subject to all of the risks and hazards inherent in the gathering, processing, transportation and storage of natural gas and crude oil, including:

- damage to pipelines and plants, related equipment and surrounding properties caused by hurricanes, tornadoes, floods, fires, earthquakes and other natural disasters, acts of terrorism and actions by third parties;
- inadvertent damage from construction, vehicles and farm and utility equipment;
- leaks of natural gas, NGLs, crude oil and other hydrocarbons or losses of natural gas, NGLs and crude oil as a result of the malfunction of
 equipment or facilities;
- · ruptures, fires and explosions; and
- other hazards that could also result in personal injury and loss of life, pollution and suspension of operations.

These risks could result in substantial losses due to personal injury or loss of life, severe damage to and destruction of property, plant and equipment and pollution or other environmental damage. These risks may also result in curtailment or suspension of our operations. A natural disaster or other hazard affecting the areas in which we operate could adversely affect our results of operations. We are not fully insured against all risks inherent in our business. We currently have general liability and property insurance in place to cover certain of our facilities in amounts that we consider appropriate. Such policies are subject to certain limits and deductibles. We have business interruption insurance coverage for some but not all of our operations. Insurance coverage may not be available in the future at current costs or on commercially reasonable terms, and the insurance proceeds received for any loss of, or any damage to, any of our facilities may not be sufficient to restore the loss or damage without adversely affecting our financial position, results of operations and our ability to make cash distributions to unitholders.

The use of derivative contracts by us and our subsidiaries in the normal course of business could result in financial losses that could adversely affect our financial position, results of operations and our ability to make cash distributions to unitholders.

We and our subsidiaries periodically use derivative instruments, such as swaps, options, futures and forwards, to manage our commodity and financial market risks. We and our subsidiaries could recognize financial losses as a result of volatility in the market values of these contracts, or should a counterparty fail to perform. In the absence of actively quoted market prices and pricing information from external sources, the valuation of these financial instruments can involve management's judgment or use of estimates. As a result, changes in the underlying assumptions or use of alternative valuation methods could affect the reported fair value of these contracts.

Failure to attract and retain an appropriately qualified workforce could adversely impact our results of operations.

Our business is dependent on our ability to recruit, retain and motivate employees. Certain circumstances, such as an aging workforce without appropriate replacements, a mismatch of existing skill sets to future needs, competition for skilled labor or the unavailability of contract resources may lead to operating challenges such as a lack of resources, loss of knowledge or a lengthy time period associated with skill development. Our costs, including costs for contractors to replace employees, productivity costs and safety costs, may rise. Failure to hire and adequately train replacement employees, including the transfer of significant internal historical knowledge and expertise to the new employees, or the future availability and cost of contract labor may adversely affect our ability to manage and operate our business. If we are unable to successfully attract and retain an appropriately qualified workforce, our results of operations could be negatively affected.

As of December 31, 2020, we have 75 employees who are participants under OGE Energy's defined benefit and retiree medical plans, who are seconded to the Partnership, subject to certain termination rights of the Partnership and OGE Energy. If seconding is terminated, employees of OGE Energy that we determine to hire are under no obligation to accept our offer of employment on the terms we provide, or at all.

Cybersecurity attacks or other disruptions of our systems, networks and technology could adversely impact our financial position, results of operations and ability to make cash distributions to unitholders.

We have become increasingly dependent on the systems, networks and technology that we use to conduct almost all aspects of our business, including the operation of our gathering, processing, transportation and storage assets, the recording of commercial transactions, and the reporting of financial information. We depend on both our own systems, networks, and technology as well as the systems, networks and technology of our vendors, customers and other business partners. Any disruption of these systems, networks and technology could disrupt the operation of our business. Disruptions can result from a variety of causes, including natural disasters, the failure of software or equipment, and manmade events, such as cybersecurity attacks or information security breaches. Cybersecurity attacks and information security breaches could result in the unauthorized use of confidential, proprietary or other information and in the disruption of our critical business functions and operations, adversely affecting our reputation, and subjecting us to possible legal claims and liability. In addition, we are not fully insured against all cybersecurity risks.

As cybersecurity attacks continue to evolve, we may be required to expend significant additional resources to continue to modify or enhance our protective measures or to investigate and remediate any vulnerabilities to cybersecurity attacks. In particular, our implementation of various procedures and controls to monitor and mitigate security threats and to increase security for our personnel, information, facilities and infrastructure may result in increased capital and operating costs. To date we have not experienced any material losses relating to cybersecurity attacks; however, there can be no assurance that we will not suffer such losses in the future. Consequently, it is possible that any of these occurrences, or a combination of them, could adversely affect our financial position, results of operations and ability to make cash distributions to unitholders.

Terrorist attacks or other physical security threats could adversely affect our business.

Our gathering, processing, transportation and storage assets may be targets of terrorist activities or other physical security threats that could disrupt our ability to conduct our business. It is possible that any of these occurrences, or a combination of them, could adversely affect our financial position, results of operations, and ability to make cash distributions to unitholders. In addition, any physical damage to our assets resulting from acts of terrorism may not be fully covered by our insurance.

If we fail to maintain an effective system of internal controls, then we may not be able to accurately report our financial results or prevent fraud. As a result, current and potential unitholders could lose confidence in our financial reporting, which would harm our business and the trading price of our common units.

Effective internal controls are necessary for us to provide reliable financial reports, prevent fraud and operate successfully as a public company. If our efforts to maintain an effective system of internal controls are not successful, we are unable to maintain adequate controls over our financial processes and reporting in the future or we are unable to comply with our obligations under Section 404 of the Sarbanes-Oxley Act of 2002, our operating results could be harmed or we may fail to meet our reporting obligations. Ineffective internal controls also could cause investors to lose confidence in our reported financial information, which would likely have a negative effect on the trading price of our common units.

Pending Merger with Energy Transfer

Because the exchange ratio is fixed and because the market price of Energy Transfer's common units may fluctuate, our unitholders cannot be certain of the precise value of any merger consideration they may receive in the Energy Transfer merger.

At the time the Energy Transfer merger is completed, each issued and outstanding common unit of the Partnership will be converted into the right to receive the merger consideration of 0.8595 of one common unit representing limited partner interests in Energy Transfer. The exchange ratio for the merger consideration is fixed, and there will be no adjustment to the merger consideration for changes in the market price of Energy Transfer common units or our common units prior to the completion of the merger. If the merger is completed, there will be a time lapse between the date of signing the merger agreement and the date on which our unitholders who are entitled to receive the merger consideration actually receive the merger consideration. The market value of Energy Transfer's common units may fluctuate during this period as a result of a variety of factors, including general market and economic conditions, changes in Energy Transfer's businesses, operations and prospects and regulatory considerations. Such factors are difficult to predict and in many cases may be beyond our and Energy Transfer's control. The actual value of any merger consideration received by our unitholders upon the completion of the merger will depend on the market value of the common units of Energy Transfer at that time. This market value may differ, possibly materially, from the

market value of Energy Transfer's common units at the time the merger agreement was entered into or at any other time. Our unitholders should obtain current quotations for Energy Transfer's common units and for our common units.

The merger may not be completed and the merger agreement may be terminated in accordance with its terms.

The merger is subject to a number of conditions that must be satisfied or waived prior to the completion of the merger, including (i) the receipt of the required approvals from our unitholders, (ii) the expiration or termination of the waiting period under the Hart-Scott-Rodino Act, (iii) the absence of any governmental order or law that prohibits or makes illegal the consummation of the merger, (iv) Energy Transfer common units issuable in connection with the merger having been authorized for listing on the New York Stock Exchange, subject to official notice of issuance and (v) Energy Transfer's registration statement on Form S-4 having been declared effective by the SEC under the Securities Act. The obligation of each party to consummate the merger is also conditioned upon the other party's representations and warranties being true and correct (subject to certain materiality exceptions) and the other party having performed in all material respects its obligations under the merger agreement. Our obligation to consummate the merger is further conditioned upon the receipt of a customary tax opinion of counsel that for U.S. federal income tax purposes, subject to certain exceptions, (i) we should not recognize any income or gain as a result of the merger and (ii) no gain or loss should be recognized by holders of our common units or Series A Preferred Units as a result of the merger. These conditions to the completion of the merger may not be satisfied or waived in a timely manner or at all, and, accordingly, the merger may be delayed or may not be completed.

Moreover, if the merger is not completed by November 30, 2021, either Energy Transfer or we may choose not to proceed with the Energy Transfer merger, and the parties can mutually decide to terminate the merger agreement at any time, before or after approval by the Partnership's common unitholders. In addition, Energy Transfer and we may elect to terminate the merger agreement in certain other circumstances as further detailed in the merger agreement.

The merger agreement limits our ability to pursue alternatives to the merger.

The merger agreement contains provisions that may discourage a third party from submitting a competing proposal that might result in greater value to our unitholders than the merger, or may result in a potential competing acquirer proposing to pay a lower per unit price to acquire us than it might otherwise have proposed to pay. These provisions include covenants not to solicit, initiate or knowingly encourage or facilitate proposals relating to alternative transactions or, subject to certain exceptions, enter into discussions concerning or provide any non-public information in connection with alternative transactions.

Failure to complete the merger could negatively impact the price of our common units, as well as our future businesses and financial results.

The merger agreement contains a number of conditions that must be satisfied or waived prior to the completion of the merger. There can be no assurance that all of the conditions to the completion of the merger will be so satisfied or waived. If these conditions are not satisfied or waived, we will be unable to complete the merger.

If the merger is not completed for any reason, including the failure to receive the required approval of holders of our common units, our future businesses and financial results may be adversely affected, including as follows:

- we may experience negative reactions from the financial markets, including negative impacts on the market price of our common units;
- the manner in which customers, vendors, business partners and other third parties perceive us may be negatively impacted, which in turn could affect our marketing operations or our ability to compete for new business or obtain renewals in the marketplace more broadly;
- we will still be required to pay certain significant costs relating to the merger, such as legal, accounting, financial advisor and printing fees;
- we may experience negative reactions from employees; and
- we will have expended time and resources that could otherwise have been spent on our existing businesses and the pursuit of other opportunities that could have been beneficial to the Partnership.

In addition to the above risks, if the merger agreement is terminated and the Board of Directors seeks an alternative transaction, our unitholders cannot be certain that we will be able to find a party willing to engage in a transaction on more attractive terms than the merger. If the merger agreement is terminated under specified circumstances, we may be required to pay Energy Transfer a termination fee.

We will be subject to business uncertainties while the merger is pending, which could adversely affect our businesses.

Uncertainties about the effect of the merger on employees and customers may have an adverse effect on us. These uncertainties may impair our ability to attract, retain and motivate key personnel until the merger is completed and for a period of time thereafter and could cause customers and others that deal with us to seek to change their existing business relationships with us. Employee retention may be particularly challenging during the pendency of the merger, as employees may experience uncertainty about their roles with Energy Transfer following the merger. In addition, the merger agreement restricts us from entering into certain corporate transactions and taking other specified actions without the consent of Energy Transfer, and generally requires us to continue our operations in the ordinary course, until completion of the merger. These restrictions may prevent us from pursuing attractive business opportunities that may arise prior to the completion of the merger.

The common units representing limited partner interests in Energy Transfer to be received by our common unitholders upon completion of the merger will have different rights than our common units.

Upon completion of the merger, our unitholders will no longer be unitholders of the Partnership. Instead, our former unitholders will become Energy Transfer unitholders and while their rights as Energy Transfer unitholders will continue to be governed by the laws of the state of Delaware, their rights will be subject to and governed by the terms of the Energy Transfer Certificate of Limited Partnership, as amended, and the Third Amended and Restated Agreement of Limited Partnership of Energy Transfer, as amended. The laws of the state of Delaware and terms of the Energy Transfer certificate of limited partnership and the Energy Transfer Third Amended and Restated Agreement of Limited Partnership are in some respects different than the terms of our Certificate of Limited Partnership and our Partnership Agreement, which currently govern the rights of our unitholders.

Completion of the merger may trigger change in control or other provisions in certain agreements to which we are a party.

The completion of the merger may trigger change in control or other provisions in certain agreements to which we are a party. If we are unable to negotiate waivers of those provisions, the counterparties may exercise their rights and remedies under the agreements, potentially terminating the agreements, or seeking monetary damages. Even if we are able to negotiate waivers, the counterparties may require a fee for such waivers or seek to renegotiate the agreements on terms less favorable to us.

We will incur significant transaction and merger-related costs in connection with the merger, which may be in excess of those anticipated by us.

We have incurred and expect to continue to incur a number of non-recurring costs associated with negotiating and completing the merger, combining the operations of the two partnerships and achieving desired synergies. These fees and costs have been, and will continue to be, substantial. The substantial majority of non-recurring expenses will consist of transaction costs related to the merger and include, among others, employee retention costs, fees paid to financial, legal and accounting advisors, severance and benefit costs and filing fees. Many of these costs will be borne by us even if the merger is not completed.

We may be a target of securities class action and derivative lawsuits which could result in substantial costs and may delay or prevent the merger from being completed.

Securities class action lawsuits and derivative lawsuits are often brought against public companies that have entered into merger agreements. Even if the lawsuits are without merit, defending against these claims can result in substantial costs and divert management time and resources. An adverse judgment could result in monetary damages, which could have a negative impact on our liquidity and financial condition. Additionally, if a plaintiff is successful in obtaining an injunction prohibiting completion of the merger, then that injunction may delay or prevent the merger from being completed, which may adversely affect our business, financial position and results of operation. Currently, we are unaware of any securities class action lawsuits or derivative lawsuits having been filed in connection with the merger.

Customers

We depend on a small number of customers for a significant portion of our gathering and processing revenues and our transportation and storage revenues. The loss of, or reduction in volumes from, these customers could result in a decline in sales of our gathering and processing or transportation and storage services and adversely affect our financial position, results of operations and ability to make cash distributions to our unitholders.

For the year ended December 31, 2020, 61% of our natural gas gathered volumes were attributable to the affiliates of Continental, Vine, GeoSouthern, XTO and Marathon Oil and 46% of our transportation and storage service revenues were attributable to affiliates of CenterPoint Energy, Spire, Continental, OGE Energy, and AEP. The loss of any portion of the gathering, processing, transportation and storage systems serving any of these customers, the failure to extend existing contracts at their expiration or the extension or replacement of these contracts on less favorable terms, could adversely affect our financial position, results of operations and ability to make cash distributions to unitholders.

We are exposed to credit risks of our customers, and any material nonpayment or nonperformance by our customers could adversely affect our financial position, results of operations and ability to make cash distributions to unitholders.

Some of our customers may experience financial problems that could have a significant effect on their creditworthiness. Severe financial problems encountered by our customers could limit our ability to collect amounts owed to us, or to enforce performance of obligations under contractual arrangements. In addition, many of our customers finance their activities through cash flow from operations, the incurrence of debt or the issuance of equity. The combination of reduction of cash flow resulting from declines in commodity prices, a reduction in borrowing bases under reserve-based credit facilities and the lack of availability of debt or equity financing may result in a significant reduction of our customers' liquidity and limit their ability to make payment or perform on their obligations to us. For example, some of our customers have experienced significantly reduced liquidity as a result of the economic effects caused by the COVID-19 pandemic. Furthermore, some of our customers may be highly leveraged and subject to their own operating and regulatory risks, which increases the risk that they may default on their obligations to us. Financial problems experienced by our customers could result in the impairment of our assets, reduction of our operating cash flows and may also reduce or curtail their future use of our products and services, which could reduce our revenues.

Indebtedness; Financing

Our and our operating subsidiaries' debt levels may limit our and their flexibility in obtaining additional financing and in pursuing other business opportunities.

As of December 31, 2020, we had approximately \$4.0 billion of long-term debt outstanding, excluding the premiums, discounts and unamortized debt expense on senior notes. In addition, as of December 31, 2020, we had \$250 million outstanding under our commercial paper program. We have a \$1.75 billion Revolving Credit Facility for working capital, capital expenditures and other partnership purposes, including acquisitions, with no borrowings outstanding, of which approximately \$1.50 billion in borrowing capacity was undrawn as of December 31, 2020. As of January 29, 2021, we had \$204 million outstanding under our commercial paper program and \$1.54 billion of undrawn borrowing capacity under the Revolving Credit Facility. We have the ability to incur additional debt, subject to limitations in our credit facilities. The levels of our debt could have important consequences, including the following:

- the ability to obtain additional financing, if necessary, for working capital, capital expenditures, acquisitions or other purposes may be impaired or the financing may not be available on favorable terms, if at all;
- a portion of cash flows will be required to make interest payments on the debt, reducing the funds that would otherwise be available for operations, future business opportunities and distributions;
- · our debt level will make us more vulnerable to competitive pressures or a downturn in our business or the economy generally; and
- our debt level may limit our flexibility in responding to changing business and economic conditions.

For a further discussion of the impact of the limitations in our credit facilities, see Item 7. "Management's Discussion and Analysis of Financial Condition and Results of Operations—Liquidity and Capital Resources."

Our and our operating subsidiaries' ability to service our and their debt will depend upon, among other things, their future financial and operating performance, which will be affected by prevailing economic conditions, commodity prices and financial, business, regulatory and other factors, some of which are beyond our and their control. If operating results are not sufficient to service our or our operating subsidiaries' current or future indebtedness, we and they may be forced to take actions

such as reducing distributions, reducing or delaying business activities, acquisitions, investments or capital expenditures, selling assets, restructuring or refinancing debt, or seeking additional equity capital. These actions may not be affected on satisfactory terms, or at all. Please see Item 7. "Management's Discussion and Analysis of Financial Condition and Results of Operations—Liquidity and Capital Resources."

Our credit facilities contain operating and financial restrictions, including covenants and restrictions that may be affected by events beyond our control, which could adversely affect our financial condition, results of operations and ability to make cash distributions to our unitholders.

Our credit facilities contain customary covenants that, among other things, limit our ability to:

- permit our subsidiaries to incur or guarantee additional debt;
- incur or permit to exist certain liens on assets;
- dispose of assets;
- merge or consolidate with another company or engage in a change of control;
- enter into transactions with affiliates on non-arm's length terms; and
- · change the nature of our business.

Our credit facilities also require us to maintain certain financial ratios. Our ability to meet those financial ratios can be affected by events beyond our control, and we cannot assure you that we will meet those ratios. In addition, our credit facilities contain events of default customary for agreements of this nature.

Our ability to comply with the covenants and restrictions contained in our credit facilities may be affected by events beyond our control, including prevailing economic, financial and industry conditions. If market or other economic conditions deteriorate, our ability to comply with these covenants may be impaired. If we violate any of the restrictions, covenants, ratios or tests in our credit facilities, a significant portion of our indebtedness may become immediately due and payable. In addition, our lenders' commitments to make further loans to us under the Revolving Credit Facility may be suspended or terminated. We might not have, or be able to obtain, sufficient funds to make these accelerated payments. Please see Item 7. "Management's Discussion and Analysis of Financial Condition and Results of Operations—Liquidity and Capital Resources."

Any reductions in our credit ratings could increase our financing costs and the cost of maintaining certain contractual relationships.

We cannot assure you that our credit ratings will remain in effect for any given period of time or that a rating will not be lowered or withdrawn entirely by a rating agency if, in its judgment, circumstances warrant. If any of our credit ratings are below investment grade, we may have higher future borrowing costs and we or our subsidiaries may be required to post cash collateral or letters of credit under certain contractual agreements. If cash collateral requirements were to occur at a time when we were experiencing significant working capital requirements or otherwise lacked liquidity, our financial position, results of operations and ability to make cash distributions to unitholders could be adversely affected.

An increase in interest rates could adversely impact the price of our common units, our ability to issue equity or incur debt for acquisitions or other purposes and our ability to make cash distributions at our intended levels.

Interest rates on future credit facilities and debt offerings could be higher than current levels, causing our financing costs to increase accordingly. As with other yield-oriented securities, the market price of our common units is impacted by the level of our cash distributions and implied distribution yield. The distribution yield is often used by investors to compare and rank related yield-oriented securities for investment decision purposes. Therefore, changes in interest rates may affect the yield requirements of investors who invest in our units, and a rising interest rate environment could have an adverse impact on the price of our common units, our ability to issue additional equity to make acquisitions or for other purposes, our financial position, results of operations and our ability to make cash distributions at our intended levels.

Capital Projects and Future Growth

We may not be able to recover the costs of our substantial planned investment in capital improvements and additions, and the actual cost of such improvements and additions may be significantly higher than we anticipate.

Our business plan calls for investment in capital improvements and additions. The construction of additions or modifications to our existing systems, and the construction of new midstream assets, involves numerous regulatory, environmental, political and legal uncertainties, many of which are beyond our control and may require the expenditure of significant amounts of capital, which may exceed our estimates. These projects may not be completed at the planned cost, on schedule or at all. The construction of new pipeline, gathering, treating, processing, compression or other facilities is subject to construction cost overruns due to labor costs, costs and availability of equipment and materials such as steel, labor shortages or weather or other delays, inflation or other factors, which could be material. In addition, the construction of these facilities is typically subject to the receipt of approvals and permits from various regulatory agencies. Those agencies may not approve the projects in a timely manner, if at all, or may impose restrictions or conditions on the projects that could potentially prevent a project from proceeding, lengthen its expected completion schedule and/or increase its anticipated cost. Moreover, our revenues and cash flows may not increase immediately upon the expenditure of funds on a particular project. For instance, if we expand an existing pipeline or construct a new pipeline, the construction may occur over an extended period of time, and we may not receive any material increases in revenues or cash flows until the project is completed. In addition, we may construct facilities to capture anticipated future growth in production in a region in which such growth does not materialize. As a result, the new facilities may not be able to achieve our expected investment return, which could adversely affect our financial position, results of operations and ability to make cash distributions to unitholders.

In connection with our capital investments, we may estimate, or engage a third party to estimate, potential reserves in areas to be developed prior to constructing facilities in those areas. To the extent we rely on estimates of future production in deciding to construct additions to our systems, those estimates may prove to be inaccurate either in volume or timing due to numerous uncertainties inherent in estimating future production. In addition, the construction of additions to existing gathering and transportation assets may require new rights-of-way prior to construction. Those rights-of-way to connect new natural gas supplies to existing gathering lines may be unavailable and we may not be able to capitalize on attractive expansion opportunities. Additionally, it may become more expensive to obtain new rights-of-way or to renew existing rights-of-way. If the cost of renewing or obtaining new rights-of-way increases, our financial position, results of operations and ability to make cash distributions to unitholders could be adversely affected.

Our ability to grow is dependent in part on our ability to access external financing sources on acceptable terms.

Our operating subsidiaries distribute all of their available cash to us, and we distribute all of our available cash to our unitholders. As a result, we and our operating subsidiaries rely significantly upon external financing sources, including commercial bank borrowings and the issuance of debt and equity securities, to fund acquisitions and expansion capital expenditures. To the extent we or our operating subsidiaries are unable to finance growth externally or through internally generated cash flows, our and our operating subsidiaries' cash distribution policy may significantly impair our and our operating subsidiaries' ability to grow. In addition, because we and our operating subsidiaries distribute all available cash, our and our operating subsidiaries' growth may not be as fast as businesses that reinvest their available cash to expand ongoing operations. For further information related to distributions of available cash, please see Item 7. "Management's Discussion and Analysis of Financial Condition and Results of Operations."

To the extent we issue additional units in connection with any acquisitions or expansion capital expenditures, the payment of distributions on those additional units may increase the risk that we will be unable to maintain or increase our per unit distribution level, which in turn may impact the available cash that we have to distribute on each unit. There are no limitations in our Partnership Agreement on our ability to issue additional units, including units ranking senior to the common units. The incurrence of additional commercial borrowings or other debt by us or our operating subsidiaries to finance our growth strategy would result in increased interest expense, which in turn may negatively impact the available cash that our operating subsidiaries have to distribute to us, and that we have to distribute to our unitholders.

We depend in part on access to the capital markets and other external financing sources to fund our expansion capital expenditures, although we have also increasingly relied on cash flow generated from our operations to fund our expansion capital expenditures. Historically, unit prices of midstream master limited partnerships have experienced periods of volatility. In addition, because our common units are yield-based securities, rising market interest rates could impact the relative attractiveness of our common units to investors. As a result of capital market volatility, we may be unable to issue equity or debt on satisfactory terms, or at all, which may limit our ability to expand our operations or make future acquisitions.

Our merger and acquisition activities may not be successful or may result in completed acquisitions that do not perform as anticipated, which could adversely affect our financial position, results of operations or future growth.

From time to time, we have made, and we intend to continue to make, acquisitions of businesses and assets. Such acquisitions involve substantial risks, including the following:

- acquired businesses or assets may not produce revenues, earnings or cash flow at anticipated levels;
- · acquired businesses or assets could have environmental, permitting or other problems for which contractual protections prove inadequate;
- we may assume liabilities that were not disclosed to us, that exceed our estimates, or for which our rights to indemnification from the seller are limited;
- we may be unable to integrate acquired businesses successfully and realize anticipated economic, operational and other benefits in a timely manner, which could result in substantial costs and delays or other operational, technical or financial problems; and
- acquisitions, or the pursuit of acquisitions, could disrupt our ongoing businesses, distract management, divert resources and make it difficult to maintain our current business standards, controls and procedures.

In addition, our growth strategy includes, in part, the ability to make acquisitions on economically acceptable terms. If we are unable to make acquisitions or if our acquisitions do not perform as anticipated, our future growth may be adversely affected.

Environmental and Regulatory Matters

We may be unable to obtain or renew permits necessary for our operations, which could inhibit our ability to do business.

Performance of our operations require that we obtain and maintain a number of federal and state permits, licenses and approvals with terms and conditions containing a significant number of prescriptive limits and performance standards in order to operate. All of these permits, licenses, approval limits and standards require a significant amount of monitoring, record keeping and reporting in order to demonstrate compliance with the underlying permit, license, approval limit or standard. Noncompliance or incomplete documentation of our compliance status may result in the imposition of fines, penalties and injunctive relief. A decision by a government agency to deny or delay the issuance of a new or existing material permit or other approval, or to revoke or substantially modify an existing permit or other approval, could adversely affect our ability to initiate or continue operations at the affected location or facility and on our financial condition, results of operations and ability to make cash distributions to unitholders. For example, in April 2020, the federal district court for the District of Montana issued an order vacating NWP 12, which authorizes pipeline crossings of streams and wetlands. Subsequent proceedings limited this order to the Keystone XL pipeline, which is not related to our operations. Pending appeal of the court's decision, the Corps has published a proposal to reissue its existing Nationwide Permits and associated general conditions and definitions, with certain modifications, including to NWP 12. While the full extent and impact of the court's action, as well as the proposed NWP 12 re-issuance, is unclear at this time, a disruption in our ability to obtain coverage under NWP 12 or other general permits may result in increased costs and project delays if we are required to seek individual permits from the Corps.

Additionally, in order to obtain permits and renewals of permits and other approvals in the future, we may be required to prepare and present data to governmental authorities pertaining to the potential adverse impact that any proposed pipeline or processing-related activities may have on the environment, individually or in the aggregate, including on public and American Indian tribal lands. Certain approval procedures may require preparation of archaeological surveys, wetland delineations, endangered species surveys and other studies to assess the environmental impact of new sites or the expansion of existing sites. Compliance with these regulatory requirements may be expensive and may significantly lengthen the time required to prepare applications and to receive authorizations and consequently could disrupt our project construction schedules.

Our operations may be impacted by certain indigenous rights protections.

Parts of our operations cross land that has historically been apportioned to various Native American tribes, who may exercise significant jurisdiction and sovereignty over their lands. Our operations may be impacted to the extent these tribal governments are found to have and choose to act upon such jurisdiction over lands where we operate. For example, a U.S. Supreme Court ruling in 2020 found that the Muscogee (Creek) Nation reservation in Eastern Oklahoma has not been disestablished, and subsequent court rulings applying this precedent have found similarly for other reservations. This ruling could lead to some confusion as to which agencies have authority to regulate activities in this area of Oklahoma. Please see

Item 7. "Management's Discussion and Analysis of Financial Condition and Results of Operations—Results of Operations—Trends and Uncertainties Affecting Results of Operations."

Costs of compliance with existing environmental laws and regulations are significant, and the cost of compliance with future environmental laws and regulations may adversely affect our financial position, results of operations and ability to make cash distributions to unitholders.

We are subject to extensive federal, state and local environmental statutes, rules and regulations relating to air quality, water quality, waste management, wildlife conservation, natural resources and health and safety that could, among other things, delay or increase our costs of construction, restrict or limit the output of certain facilities and/or require additional pollution control equipment and otherwise increase costs. For instance, in May 2016, the EPA issued final NSPS, known as subpart OOOOa, governing methane emissions imposing more stringent controls on methane and volatile organic compounds emissions at new and modified oil and natural gas production, processing, storage, and transmission facilities. These rules have required changes to our operations, including the installation of new equipment to control emissions. In September 2020, the EPA finalized amendments to the 2016 standards that, removed the transmission and storage segments from the oil and natural gas source category and rescinded the methane-specific requirements for production and processing facilities. However, several lawsuits have been filed challenging these amendments, and on January 20, 2021, President Biden signed an executive order calling for the suspension, revision, or recission of the September 2020 rule and the reinstatement or issuance of standards for new, modified, and existing oil and gas operations, including the transmission and storage segments. As a result of the foregoing, we cannot predict the scope of any final methane regulatory requirements or the cost to comply with such requirements. However, several states are pursuing similar measures to regulate emissions of methane from new and existing sources. There are significant capital, operating and other costs associated with compliance with these environmental statutes, rules and regulations. Future federal and state regulations relating to our gathering and processing, transmission, and storage operations remain a possibility and could result in increased compliance costs on our operations. Furthermore, if new or more stringent federal, state or local legal restrictions are adopted in areas where our crude oil and natural gas exploration and production customers operate, they could incur potentially significant added costs to comply with such requirements, experience delays or curtailment in the pursuit of exploration, development, or production activities, and perhaps even be precluded from drilling wells, some or all of which could adversely affect demand for our services to those customers.

There is inherent risk of the incurrence of environmental costs and liabilities in our operations due to our handling of natural gas, NGLs, crude oil, and produced water, as well as air emissions related to our operations and historical industry operations and waste disposal practices. These matters are subject to stringent and complex federal, state and local laws and regulations governing environmental protection, including the discharge of materials into the environment and the protection of plants, wildlife, and natural and cultural resources. These laws and regulations can restrict or impact our business activities in many ways, such as restricting the way we can handle or dispose of wastes or requiring remedial action to mitigate pollution conditions that may be caused by our operations or that are attributable to former operators. Joint and several strict liability may be incurred, without regard to fault, under certain of these environmental laws and regulations in connection with discharges or releases of wastes on, under or from our properties and facilities, many of which have been used for midstream activities for a number of years, oftentimes by third parties not under our control. Private parties, including the owners of the properties through which our gathering and transportation systems pass and facilities where our wastes are taken for reclamation or disposal, may also have the right to pursue legal actions to enforce compliance, as well as to seek damages for non-compliance, with environmental laws and regulations or for personal injury or property damage. For example, an accidental release from one of our pipelines could subject us to substantial liabilities arising from environmental cleanup and restoration costs, claims made by neighboring landowners and other third parties for personal injury and property damage and fines or penalties for related violations of environmental laws or regulations. We may be unable to recover these costs from insurance. Moreover, the possibility exists that stricter laws, regulations or enforcement policies could significantly increase compliance costs and the cost of any remediation that may become necessary. Further, stricter requirements could negatively impact our customers' production and operations, resulting in less demand for our services.

Increased regulation of hydraulic fracturing and wastewater injection wells could result in reductions or delays in natural gas and crude oil production by our customers, which could adversely affect our financial position, results of operations and ability to make cash distributions to unitholders.

Hydraulic fracturing is a common practice that is used by many of our customers to stimulate production of natural gas and crude oil from dense subsurface rock formations. The hydraulic fracturing process involves the injection of water, sand, and chemicals under pressure into targeted subsurface formations to fracture the surrounding rock and stimulate production. Hydraulic fracturing typically is regulated by state oil and natural gas commissions. In addition, certain federal agencies have proposed additional laws and regulations to more closely regulate the hydraulic fracturing process. The EPA has also issued regulations and guidance for hydraulic fracturing operations under several statutes.

Some states have adopted, and other states have considered adopting, legal requirements that could impose more stringent permitting, public disclosure or well construction requirements on hydraulic fracturing activities. Local government also may seek to adopt ordinances within their jurisdictions regulating the time, place and manner of drilling activities in general or hydraulic fracturing activities in particular, in some cases banning hydraulic fracturing entirely. If new or more stringent federal, state or local legal restrictions relating to the hydraulic fracturing process are adopted in areas where our oil and natural gas exploration and production customers operate, they could incur potentially significant added costs to comply with such requirements, experience delays or curtailment in the pursuit of exploration, development, or production activities, and perhaps even be precluded from drilling wells, some or all of which activities could adversely affect demand for our services to those customers.

State and federal regulatory agencies have also focused on a possible connection between the operation of injection wells used for oil and gas waste disposal and seismic activity. Similar concerns have been raised that hydraulic fracturing may also contribute to seismic activity. When caused by human activity, such events are called induced seismicity. Some state regulatory agencies have adopted their regulations or issued orders to address induced seismicity. For example, the OCC has implemented volume reduction plans, and at times required shut-ins, for disposal wells injecting wastewater from oil and gas operations into the Arbuckle formation. Certain environmental and other groups have also suggested that additional federal, state and local laws and regulations may be needed to more closely regulate the hydraulic fracturing process. We cannot predict whether additional federal, state or local laws or regulations applicable to hydraulic fracturing will be enacted in the future and, if so, what actions any such laws or regulations would require or prohibit. Increased regulation and attention given to induced seismicity could lead to greater opposition to, and litigation concerning, oil and gas activities utilizing hydraulic fracturing or injection wells for waste disposal. Additional legislation or regulation could also lead to operational delays or increased operating costs for our customers, which in turn could reduce the demand for our services.

Other governmental agencies, including the U.S. Department of Energy, have evaluated or are evaluating various other aspects of hydraulic fracturing. These ongoing or proposed studies, depending on their degree of pursuit and any meaningful results obtained, could spur initiatives to further regulate hydraulic fracturing or other regulatory mechanisms.

Our and our customers' operations are subject to a series of risks arising out of the threat of climate change that could result in increased operating costs, adversely impact our results of operations and ability to make cash distributions to unitholders, limit the areas in which oil and natural gas production may occur, and reduce demand for the products and services we provide.

The threat of climate change continues to attract considerable attention in the United States and in foreign countries. Numerous proposals have been made and could continue to be made at the international, national, regional and state levels of government to monitor and limit existing emissions of GHGs as well as to restrict or eliminate such future emissions. As a result, our operations as well as the operations of our crude oil and natural gas exploration and production customers are subject to a series of regulatory, political, litigation, and financial risks associated with the production and processing of fossil fuels and emission of GHGs.

In the United States, no comprehensive climate change legislation has been implemented at the federal level. However, following the U.S. Supreme Court finding that GHG emissions constitute a pollutant under the CAA, the EPA has adopted regulations that, among other things, establish construction and operating permit reviews for GHG emissions from certain large stationary sources, require the monitoring and annual reporting of GHG emissions from certain petroleum and natural gas system sources in the United States, and together with the DOT, implement GHG emissions limits on vehicles manufactured for operation in the United States. The regulation of methane from oil and gas facilities has been subject to uncertainty in recent years. For more information, see Item 1A. "Risk Factors—Costs of compliance with existing environmental laws and regulations are significant, and the cost of compliance with future environmental laws and regulations may adversely affect our financial position, results of operations and ability to make cash distributions to unitholders." Additionally, various states and groups of states have adopted or are considering adopting legislation, regulations or other regulatory initiatives that are focused on such areas as GHG cap and trade programs, carbon taxes, reporting and tracking programs, and restriction of emissions. Internationally, the United Nations-sponsored "Paris Agreement" requires member states to individually determine and submit non-binding emissions reduction targets every five years after 2020. Although the United States had withdrawn from the Paris Agreement, on January 20, 2021, President Biden signed executive orders recommitting the United States to the agreement and calling on the federal government to begin formulating the United States' nationally determined emissions reduction targets under the agreement.

Governmental, scientific, and public concern over the threat of climate change arising from GHG emissions has resulted in increasing political risks in the United States, including climate change related pledges made by certain candidates recently

elected to public office. These have included promises to limit emissions and curtail the production of oil and gas, such as through the cessation of leasing public land for hydrocarbon development. For example, on January 27, 2021, President Biden issued an executive order that commits to substantial action on climate change, calling for, among other things, the increased use of zero-emissions vehicles by the federal government, the elimination of subsidies provided to the fossil fuel industry, and increased emphasis on climate-related risk across governmental agencies and economic sectors. Separately, on January 20, 2021, the Acting Secretary of the U.S. Department of the Interior issued an order that, among other things, imposed a temporary suspension on the issuance of fossil fuel authorizations, including leases and permits, on federal lands. Although the order says it does not limit existing operations under valid leases, on January 27, 2021, President Biden signed an executive order suspending new oil and gas leasing on federal lands, pending completion of a review of the federal government's oil and gas permitting and leasing practices. Other actions that could be pursued by the Biden Administration may include the imposition of more restrictive requirements for the establishment of pipeline infrastructure or the permitting of LNG export facilities. Litigation risks are also increasing, as a number of cities and other local governments have sought to bring suit against the largest oil and natural gas companies in state or federal court, alleging, among other things, that such companies created public nuisances by producing fuels that contributed to climate change. Suits have also been brought against such companies under shareholder and consumer production laws, alleging that the companies have been aware of the adverse effects of climate change but failed to adequately disclose those impacts.

There are also increasing financial risks for fossil fuel producers as shareholders currently invested in fossil-fuel energy companies may elect in the future to shift some or all of their investments into other related sectors. Institutional lenders who provide financing to fossil-fuel energy companies also have become more attentive to sustainable lending practices and some of them may elect not to provide funding for fossil fuel energy companies. There is also a risk that financial institutions will be required to adopt policies that have the effect of reducing the funding provided to the fossil fuel sector. Recently, the Federal Reserve announced that it has applied to join the Network for Greening the Financial System, a consortium of financial regulators focused on addressing climate-related risks in the financial sector. A material reduction in the capital available to the fossil fuel industry could make it more difficult to secure funding for exploration, development, production, transportation and processing activities, which could result in decreased demand for our services.

The adoption and implementation of new or more stringent international, federal or state legislation, regulations or other regulatory initiatives that impose more stringent standards for GHG emissions from the oil and natural gas sector or otherwise restrict the areas in which this sector may produce oil and natural gas or generate GHG emissions could result in increased costs of compliance or costs of consuming, and thereby reduce demand for, oil and natural gas, which could reduce demand for our services and products. Additionally, political, litigation and financial risks may result in our oil and natural gas customers restricting or canceling production activities, incurring liability for infrastructure damages as a result of climatic changes, or impairing their ability to continue to operate in an economic manner, which also could reduce demand for our services and products. One or more of these developments could have a material adverse effect on our business, financial condition, results of operations and ability to make cash distributions to unitholders.

Finally, many scientists have concluded that increasing concentrations of GHGs in the Earth's atmosphere may produce climate changes that have significant physical effects, such as increased frequency and severity of storms, floods and other climatic events. If any such effects were to occur, they could adversely affect our results of operations and ability to make cash distributions to unitholders. In addition, while our consideration of changing weather conditions and inclusion of safety factors in design covers the uncertainties that climate change and other events may potentially introduce, our ability to mitigate the adverse impacts of these events depends in part on the effectiveness of our facilities and our disaster preparedness and response and business continuity planning, which may not have considered or be prepared for every eventuality.

Our operations are subject to extensive regulation by federal regulatory authorities. Changes or additional regulatory measures adopted by such authorities could adversely affect our financial position, results of operations and ability to make cash distributions to unitholders.

The rates charged by several of our pipeline systems, including for interstate gas transportation service provided by our intrastate pipelines, are regulated by FERC. FERC and state regulatory agencies also regulate other terms and conditions of the services we may offer. If one of these regulatory agencies, on its own initiative or due to challenges by third parties, were to lower our tariff rates or deny any rate increase or other material changes to the types, or terms and conditions, of service we might propose or offer, the profitability of our pipeline businesses could suffer. If we were permitted to raise our tariff rates for a particular pipeline, there might be significant delay between the time the tariff rate increase is approved and the time that the rate increase actually goes into effect, which could also limit our profitability. Furthermore, competition from other transportation and storage systems may prevent us from raising our tariff rates even if regulatory agencies permit us to do so. The regulatory agencies that regulate our systems periodically implement new rules, regulations and terms and conditions of

services subject to their jurisdiction. New initiatives or orders may adversely affect the rates charged for our services or otherwise adversely affect our financial position, results of operations and ability to make cash distributions to our unitholders.

Our natural gas interstate pipelines are regulated by FERC under the Natural Gas Act of 1938, or NGA, the Natural Gas Policy Act of 1978, or NGPA, and the Energy Policy Act of 2005 (EPAct of 2005). Generally, FERC's authority over interstate natural gas transportation extends to:

- rates, operating terms, conditions of service and service contracts;
- certification and construction of new facilities;
- extension or abandonment of services and facilities or expansion of existing facilities;
- maintenance of accounts and records;
- acquisition and disposition of facilities;
- initiation and discontinuation of services;
- · depreciation and amortization policies;
- conduct and relationship with certain affiliates;
- · market manipulation in connection with interstate sales, purchases or natural gas transportation; and
- · various other matters.

Should we fail to comply with all applicable FERC-administered statutes, rules, regulations and orders, we could be subject to substantial penalties and fines. Under the EPAct of 2005, FERC has civil penalty authority under the NGA and the NGPA to impose penalties for current violations of up to approximately \$1.31 million per day for each violation as well as possible criminal penalties.

FERC's jurisdiction extends to the certification and construction of interstate transportation and storage facilities, including, but not limited to expansions, lateral and other facilities and abandonment of facilities and services. Prior to commencing construction of significant new interstate transportation and storage facilities, an interstate pipeline must obtain a certificate authorizing the construction, or an order amending its existing certificate, from FERC. Certain minor expansions are authorized by blanket certificates that FERC has issued by rule. Typically, a significant expansion project requires review by a number of governmental agencies, including state and local agencies, whose cooperation is important in completing the regulatory process on schedule. Any failure by an agency to issue sufficient authorizations or permits in a timely manner for one or more of these projects may mean that we will not be able to pursue these projects or that they will be constructed in a manner or with capital requirements that we did not anticipate. Our inability to obtain sufficient permits and authorizations in a timely manner could materially and negatively impact the additional revenues expected from these projects.

FERC conducts audits to verify compliance with FERC's regulations and the terms of its orders, including whether the websites of interstate pipelines accurately provide information on the operations and availability of services. FERC's regulations require uniform terms and conditions for service, as set forth in agreements for transportation and storage services executed between interstate pipelines and their customers. These service agreements are required to conform, in all material respects, with the standard form of service agreements set forth in the pipeline's FERC-approved tariff. Non-conforming agreements must be filed with, and accepted by, FERC. In the event that FERC finds that an agreement, in whole or part, is materially non-conforming, it could reject the agreement or require us to seek modification, or alternatively require us to modify our tariff so that the non-conforming provisions are generally available to all customers.

The rates, terms and conditions for transporting natural gas in interstate commerce on certain of our intrastate pipelines and for services offered at certain of our storage facilities are subject to the jurisdiction of FERC under Section 311 of the NGPA. Rates to provide such interstate transportation service must be "fair and equitable" under the NGPA and are subject to review, refund with interest if found not to be fair and equitable, and approval by FERC at least once every five years.

Our crude oil gathering systems in the Williston Basin are subject to common carrier regulation by FERC under the Interstate Commerce Act, or ICA. The ICA requires that we maintain tariffs on file with FERC setting forth the rates we charge for providing transportation services, as well as the rules and regulations governing such services. The ICA also requires, among other things, that our rates must be "just and reasonable" and that we provide service in a manner that is nondiscriminatory. Shippers on our FERC-regulated crude oil gathering systems may protest our tariff filings, file complaints against our existing rates, or FERC can investigate our rates on its own initiative. If FERC finds that our existing or proposed rates are unjust and unreasonable, it could deny requested rate increases or could order us to reduce our rates and could require the payment of reparations to complaining shippers for up to two years prior to the complaint.

Our operations may also be subject to regulation by state and local regulatory authorities. Changes or additional regulatory measures adopted by such authorities could adversely affect our financial position, results of operations and ability to make cash distributions to unitholders.

Our pipeline operations that are not regulated by FERC may be subject to state and local regulation applicable to intrastate natural and transportation services. State and local regulations generally focus on safety, environmental and, in some circumstances, prohibition of undue discrimination among shippers. Additional rules and legislation pertaining to these matters are considered and, in some instances, adopted from time to time. We cannot predict what effect, if any, such changes might have on our operations, but we could be required to incur additional capital expenditures and increased costs depending on future legislative and regulatory changes. Other state and local regulations also may affect our business. Any such state or local regulation could have an adverse effect on our business and our financial position, results of operations and ability to make cash distributions to unitholders. For more information, please read Item 1, "Business—Regulatory Compliance."

A change in the jurisdictional characterization of some of our assets by federal, state or local regulatory agencies or a change in policy by those agencies may result in increased regulation of our assets, which may cause our revenues to decline and operating expenses to increase.

Our natural gas gathering and intrastate transportation systems are generally exempt from the jurisdiction of FERC under the NGA, and our crude oil gathering system in the Anadarko Basin is generally exempt from the jurisdiction of FERC under the ICA. Nevertheless, FERC regulation may indirectly impact these businesses and the markets for products derived from these businesses. FERC's policies and practices across the range of its oil and natural gas regulatory activities, including, for example, its policies on interstate open access transportation, ratemaking, capacity release, and market center promotion may indirectly affect intrastate markets. In recent years, FERC has pursued pro-competitive policies in its regulation of interstate oil and natural gas pipelines. However, we cannot assure you that FERC will continue to pursue this approach as it considers matters such as pipeline rates and rules and policies that may indirectly affect the intrastate natural gas transportation business. Although FERC has not made a formal determination with respect to all of our facilities we consider to be engaged in natural gas gathering or a formal determination with respect to our facilities that we consider to be engaged in intrastate crude oil gathering, management believes that our natural gas gathering facilities meet the traditional tests that FERC has used to determine that a pipeline is a natural gas gathering pipeline and our intrastate crude oil gathering facilities meet the traditional tests that FERC has used to determine that a pipeline is not engaged in interstate crude oil transportation. The distinction between FERC-regulated facilities, however, has been the subject of substantial litigation, and FERC determines whether facilities are subject to regulation under the NGA or the ICA on a case-by-case basis, so the classification and regulation of our facilities is subject to change based on future determinations by FERC, the courts or Congress. If FERC were to consider the status of an individual facility and determine that the facility and/or services provided by it are not exempt from FERC regulation, the rates for, and terms and conditions of, services provided by such facility would be subject to regulation by FERC. Such regulation could decrease revenue, increase operating costs, and, depending upon the facility in question, could adversely affect our financial condition, results of operations and ability to make cash distributions to our unitholders. In addition, if any of our facilities were found to have provided services or otherwise operated in violation of the NGA, NGPA or ICA, this could result in the imposition of substantial civil penalties, as well as a requirement to disgorge revenues collected for such services in excess of the maximum rates established by FERC.

Natural gas gathering and intrastate crude oil gathering may receive greater regulatory scrutiny at the state level; therefore, these operations could be adversely affected should they become subject to the application of state regulation of rates and services. Our gathering operations could also be subject to safety and operational regulations relating to the design, construction, testing, operation, replacement and maintenance of gathering facilities. We cannot predict what effect, if any, such changes might have on our operations, but we could be required to incur additional capital expenditures and increased costs depending on future legislative and regulatory changes.

We may incur significant costs and liabilities resulting from compliance with pipeline safety laws and regulations, pipeline integrity and other similar programs and related repairs.

Certain of our pipeline operations are subject to pipeline safety laws and regulations. PHMSA regulates safety requirements for the design, construction, maintenance and operation of jurisdictional natural gas and hazardous liquids pipeline facilities. All of our interstate and intrastate natural gas transportation pipeline facilities are PHMSA jurisdictional and certain of our natural gas gathering, NGLs, and crude oil pipeline facilities are PHMSA jurisdictional. Among other things, these laws and regulations require pipeline operators to develop integrity management programs, including more frequent inspections and other measures for pipelines located in "high consequence areas." The regulations require operators, including us, to, among other things:

- perform ongoing assessments of pipeline integrity;
- develop a baseline plan to prioritize the assessment of a covered pipeline segment;
- identify and characterize applicable threats that could impact a high consequence area;
- improve data collection, integration, and analysis;
- · repair and remediate pipelines as necessary; and
- implement preventive and mitigating action.

Failure to comply with PHMSA or comparable state pipeline safety regulations could result in a number of consequences which may have an adverse effect on our operations. We incur significant costs associated with our compliance with existing PHMSA and comparable state pipeline regulations. We incurred maintenance capital expenditures and operation and maintenance expenses of \$66 million in 2020 and currently estimate that we will incur maintenance capital expenditures and operation and maintenance expenses of up to \$68 million in 2021 under our pipeline safety program, including costs related to integrity assessments and repairs, threat and risk analyses, implementing preventative and mitigative measures, and conducting activities to support MAOP or MOP. We may incur significant cost associated with repair, remediation, preventive and mitigation measures associated with our integrity management programs for pipelines that are not currently subject to regulation by PHMSA.

Changes to existing pipeline safety regulations may result in increased operating and compliance costs. For example, in October 2019, PHMSA published three final rules on pipeline safety that create or expand reporting, inspection, maintenance and other pipeline safety obligations. Please see Item 1. "Business—Safety and Health Regulation." While we have estimated the impact of these rules on our future costs of operations, actual costs to comply may be significantly higher.

PHMSA is working on two additional rules related to gas pipeline safety, though we cannot predict when they will be finalized. The rule entitled "Pipeline Safety: Safety of Gas Transmission Pipelines, Repair Criteria, Integrity Management Improvements, Cathodic Protection, Management of Change, and Other Related Amendments" is expected to adjust the repair criteria for pipelines in HCAs, create new criteria for pipelines in non-HCAs, and strengthen integrity management assessment requirements. The rule entitled "Safety of Gas Gathering Pipelines" is expected to require all gas gathering pipeline operators to report incidents and annual pipeline data and to extend regulatory safety requirements to certain gas gathering pipelines in rural areas. The adoption of these or other regulations requiring more comprehensive or stringent safety standards could require us to install new or modified safety controls, pursue new capital projects, or conduct maintenance programs on an accelerated basis, all of which could require us to incur increased and potentially significant operational costs.

Financial reform regulations under the Dodd-Frank Act could adversely affect our ability to use derivative instruments to hedge risks associated with our business.

At times, we may hedge all or a portion of our commodity risk and our interest rate risk. The federal government regulates the derivatives markets and entities, including businesses like ours, that participate in those markets through the Dodd-Frank Wall Street Reform and Consumer Protection Act, or the Dodd-Frank Act, which requires the Commodity Futures Trading Commission, or the CFTC, and the SEC to promulgate rules and regulations implementing the legislation. Under the CFTC's regulations, we are subject to reporting and recordkeeping obligations for transactions involving non-financial swap transactions. The CFTC initially adopted regulations to set position limits for certain futures and option contracts in the major energy markets and for swaps that are their economic equivalents, but these rules were successfully challenged in federal district court by the Securities Industry Financial Markets Association and the International Swaps and Derivatives Association and largely vacated by the court. In December 2013, the CFTC published a Notice of Proposed Rulemaking designed to implement new position limits regulation and in December 2016, the CFTC re-proposal position limits regulations. The ultimate form and timing of the implementation of the regulatory regime affecting commodity derivatives remains uncertain.

The CFTC has imposed mandatory clearing requirements on certain categories of swaps, including certain interest rate swaps, but has exempted derivatives intended to hedge or mitigate commercial risk from the mandatory swap clearing requirement, where a counterparty such as us has a required identification number, is not a financial entity as defined by the regulations, and meets a minimum asset test. Management believes our hedging transactions qualify for this "commercial end-user" exception. The Dodd-Frank Act may also require us to comply with margin requirements in connection with our hedging activities, although the application of those provisions to us is uncertain at this time. The Dodd-Frank Act may also require the counterparties to our derivative instruments to spin off some of their hedging activities to a separate entity, which may not be as creditworthy as the current counterparty.

The Dodd-Frank Act and related regulations could significantly increase the cost of derivatives contracts for our industry (including requirements to post collateral which could adversely affect our available liquidity), materially alter the terms of derivatives contracts, reduce the availability of derivatives to protect against risks we encounter, reduce our ability to monetize or restructure our existing derivatives contracts, and increase our exposure to less creditworthy counterparties, particularly if we are unable to utilize the commercial end user exception with respect to certain of our hedging transactions. If we reduce our use of hedging as a result of the legislation and regulations, our results of operations may become more volatile and our cash flows may be less predictable, which could adversely affect our ability to plan for and fund capital expenditures and fund unitholder distributions. Finally, the legislation was intended, in part, to reduce the volatility of crude oil and natural gas prices, which some legislators attributed to speculative trading in derivatives and commodity instruments related to crude oil and natural gas. Our revenues could therefore be adversely affected if a consequence of the legislation and regulations is to lower commodity prices. Any of these consequences could adversely affect our financial position, results of operations and our ability to make cash distributions to unitholders.

Subsidiaries; Joint Ventures

We derive a substantial portion of our gross margin from subsidiaries through which we hold a substantial portion of our assets.

We derive a substantial portion of our gross margin from, and hold a substantial portion of our assets through, our subsidiaries. As a result, we depend on distributions from our subsidiaries in order to meet our payment obligations. In general, these subsidiaries are separate and distinct legal entities and have no obligation to provide us with funds for our payment obligations, whether by dividends, distributions, loans or otherwise. In addition, provisions of applicable law, such as those limiting the legal sources of dividends, limit our subsidiaries' ability to make payments or other distributions to us, and our subsidiaries could agree to contractual restrictions on their ability to make distributions.

Our right to receive any assets of any subsidiary, and therefore the right of our creditors to participate in those assets, will be effectively subordinated to the claims of that subsidiary's creditors, including trade creditors. In addition, even if we were a creditor of any subsidiary, our rights as a creditor would be subordinated to any security interest in the assets of that subsidiary and any indebtedness of the subsidiary senior to that held by us.

We conduct a portion of our operations through joint ventures, which subject us to additional risks that could adversely affect the success of these operations and our financial position, results of operations and ability to make cash distributions to unitholders.

We conduct a portion of our operations through joint ventures with third parties, including Enbridge Inc., DCP Midstream Partners, LP, CVR Energy, Inc., Trans Louisiana Gas Pipeline, Inc. and Pablo Gathering LLC. We may also enter into other joint venture arrangements in the future. These third parties may have obligations that are important to the success of the joint venture, such as the obligation to pay their share of capital and other costs of the joint venture. The performance of these third-party obligations, including the ability of the third parties to satisfy their obligations under these arrangements, is outside of our control. If these parties do not satisfy their obligations under these arrangements, our business may be adversely affected.

Our joint venture arrangements may involve risks not otherwise present when operating assets directly, including, for example:

- our joint venture partners may share certain approval rights over major decisions;
- our joint venture partners may not pay their share of the joint venture's obligations, leaving us liable for their shares of joint venture liabilities;
- we may be unable to control the amount of cash we will receive from the joint venture;
- · we may incur liabilities as a result of an action taken by our joint venture partners;
- we may be required to devote significant management time to the requirements of and matters relating to the joint ventures;
- our insurance policies may not fully cover loss or damage incurred by both us and our joint venture partners in certain circumstances;
- our joint venture partners may be in a position to take actions contrary to our instructions or requests or contrary to our policies or objectives; and
- disputes between us and our joint venture partners may result in delays, litigation or operational impasses.

The risks described above or the failure to continue our joint ventures or to resolve disagreements with our joint venture partners could adversely affect our ability to transact the business that is the subject of such joint venture, which would in turn adversely affect our financial position, results of operations and ability to make cash distributions to unitholders. The agreements under which we formed certain joint ventures may subject us to various risks, limit the actions we may take with respect to the assets subject to the joint venture and require us to grant rights to our joint venture partners that could limit our ability to benefit fully from future positive developments. Some joint ventures require us to make significant capital expenditures. If we do not timely meet our financial commitments or otherwise do not comply with our joint venture agreements, our rights to participate, exercise operator rights or otherwise influence or benefit from the joint venture may be adversely affected. Certain of our joint venture partners may have substantially greater financial resources than we have, and we may not be able to secure the funding necessary to participate in operations our joint venture partners propose, thereby reducing our ability to benefit from the joint venture.

Under certain circumstances, Enbridge Inc. could have the right to purchase an ownership interest in SESH at fair market value,

We own a 50% ownership interest in SESH. The remaining 50% ownership interests are held by Enbridge Inc. As of December 31, 2020, CenterPoint Energy owns 53.7% of our common units, 100% of our Series A Preferred Units and a 40% economic interest in our general partner. Pursuant to the terms of the limited liability company agreement of SESH, as amended (the SESH LLC Agreement), if, at any time, CenterPoint Energy has a right to receive less than 50% of our distributions through its interests in us and in our general partner, or does not have the ability to exercise certain control rights, Enbridge Inc. could have the right to purchase our interest in SESH at fair market value, subject to certain exceptions.

Risks Related to Our Partnership Structure

Cash Distributions to Unitholders

We may not have sufficient cash from operations following the establishment of cash reserves and payment of fees and expenses, including cost reimbursements to our general partner and its affiliates, to enable us to maintain or increase the distributions to holders of our common units.

We may not have sufficient available cash each quarter to enable us to maintain or increase the distributions to holders of our common units. The amount of cash we can distribute on our units principally depends upon the amount of cash we generate from our operations, which will fluctuate from quarter to quarter based on, among other things:

- the fees and gross margins we realize with respect to the volume of natural gas, NGLs and crude oil that we handle;
- the prices of, levels of production of, and demand for natural gas, NGLs and crude oil;
- the volume of natural gas, NGLs and crude oil we gather, compress, treat, dehydrate, process, fractionate, transport and store;
- the relationship among prices for natural gas, NGLs and crude oil;
- cash calls and settlements of hedging positions;
- · margin requirements on open price risk management assets and liabilities;
- the level of competition from other companies offering midstream services;
- adverse effects of governmental and environmental regulation;
- the level of our operation and maintenance expenses and general and administrative costs; and
- prevailing economic conditions.

In addition, the actual amount of cash we will have available for distribution will depend on other factors, including:

- the level and timing of capital expenditures we make;
- · the cost of acquisitions;
- our debt service requirements and other liabilities;
- fluctuations in working capital needs;
- · our ability to borrow funds and access capital markets;
- · restrictions contained in our debt agreements;
- the amount of cash reserves established by our general partner;
- distributions paid on our Series A Preferred Units; and

• other business risks affecting our cash levels.

The amount of cash we have available for distribution to our limited partners depends primarily on our cash flow rather than on our profitability, which may prevent us from making distributions, even during periods in which we record net income.

The amount of cash we have available for distribution depends primarily upon our cash flow rather than on profitability. Profitability is affected by non-cash items but cash flow is not. As a result, we may make cash distributions during periods when we record losses for financial accounting purposes and may not make cash distributions during periods when we record net earnings for financial accounting purposes.

Our Partnership Agreement requires that we distribute all of our available cash, which could limit our ability to grow and make acquisitions.

Our Partnership Agreement requires that we distribute all of our available cash to our unitholders and will rely primarily upon external financing sources, including commercial borrowings and the issuance of debt and equity securities, to fund our acquisitions and expansion capital expenditures. As a result, to the extent we are unable to finance growth externally, our cash distribution policy will significantly impair our ability to grow. For further information related to distributions of available cash, please see Item 7. "Management's Discussion and Analysis of Financial Condition and Results of Operations."

In addition, because we are required to distribute all of our available cash, our growth may not be as fast as that of businesses that reinvest their available cash to expand ongoing operations. To the extent we issue additional units in connection with any acquisitions or expansion capital expenditures, the payment of distributions on those additional units may increase the risk that we will be unable to maintain or increase our per unit distribution level. There are no limitations in our Partnership Agreement or in our credit facility that limit our ability to issue additional units, including units ranking senior to the common units. The incurrence of additional commercial borrowings or other debt to finance our growth strategy would result in increased interest expense, which in turn may impact the available cash that we have to distribute to our unitholders.

General Partner, Sponsors and Partnership Agreement

Affiliates of our general partner, including CenterPoint Energy and OGE Energy, may compete with us, and neither our general partner nor its affiliates have any obligation to present business opportunities to us.

Under our omnibus agreement, both CenterPoint Energy and OGE Energy are prohibited from, directly or indirectly, owning, operating, acquiring or investing in any business engaged in midstream operations located within the United States, other than through us. This requirement applies to both CenterPoint Energy and OGE Energy for so long as either CenterPoint Energy or OGE Energy holds any interest in our general partner or at least 20% of our common units. However, if CenterPoint Energy or OGE Energy acquires any business with midstream operations assets that have a value in excess of \$50 million (or \$100 million in the aggregate with such party's other acquired midstream operations assets that have not been offered to us), the acquiring party will be required to offer to us such assets for such value. If we do not purchase such assets, the acquiring party will be free to retain and operate such midstream assets, so long as the value of the assets does not reach certain thresholds.

As a result, under the circumstances described above, CenterPoint Energy and OGE Energy have the ability to construct or acquire assets that directly compete with our assets. Pursuant to the terms of our Partnership Agreement, the doctrine of corporate opportunity, or any analogous doctrine, does not apply to our general partner or any of its affiliates, including its executive officers and directors and CenterPoint Energy and OGE Energy. Any such person or entity that becomes aware of a potential transaction, agreement, arrangement or other matter that may be an opportunity for us will not have any duty to communicate or offer such opportunity to us. Any such person or entity will not be liable to us or to any limited partner for breach of any fiduciary duty or other duty by reason of the fact that such person or entity pursues or acquires such opportunity for itself, directs such opportunity to another person or entity or does not communicate such opportunity or information to us. This may create actual and potential conflicts of interest between us and affiliates of our general partner and result in less than favorable treatment of us and our common unitholders.

Our general partner and its affiliates, including CenterPoint Energy and OGE Energy, have conflicts of interest with us and limited duties to us and our unitholders, and they may favor their own interests to the detriment of us and our other common unitholders.

Affiliates of CenterPoint Energy and OGE Energy own and control our general partner and appoint all of the directors of our general partner. Some of the directors of our general partner are appointed to represent CenterPoint Energy or OGE Energy

and are also officers and/or directors of CenterPoint Energy or OGE Energy, respectively. Although our general partner has a duty to manage us in a manner that is beneficial to us and our unitholders, the directors of our general partner who are appointed to represent CenterPoint Energy or OGE Energy have a fiduciary duty to perform their obligations as directors in a manner that is beneficial to CenterPoint Energy or OGE Energy, respectively. Conflicts of interest will arise between CenterPoint Energy, OGE Energy and our general partner, on the one hand, and us and our unitholders, on the other hand. In resolving these conflicts of interest, our general partner may favor its own interests and the interests of CenterPoint Energy and OGE Energy over our interests and the interests of our unitholders. These conflicts include the following situations, among others:

- Neither the Partnership Agreement nor any other agreement requires CenterPoint Energy or OGE Energy to pursue a business strategy that favors us. The directors and officers of CenterPoint Energy and OGE Energy have a fiduciary duty to make decisions in the best interests of the stockholders of their respective companies, which may be contrary to our interests. CenterPoint Energy and OGE Energy may choose to shift the focus of their investment and growth to areas not served by our assets. In addition, CenterPoint Energy is the holder of our Series A Preferred Units and may favor its interests in voting in favor of actions relating to such units, including voting in favor of making distributions on such Series A Preferred Units even if no distributions are made on the common units.
- Our general partner is allowed to take into account the interests of parties other than us, such as CenterPoint Energy and OGE Energy, in resolving conflicts of interest.
- Some of the directors of our general partner are also officers and/or directors of CenterPoint Energy or OGE Energy and will owe fiduciary duties
 to their respective companies. These individuals may also devote significant time to the business of CenterPoint Energy or OGE Energy,
 respectively.
- The Partnership Agreement replaces the fiduciary duties that would otherwise be owed to us by our general partner with contractual standards governing its duties, limits our general partner's liabilities and restricts the remedies available to our unitholders for actions that, without such limitations, might constitute breaches of fiduciary duty.
- · Except in limited circumstances, our general partner has the power and authority to conduct our business without unitholder approval.
- Disputes may arise under our commercial agreements with CenterPoint Energy and OGE Energy.
- Our general partner determines the amount and timing of asset purchases and sales, borrowings, issuances of additional partnership units and the creation, reduction or increase of cash reserves, each of which can affect the amount of distributable cash flow.
- Our general partner determines the amount and timing of any capital expenditures and whether a capital expenditure is classified as a maintenance capital expenditure, which reduces operating surplus, or an expansion or investment capital expenditure, which does not reduce operating surplus. This determination can affect the amount of cash that is distributed to our unitholders.
- · Our general partner determines which costs incurred by it and its affiliates are reimbursable by us.
- Our general partner may cause us to borrow funds in order to permit the payment of cash distributions, even if the purpose or effect of the borrowing is to make incentive distributions.
- The Partnership Agreement permits us to classify up to \$300 million as operating surplus, even if it is generated from asset sales, non-working capital borrowings or other sources that would otherwise constitute capital surplus. This cash may be used to fund distributions to our general partner in respect of the incentive distribution rights.
- The Partnership Agreement does not prohibit our general partner from causing us to pay it or its affiliates for any services rendered to us or entering into additional contractual arrangements with any of these entities on our behalf.
- Our general partner intends to limit its liability regarding our contractual and other obligations.
- Our general partner may exercise its right to call and purchase all of the common units not owned by it and its affiliates if they own more than 90% of the common units. If our general partner and its affiliates reduce their ownership percentage to below 70% of the outstanding units, the ownership threshold to exercise the call right will be permanently reduced to 80%.
- Our general partner controls the enforcement of the obligations that it and its affiliates owe to us.
- · Our general partner decides whether to retain separate counsel, accountants or others to perform services for us.
- · Our general partner may transfer its incentive distribution rights without unitholder approval.
- Our general partner may elect to cause us to issue common units to it in connection with a resetting of the target distribution levels related to our general partner's incentive distribution rights without the approval of the conflicts committee of the Board of Directors or our unitholders. This election may result in lower distributions to our common unitholders in certain situations.

If a unitholder is not an Eligible Holder, the unitholder's common units may be subject to redemption.

Our Partnership Agreement includes certain requirements regarding those investors who may own our common and preferred units. Eligible Holders are limited partners whose (i) federal income tax status is not reasonably likely to have a material adverse effect on the rates that can be charged by us on assets that are subject to regulation by FERC or an analogous regulatory body and (ii) nationality, citizenship or other related status would not create a substantial risk of cancellation or forfeiture of any property in which we have an interest, in each case as determined by our general partner with the advice of counsel. If the unitholder is not an Eligible Holder, in certain circumstances as set forth in our Partnership Agreement, the unitholder's units may be redeemed by us at the then-current market price. The redemption price will be paid in cash or by delivery of a promissory note, as determined by our general partner.

The credit and business risk profiles and the business plans of our sponsors could adversely affect our credit ratings and profile.

The credit and business risk profiles and the business plans of our sponsors may be factors in credit evaluations of us because, through their indirect ownership of our general partner, they can influence our business activities, including our cash distribution strategy, acquisition strategy, and business risk profile. The financial conditions of CenterPoint Energy and OGE Energy, including the degree of their financial leverage and their dependence on cash flows from us, as well as their business plans with respect to their investment in us, may be considered by credit rating agencies in their assessment of our credit ratings and profile.

CenterPoint Energy and OGE Energy, which indirectly own our general partner, have indebtedness outstanding and are partially dependent on the cash distributions from their general partner and limited partner interests in us to service such indebtedness and pay dividends on their common stock. Any distributions by us to such entities will be made only after satisfying our then-current obligations to our creditors. Our credit ratings and business risk profile could be adversely affected if the ratings and risk profiles of the entities that control our general partner were viewed as substantially lower or riskier than ours.

Our Partnership Agreement replaces our general partner's fiduciary duties to holders of our common units with contractual standards governing its duties.

Our Partnership Agreement contains provisions that eliminate the fiduciary standards to which our general partner would otherwise be held by state fiduciary duty law and replaces those duties with several different contractual standards. For example, our Partnership Agreement permits our general partner to make a number of decisions in its individual capacity, as opposed to in its capacity as our general partner, free of any duties to us and our unitholders other than the implied contractual covenant of good faith and fair dealing, which means that a court will enforce the reasonable expectations of the partners where the language in the Partnership Agreement does not provide for a clear course of action. This provision entitles our general partner to consider only the interests and factors that it desires and relieves it of any duty or obligation to give any consideration to any interest of, or factors affecting, us, our affiliates or our limited partners. Examples of decisions that our general partner may make in its individual capacity include:

- how to allocate corporate opportunities among us and its other affiliates;
- · whether to exercise its limited call right;
- whether to seek approval of the resolution of a conflict of interest by the conflicts committee of the Board of Directors;
- whether to elect to reset target distribution levels;
- · whether to transfer the incentive distribution rights to a third party; and
- whether or not to consent to any merger or consolidation of the Partnership or amendment to the Partnership Agreement.

By purchasing a common unit, a common unitholder agrees to become bound by the provisions in the Partnership Agreement, including the provisions discussed above.

Our Partnership Agreement restricts the remedies available to holders of our common units for actions taken by our general partner that might otherwise constitute breaches of fiduciary duty.

Our Partnership Agreement contains provisions that restrict the remedies available to unitholders for actions taken by our general partner that might otherwise constitute breaches of fiduciary duty under state fiduciary duty law. For example, our Partnership Agreement provides that:

- whenever our general partner, the Board of Directors or any committee thereof (including the conflicts committee) makes a determination or takes, or declines to take, any other action in their respective capacities, our general partner, the Board of Directors and any committee thereof (including the conflicts committee), as applicable, is required to make such determination, or take or decline to take such other action, in good faith, meaning that it subjectively believed that the decision was in the best interests of the Partnership, and, except as specifically provided by our Partnership Agreement, will not be subject to any other or different standard imposed by our Partnership Agreement, Delaware law, or any other law, rule or regulation, or at equity;
- our general partner will not have any liability to us or our unitholders for decisions made in its capacity as a general partner so long as such decisions are made in good faith;
- our general partner and its officers and directors will not be liable for monetary damages to us or our limited partners resulting from any act or omission unless there has been a final and non-appealable judgment entered by a court of competent jurisdiction determining that our general partner or its officers and directors, as the case may be, acted in bad faith or engaged in fraud or willful misconduct or, in the case of a criminal matter, acted with knowledge that the conduct was criminal; and
- our general partner will not be in breach of its obligations under the Partnership Agreement (including any duties to us or our unitholders) if a transaction with an affiliate or the resolution of a conflict of interest is:
 - approved by the conflicts committee of the Board of Directors, although our general partner is not obligated to seek such approval;
 - approved by the vote of a majority of the outstanding common units, excluding any common units owned by our general partner and its affiliates;
 - determined by the Board of Directors to be on terms no less favorable to us than those generally being provided to or available from unrelated third parties; or
 - determined by the Board of Directors to be fair and reasonable to us, taking into account the totality of the relationships among the parties involved, including other transactions that may be particularly favorable or advantageous to us.

In connection with a situation involving a transaction with an affiliate or a conflict of interest, any determination by our general partner or the conflicts committee must be made in good faith. If an affiliate transaction or the resolution of a conflict of interest is not approved by our common unitholders or the conflicts committee and the Board of Directors determines that the resolution or course of action taken with respect to the affiliate transaction or conflict of interest satisfies either of the standards set forth in the third and fourth sub-bullets above, then it will be presumed that, in making its decision, the Board of Directors acted in good faith, and in any proceeding brought by or on behalf of any limited partner or the Partnership challenging such determination, the person bringing or prosecuting such proceeding will have the burden of overcoming such presumption.

Our general partner may elect to cause us to issue common units to it in connection with a resetting of the minimum quarterly distribution and the target distribution levels related to our general partner's incentive distribution rights without the approval of the conflicts committee of our general partner or our unitholders. This may result in lower distributions to our common unitholders in certain situations.

Our general partner has the right, if it has received incentive distributions at the highest level to which it is entitled (50%) for each of the prior four consecutive fiscal quarters and the amount of each such distribution did not exceed the adjusted operating surplus for such quarter, respectively, to reset the initial minimum quarterly distribution and cash target distribution levels at higher levels based on the average cash distribution amount per common unit for the two fiscal quarters prior to the exercise of the reset election. Following a reset election by our general partner, the minimum quarterly distribution amount will be reset to an amount equal to the average cash distribution amount per common unit for the two fiscal quarters immediately preceding the reset election (such amount is referred to as the reset minimum quarterly distribution) and the target distribution levels will be reset to correspondingly higher levels based on percentage increases above the reset minimum quarterly distribution amount.

We anticipate that our general partner would exercise this reset right in order to facilitate acquisitions or internal growth projects that would not be sufficiently accretive to cash distributions per common unit without such conversion; however, it is possible that our general partner could exercise this reset election at a time when we are experiencing declines in our aggregate cash distributions or at a time when our general partner expects that we will experience declines in our aggregate cash distributions in the foreseeable future. In such situations, our general partner may be experiencing, or may be expected to experience, declines in the cash distributions it receives related to its incentive distribution rights and may therefore desire to be issued our common units, which are entitled to specified priorities with respect to our distributions and which therefore may be more advantageous for the general partner to own in lieu of the right to receive incentive distribution payments based on target distribution levels that are less certain to be achieved in the then-current business environment. This risk could be elevated if our incentive distribution rights have been transferred to a third party. Our general partner has the right to transfer the incentive distribution rights at any time, in whole or in part, and any transferee holding a majority of the incentive distribution rights shall have the same rights as our general partner with respect to resetting target distributions. As a result, a reset election may cause our common unitholders to experience dilution in the amount of cash distributions that they would have otherwise received had we not issued new common units to our general partner in connection with resetting the target distribution levels related to our general partner incentive distribution rights.

Holders of our common units have limited voting rights and are not entitled to elect our general partner or its directors.

Unlike the holders of common stock in a corporation, unitholders have only limited voting rights on matters affecting our business and, therefore, limited ability to influence management's decisions regarding our business. Unitholders have no right to elect our general partner or its Board of Directors on an annual or other continuing basis. Because CenterPoint Energy and OGE Energy collectively indirectly own 100% of our general partner, the Board of Directors has been, and, as long as CenterPoint Energy and OGE Energy own 100% of our general partner, will continue to be, chosen by CenterPoint Energy and OGE Energy. Furthermore, if the unitholders were dissatisfied with the performance of our general partner, they will have little ability to remove our general partner. Please see "—Even if holders of our common units are dissatisfied, they will not be able to remove our general partner without its consent." As a result of these limitations, the price at which the common units will trade could be diminished because of the absence or reduction of a takeover premium in the trading price. Our Partnership Agreement also contains provisions limiting the ability of unitholders to call meetings or to acquire information about our operations, as well as other provisions limiting the unitholders' ability to influence the manner or direction of management.

Even if holders of our common units are dissatisfied, they will not be able to remove our general partner without its consent.

The unitholders are unable to remove our general partner without its consent because affiliates of our general partner own sufficient units to be able to prevent its removal. The vote of the holders of at least 75% of all outstanding units voting together as a single class is required to remove our general partner. As of January 29, 2021, affiliates of our general partner owned 79.2% of our aggregate outstanding common units.

Our Partnership Agreement restricts the voting rights of unitholders owning 20% or more of our common units.

Unitholders' voting rights are further restricted by a provision of our Partnership Agreement providing that any units held by a person that owns 20% or more of any class of units then outstanding, other than our general partner, its affiliates, their transferees and persons who acquired such units with the prior approval of the Board of Directors, cannot vote on any matter.

Our general partner's interest in us and control of our general partner may be transferred to a third party without unitholder consent.

Our general partner may transfer its general partner interest to a third party in a merger or in a sale of all or substantially all of its assets without the consent of our unitholders. Our Partnership Agreement does not restrict the ability of the owners of our general partner from transferring all or a portion of their respective limited liability company interest in our general partner to a third party. The new owners of our general partner would then be in a position to replace the Board of Directors and officers of our general partner with its own choices and thereby influence the decisions taken by the Board of Directors and officers.

The incentive distribution rights of our general partner may be transferred to a third party without unitholder consent.

Our general partner may transfer its incentive distribution rights to a third party at any time without the consent of our unitholders. If our general partner transfers its incentive distribution rights to a third party but retains its general partner interest,

our general partner may not have the same incentive to grow the Partnership and increase quarterly distributions to unitholders over time as it would if it had retained ownership of its incentive distribution rights.

We may issue additional units without unitholder approval, which would dilute existing unitholder ownership interests.

The Partnership Agreement does not limit the number of additional limited partner interests, including limited partner interests that rank senior to the common units, that we may issue at any time without the approval of our unitholders. The issuance by us of additional common units or other equity securities of equal or senior rank will have the following effects:

- our existing unitholders' proportionate ownership interest in us will decrease;
- the amount of distributable cash flow on each unit may decrease;
- because the amount payable to holders of incentive distribution rights is based on a percentage of the total distributable cash flow, the distributions to holders of incentive distribution rights will increase even if the per unit distribution on common units remains the same;
- the ratio of taxable income to distributions may increase;
- the relative voting strength of each previously outstanding unit may be diminished; and
- the market price of the common units may decline.

In addition, upon a change of control or certain fundamental transactions, our Series A Preferred Units are convertible into common units at the option of the holders of such units. If a substantial portion of the Series A Preferred Units were converted into common units, common unitholders could experience significant dilution. In addition, if holders of such converted Series A Preferred Units were to dispose of a substantial portion of these common units in the public market, whether in a single transaction or series of transactions, it could adversely affect the market price for our common units. In addition, these sales, or the possibility that these sales may occur, could make it more difficult for us to sell our common units in the future.

Affiliates of our general partner may sell common units in the public or private markets, which could have an adverse impact on the trading price of the common units and may sell their interest in our general partner, which may impact our strategic direction.

As of January 29, 2021, CenterPoint Energy held 233,856,623 common units and 14,520,000 Series A Preferred Units, and OGE Energy held 110,982,805 common units. Our Series A Preferred Units are convertible into common units upon a change of control or certain fundamental transactions at the option of the holders of such units. Both our common units held by CenterPoint Energy and OGE Energy, as well as our Series A Preferred Units held by CenterPoint Energy, are subject to certain registration rights. The sale of these units in the public or private markets could have an adverse impact on the price of the common units or on any trading market that may develop. In addition, any sale of our general partner by CenterPoint Energy or OGE Energy may impact our strategic direction, business or results of operations.

Our general partner has a limited call right that may require our unitholders to sell their units at an undesirable time or price.

If at any time our general partner and its affiliates own more than 90% of our common units, our general partner will have the right, which it may assign to any of its affiliates or to us, but not the obligation, to acquire all, but not less than all, of the common units held by unaffiliated persons at a price not less than their then-current market price, as calculated pursuant to the terms of the Partnership Agreement. If our general partner and its affiliates reduce their ownership percentage to below 70% of the outstanding units, the ownership threshold to exercise the call right will be permanently reduced to 80%. As a result, our unitholders may be required to sell their common units at an undesirable time or price and may not receive any positive return on their investment. Our unitholders may also incur a tax liability upon any such sale of their units. As of January 29, 2021, affiliates of our general partner owned approximately 79.2% of our outstanding common units. If we assume the conversion of our Series A Preferred Units using the closing price of our units as of January 29, 2021, affiliates of our general partner will then own 82.1% of our aggregate outstanding common units. Affiliates of our general partner may acquire additional common units from us in connection with future transactions or through open-market or negotiated purchases.

Our unitholders' liability may not be limited if a court finds that unitholder action constitutes control of our business.

A general partner of a partnership generally has unlimited liability for the obligations of the partnership, except for those contractual obligations of the partnership that are expressly made without recourse to the general partner. The Partnership is organized under Delaware law, and we conduct business in a number of other states. The limitations on the liability of holders

of limited partner interests for the obligations of a limited partnership have not been clearly established in some of the other states in which we may do business. Our unitholders could be held liable for any and all of our obligations as if they were general partners if a court or government agency were to determine that:

- we were conducting business in a state but had not complied with that particular state's partnership statute; or
- a unitholder's right to act with other unitholders to remove or replace our general partner, to approve some amendments to our Partnership Agreement or to take other actions under our Partnership Agreement constitutes "control" of our business.

Our Partnership Agreement designates the Court of Chancery of the State of Delaware as the exclusive forum for certain types of actions and proceedings that may be initiated by our unitholders, which limits our unitholders' ability to choose the judicial forum for disputes with us or our general partner's directors, officers or other employees.

Our Partnership Agreement provides, that, with certain limited exceptions, the Court of Chancery of the State of Delaware is the exclusive forum for any claims, suits, actions or proceedings (1) arising out of or relating in any way to our Partnership Agreement (including any claims, suits or actions to interpret, apply or enforce the provisions of our Partnership Agreement or the duties, obligations or liabilities among our partners, or obligations or liabilities of our partners to us, or the rights or powers of, or restrictions on, our partners or us), (2) brought in a derivative manner on our behalf, (3) asserting a claim of breach of a duty (including a fiduciary duty) owed by any of our, or our general partner's, directors, officers, or other employees, or owed by our general partner, to us or our partners, (4) asserting a claim against us arising pursuant to any provision of the Delaware Revised Uniform Limited Partnership Act or (5) asserting a claim against us governed by the internal affairs doctrine. Any person or entity purchasing or otherwise acquiring any interest in our common units is deemed to have received notice of and consented to the foregoing provisions. Although management believes this choice of forum provision benefits us by providing increased consistency in the application of Delaware law in the types of lawsuits to which it applies, the provision may have the effect of discouraging lawsuits against us and our general partner's directors and officers. The enforceability of similar choice of forum provisions in other companies' certificates of incorporation or similar governing documents has been challenged in legal proceedings and it is possible that in connection with any action a court could find the choice of forum provisions contained in our Partnership Agreement to be inapplicable or unenforceable in such action. If a court were to find this choice of forum provision inapplicable to, or unenforceable in respect of, one or more of the specified types of actions or proceedings, we m

The NYSE does not require a publicly traded limited partnership like us to comply with certain of its corporate governance requirements.

Our common units are listed on the NYSE. Because we are a publicly traded limited partnership, the NYSE does not require us to have, and we do not intend to have, a majority of independent directors on our Board of Directors, to establish a nominating and corporate governance committee, or to have a compensation committee composed entirely of independent directors. Accordingly, unitholders will not have the same protections afforded to certain corporations that are subject to all of the NYSE corporate governance requirements.

Unitholders may have liability to repay distributions that were wrongfully distributed to them.

Under certain circumstances, unitholders may have to repay amounts wrongfully returned or distributed to them. Under Section 17-607 of the Delaware Revised Uniform Limited Partnership Act, we may not make a distribution to our unitholders if the distribution would cause our liabilities to exceed the fair value of our assets. Delaware law provides that for a period of three years from the date of the impermissible distribution, limited partners who received the distribution and who knew at the time of the distribution that it violated Delaware law will be liable to the limited partnership for the distribution amount. Transferees of common units are liable for both the obligations of the transferor to make contributions to the Partnership that are known to the transferee at the time of transfer and for unknown obligations if the liabilities could have been determined from the Partnership Agreement. Neither liabilities to partners on account of their partnership interest nor liabilities that are non-recourse to the Partnership are counted for purposes of determining whether a distribution is permitted.

Our general partner intends to limit its liability regarding our obligations.

Our general partner intends to limit its liability under contractual arrangements so that the counterparties to such arrangements have recourse only against our assets and not against our general partner or its assets. Our general partner may therefore cause us to incur indebtedness or other obligations that are non-recourse to our general partner. Our Partnership Agreement permits our general partner to limit its liability, even if we could have obtained more favorable terms without the

limitation on liability. In addition, we are obligated to reimburse or indemnify our general partner to the extent that it incurs obligations on our behalf. Any such reimbursement or indemnification payments would reduce the amount of cash otherwise available for distribution to our unitholders.

Our Series A Preferred Units have rights, preferences and privileges that are not held by, and are preferential to the rights of, holders of our common units.

Our Series A Preferred Units rank senior to all of our other classes or series of equity securities with respect to distribution rights and rights upon liquidation. We cannot declare or pay a distribution to our common unitholders for any quarter unless full distributions have been or contemporaneously are being paid on all outstanding Series A Preferred Units for such quarter. These preferences could adversely affect the market price for our common units or could make it more difficult for us to sell our common units in the future.

Holders of the Series A Preferred Units will receive, on a non-cumulative basis and if and when declared by our general partner, a quarterly cash distribution, subject to certain adjustments, equal to an annual rate of 10% on the stated liquidation preference from the date of original issue to, but not including, the five year anniversary of the original issue date, and an annual rate of LIBOR plus a spread of 850 bps on the stated liquidation preference thereafter. In connection with certain transfers of the Series A Preferred Units, the Series A Preferred Units will automatically convert into one or more new series of preferred units (the "other preferred units") on the later of the date of transfer or the second anniversary of the date of issue. The other preferred units will have the same terms as our Series A Preferred Units except that unpaid distributions on the other preferred units will accrue from the date of their issuance on a cumulative basis until paid. Our Series A Preferred Units are convertible into common units by the holders of such units in certain circumstances. Payment of distributions on our Series A Preferred Units, or on the common units issued following the conversion of such Series A Preferred Units, could impact our liquidity and reduce the amount of cash flow available for working capital, capital expenditures, growth opportunities, acquisitions, and other general partnership purposes. Our obligations to the holders of Series A Preferred Units could also limit our ability to obtain additional financing or increase our borrowing costs, which could have an adverse effect on our financial condition.

Our Series A Preferred Units contain covenants that may limit our business flexibility.

Our Series A Preferred Units contain covenants preventing us from taking certain actions without the approval of the holders of 66 2/3% of the Series A Preferred Units. The need to obtain the approval of holders of the Series A Preferred Units before taking these actions could impede our ability to take certain actions that management or our Board of Directors may consider to be in the best interests of our unitholders. The affirmative vote of 66 2/3% of the outstanding Series A Preferred Units, voting as a single class, is necessary to amend the Partnership Agreement in any manner that would or could reasonably be expected to have a material adverse effect on the rights, preferences, obligations or privileges of the Series A Preferred Units. The affirmative vote of 66 2/3% of the outstanding Series A Preferred Units and any outstanding series of other preferred units, voting as a single class, is necessary to (A) create or issue certain party securities with proceeds in an aggregate amount in excess of \$700 million or create or issue any senior securities or (B) subject to our right to redeem the Series A Preferred Units, approve certain fundamental transactions.

Our Series A Preferred Units are required to be redeemed in certain circumstances if they are not eligible for trading on the NYSE, and we may not have sufficient funds to redeem our Series A Preferred Units if we are required to do so.

The holders of our Series A Preferred Units may request that we list those units for trading on the NYSE. If we are unable to list the Series A Preferred Units in certain circumstances, we will be required to redeem the Series A Preferred Units. There can be no assurance that we would have sufficient financial resources available to satisfy our obligation to redeem the Series A Preferred Units. In addition, mandatory redemption of our Series A Preferred Units could adversely affect our financial position, results of operations and ability to make cash distributions to unitholders.

Tax Risks to Common Unitholders

Our tax treatment depends on our status as a partnership for federal income tax purposes. If the IRS were to treat us as a corporation for federal income tax purposes, which would subject us to entity-level taxation, then our distributable cash flow to our unitholders would be substantially reduced.

The anticipated after-tax economic benefit of an investment in the common units depends largely on our being treated as a partnership for federal income tax purposes. We have not requested a ruling from the IRS regarding our qualification as a partnership for tax purposes.

Despite the fact that we are a limited partnership under Delaware law, it is possible in certain circumstances for a partnership such as ours to be treated as a corporation for federal income tax purposes. A change in our business or a change in current law could cause us to be treated as a corporation for federal income tax purposes or otherwise subject us to taxation as an entity.

If we were treated as a corporation for federal income tax purposes, we would pay federal income tax on our taxable income at the corporate tax rate, which is currently 21% and would likely pay state and local income tax at varying rates. Distributions to our unitholders would generally be taxed again as corporate dividends (to the extent of our current and accumulated earnings and profits), and no income, gains, losses, deductions, or credits would flow through to such unitholders. Because a tax would be imposed upon us as a corporation, our distributable cash flow to our unitholders would be substantially reduced. Therefore, if we were treated as a corporation for federal income tax purposes there would be material reductions in the anticipated cash flow and after-tax return to our unitholders, likely causing a substantial reduction in the value of our common units. This could adversely affect our financial position, results of operations and ability to make cash distributions to unitholders.

Our Partnership Agreement provides that, if a law is enacted or existing law is modified or interpreted in a manner that subjects us to taxation as a corporation or otherwise subjects us to entity-level taxation for federal, state or local income tax purposes, the minimum quarterly distribution amount and the target distribution amounts may be adjusted to reflect the impact of that law on us.

If we were subjected to a material amount of additional entity-level taxation by individual states, it would reduce our distributable cash flow to our unitholders.

Changes in current state law may subject us to additional entity-level taxation by individual states. Because of widespread state budget deficits and other reasons, several states are evaluating ways to subject partnerships to entity-level taxation through the imposition of state income, franchise and other forms of taxation. Imposition of such additional tax on us by a state will reduce the distributable cash flow. Our Partnership Agreement provides that, if a law is enacted or an existing law is modified or interpreted in a manner that subjects us to entity-level taxation, the minimum quarterly distribution amount and the target distribution amounts may be adjusted to reflect the impact of that law on us.

The tax treatment of publicly traded partnerships or an investment in our common units could be subject to potential legislative, judicial or administrative changes and differing interpretations of applicable law, possibly on a retroactive basis.

The present U.S. federal income tax treatment of publicly traded partnerships, including us, or an investment in our common units may be modified by administrative, legislative or judicial interpretation at any time. From time to time, members of the U.S. Congress propose and consider substantive changes to the existing federal income tax laws that would affect publicly traded partnerships, including the repeal of the qualifying income exception to the treatment of all publicly traded partnerships as corporations upon which we rely for our treatment as a partnership for U.S. federal income tax purposes. In addition, the U.S. Treasury Department has issued, and in the future may issue, regulations interpreting those laws that affect publicly traded partnerships.

There can be no assurance that there will not be further changes to U.S. federal income tax laws or the U.S. Department of the Treasury's interpretation of the qualifying income rules in a manner that could impact our ability to qualify as a partnership in the future. Any modification to the U.S. federal income tax laws and interpretations thereof could make it more difficult or impossible to meet the exception for us to be treated as a partnership for U.S. federal income tax purposes. We are unable to predict whether any such changes will ultimately be enacted, but it is possible that a change in law could affect us and may, if enacted, be applied retroactively. Any such changes could negatively impact the value of an investment in our common units. You are urged to consult with your own tax advisor with respect to the status of regulatory or administrative developments and proposals and their potential effect on your investment in our common units.

Our unitholders are required to pay income taxes on their share of our taxable income even if they do not receive any cash distributions from us. A unitholder's share of our taxable income, and its relationship to any distributions we make, may be affected by a variety of factors, including our economic performance, transactions in which we engage or changes in law and may be substantially different from any estimate we make in connection with a unit offering.

A unitholder's allocable share of our taxable income will be taxable to the unitholder, which may require the unitholder to pay federal income taxes and, in some cases, state and local income taxes, even if the unitholder receives cash distributions from us that are less than the actual tax liability that results from that income or no cash distributions at all.

A unitholder's share of our taxable income, and its relationship to any distributions we make, may be affected by a variety of factors, including our economic performance, which may be affected by numerous business, economic, regulatory, legislative, competitive and political uncertainties beyond our control, and certain transactions in which we might engage. For example, we may engage in transactions that produce substantial taxable income allocations to some or all of our unitholders without a corresponding increase in cash distributions to our unitholders, such as a sale or exchange of assets, the proceeds of which are reinvested in our business or used to reduce our debt, or an actual or deemed satisfaction of our indebtedness for an amount less than the adjusted issue price of the debt. The ratio of a unitholder's share of taxable income to the cash received by it may also be affected by changes in law. For instance, under the Tax Cuts and Jobs Act, subject to the exceptions in the Coronavirus Aid, Relief, and Economic Security Act, or the CARES Act, discussed below, for taxable years beginning after 2017 the net interest expense deductions of certain business entities, including us, are limited to 30% of such entity's "adjusted taxable income," which is generally taxable income with certain modifications. For the purposes of this limitation, our adjusted taxable income is computed without regard to any business interest expense or business interest income, and in the case of taxable years beginning before January 1, 2022, any deduction allowable for depreciation, amortization, or depletion to the extent such depreciation, amortization, or depletion is not capitalized into cost of goods sold with respect to inventory. For our 2020 taxable year, the CARES Act increases the 30% adjusted taxable income limitation to 50%, unless we elect not to apply such increase. For purposes of determining our 50% adjusted taxable income limitation, we may elect to substitute our 2020 adjusted taxable income with our 2019 adjusted taxable income, which may result in a greater business interest expense deduction. In addition, unitholders may treat 50% of any excess business interest allocated to them in 2019 as deductible in the 2020 taxable year without regard to the 2020 business interest expense limitations. The remaining 50% of such unitholder's excess business interest is carried forward and subject to the same limitations as other taxable years. If the limit applies, a unitholder's taxable income allocations will be more (or its net loss allocations will be less) than would have been the case absent the limitation.

From time to time, in connection with an offering of our units, we may state an estimate of the ratio of federal taxable income to cash distributions that a purchaser of units in that offering may receive in a given period. These estimates depend in part on factors that are unique to the offering with respect to which the estimate is stated, so the expected ratio applicable to other units will be different, and in many cases less favorable, than these estimates. Moreover, even in the case of units purchased in the offering to which the estimate relates, the estimate may be incorrect, due to the uncertainties described above, challenges by the IRS to tax reporting positions which we adopt, or other factors. The actual ratio of taxable income to cash distributions could be higher or lower than expected, and any differences could be material and could materially affect the value of the common units.

If the IRS contests the federal income tax positions we take, the market for our common units may be adversely impacted and the cost of any IRS contest would likely reduce our distributable cash flow to unitholders.

We have not requested a ruling from the IRS with respect to our treatment as a partnership for federal income tax purposes. The IRS may adopt positions that differ from the conclusions of our counsel expressed in a prospectus or from the positions we take, and the IRS's positions may ultimately be sustained. It may be necessary to resort to administrative or court proceedings to sustain some or all of our counsel's conclusions or the positions we take and such positions may not ultimately be sustained. A court may not agree with some or all of our counsel's conclusions or the positions we take. Any contest with the IRS, and the outcome of any IRS contest, may have a materially adverse effect on the market for our common units and the price at which they trade. In addition, our costs of any contest with the IRS would be borne indirectly by our unitholders and our general partner because the costs would likely reduce our distributable cash flow to our unitholders.

If the IRS makes audit adjustments to our income tax returns for tax years beginning after 2017, the IRS (and some states) may collect any resulting taxes (including any applicable penalties and interest) directly from us, in which case we may require our unitholders and former unitholders to reimburse us for such taxes (including any applicable penalties or interest) or, if we are required to bear such payment, our cash available for distribution to our unitholders might be substantially reduced.

Pursuant to the Bipartisan Budget Act of 2015, if the IRS makes audit adjustments to our income tax returns for tax years beginning after 2017, it may collect any resulting taxes (including any applicable penalties and interest) directly from us. We will generally have the ability to shift any such tax liability to our general partner and our unitholders in accordance with their interests in us during the tax year under audit, but there can be no assurance that such election will be practical, permissible or effective under all circumstances, or that we will be able to (or choose to) effect corresponding shifts in state income or similar tax liability resulting from the IRS adjustment in states in which we do business in the year under audit or in the adjustment year. If we make payments of taxes, penalties and interest resulting from audit adjustments, we may require our unitholders and former unitholders to reimburse us for such taxes (including any applicable penalties or interest) or, if we are required to bear

such payment, our cash available for distribution to our unitholders might be substantially reduced. In addition, because payment would be due during the year in which the audit is completed, unitholders during that year would bear the burden of the adjustment even if they were not unitholders during the audited taxable year.

In the event the IRS makes an audit adjustment to our income tax returns and we do not or cannot shift the liability to our unitholders in accordance with their interests in us during the year under audit, we will generally have the ability to request that the IRS reduce the determined underpayment by the amount of any suspended passive loss carryovers of specified unitholders (without any compensation from us to such unitholders). Such reduction, if approved by the IRS, will be binding on any affected unitholders.

Tax gain or loss on the disposition of our common units could be more or less than expected.

If any of our unitholders sells their common units, such unitholders must recognize a gain or loss for federal income tax purposes equal to the difference between the amount realized and such unitholder's tax basis in those common units. Because distributions in excess of such unitholder's allocable share of our net taxable income decrease such unitholder's tax basis in such unitholder's common units, the amount, if any, of such prior excess distributions with respect to the common units such unitholder sells will, in effect, become taxable income if such unitholder sells such common units at a price greater than its tax basis in those common units, even if the price such unitholder receives is less than its original cost. Furthermore, a substantial portion of the amount realized on any sale or other disposition of such unitholder's common units, whether or not representing gain, may be taxed as ordinary income due to potential recapture items, including depreciation recapture. In addition, because the amount realized includes a unitholder's share of our nonrecourse liabilities, if a unitholder sells its common units, it may incur a tax liability in excess of the amount of cash it receives from the sale. Thus, a unitholder may recognize both ordinary income and capital loss from the sale of units if the amount realized on a sale of such units is less than the unitholder's adjusted basis in the units. Net capital loss may only offset capital gains and, in the case of individuals, up to \$3,000 of ordinary income per year. In the taxable period in which a unitholder sells its common units, such unitholder may recognize ordinary income from our allocations of income and gain to such unitholder prior to the sale and from recapture items that generally cannot be offset by any capital loss recognized upon the sale of units.

Tax-exempt entities and non-U.S. persons face unique tax issues from owning our common units that may result in adverse tax consequences to them.

Investment in our common units by tax-exempt entities, such as employee benefit plans and individual retirement accounts (IRAs), and non-U.S. persons raises issues unique to them. For example, virtually all of our income allocated to organizations that are exempt from federal income tax, including IRAs and other retirement plans, will be unrelated business taxable income (UBTI) and will be taxable to the exempt organization as UBTI on the exempt organization's tax return in the year the exempt organization is allocated the income. Tax-exempt entities should consult a tax advisor before investing in our common units.

Non-U.S. unitholders are generally taxed and subject to income tax filing requirements by the United States on income effectively connected with a U.S. trade or business. Income allocated to non-U.S. unitholders will generally be considered to be "effectively connected" with a U.S. trade or business. As a result, distributions to non-U.S. persons will be reduced by withholding taxes at the highest applicable effective tax rate, and non-U.S. persons will be required to file U.S. federal income tax returns and pay tax on their share of our taxable income.

Moreover, the transferee of an interest in a partnership that is engaged in a U.S. trade or business is generally required to withhold 10.0% of the amount realized by the transferor unless the transferor certifies that it is not a foreign person. While the "amount realized" generally includes a partner's share of the partnership's liabilities, recently issued Treasury regulations provide that the "amount realized" on a transfer of an interest in a publicly traded partnership, such as our common units, will generally be the amount of gross proceeds paid to the broker effecting the applicable transfer on behalf of the transferor, and thus will be determined without regard to any decrease in that partner's share of a publicly traded partnership's liabilities. The Treasury regulations further provide that withholding on a transfer of an interest in a publicly traded partnership will not be imposed on a transfer that occurs prior to January 1, 2022, and after that date, if effected through a broker, the obligation to withhold is imposed on the transferor's broker. Non-U.S. persons should consult a tax advisor before investing in our common units.

We treat each holder of our common units as having the same tax benefits without regard to the actual common units held. The IRS may challenge this treatment, which could adversely affect the value of the common units.

Because we cannot match transferors and transferees of common units and because of other reasons, we have adopted depreciation and amortization positions that may not conform to all aspects of existing Treasury Regulations. A successful IRS challenge to those positions could adversely affect the amount of tax benefits available to our unitholders. A successful IRS challenge also could affect the timing of these tax benefits or the amount of gain from a unitholder's sale of common units and could have a negative impact on the value of our common units or result in audit adjustments to such unitholder's tax returns.

We generally prorate our items of income, gain, loss and deduction for U.S. federal income tax purposes between transferors and transferees of our units each month based upon the ownership of our units on the first day of each month, instead of on the basis of the date a particular unit is transferred. The IRS may challenge this treatment, which could change the allocation of items of income, gain, loss and deduction among our unitholders.

We generally prorate our items of income, gain, loss and deduction for U.S. federal income tax purposes between transferors and transferees of our units each month based upon the ownership of our units on the first day of each month, instead of on the basis of the date a particular unit is transferred. Treasury Regulations allow a similar monthly simplifying convention for taxable years beginning on or after August 3, 2015. However, such regulations do not specifically authorize the use of the proration method we have adopted. If the IRS were to challenge our proration method or new Treasury Regulations were issued, we may be required to change the allocation of items of income, gain, loss and deduction among our unitholders.

A unitholder whose common units are loaned to a "short seller" to cover a short sale of common units may be considered as having disposed of those common units. If so, such unitholder would no longer be treated for federal income tax purposes as a partner with respect to those common units during the period of the loan and may recognize gain or loss from the disposition.

Because a unitholder whose common units are loaned to a "short seller" to cover a short sale of common units may be considered as having disposed of the loaned common units, such unitholder may no longer be treated for federal income tax purposes as a partner with respect to those common units during the period of the loan to the short seller and may recognize gain or loss from such disposition. Moreover, during the period of the loan to the short seller, any of our income, gain, loss or deduction with respect to those common units may not be reportable by the unitholder and any cash distributions received by the unitholder as to those common units could be fully taxable as ordinary income. Therefore, our unitholders desiring to assure their status as partners and avoid the risk of gain recognition from a loan to a short seller are urged to consult a tax advisor to discuss whether it is advisable to modify any applicable brokerage account agreements to prohibit their brokers from loaning their common units.

We have adopted certain valuation methodologies and monthly conventions for U.S. federal income tax purposes that may result in a shift of income, gain, loss and deduction between our general partner and our unitholders. The IRS may challenge this treatment, which could adversely affect the value of the common units.

When we issue additional units, or engage in certain other transactions, we will determine the fair market value of our assets and allocate any unrealized gain or loss attributable to our assets to the capital accounts of our unitholders and our general partner. Our methodology may be viewed as understating the value of our assets. In that case, there may be a shift of income, gain, loss and deduction between certain unitholders and our general partner, which may be unfavorable to such unitholders. Moreover, under our valuation methods, subsequent purchasers of common units may have a greater portion of their Internal Revenue Code Section 743(b) adjustment allocated to our tangible assets and a lesser portion allocated to our intangible assets. The IRS may challenge our valuation methods, or our allocation of the Section 743(b) adjustment attributable to our tangible and intangible assets, and allocations of taxable income, gain, loss and deduction between our general partner and certain of our unitholders.

A successful IRS challenge to these methods or allocations could adversely affect the amount of taxable income or loss being allocated to our unitholders. It also could affect the amount of taxable gain from our unitholders' sale of common units and could have a negative impact on the value of the common units or result in audit adjustments to our unitholders' tax returns without the benefit of additional deductions.

As a result of investing in our common units, our unitholders will likely be subject to state and local taxes and return filing requirements in jurisdictions where we operate or own or acquire properties.

In addition to federal income taxes, our unitholders will likely be subject to other taxes, including state and local taxes, unincorporated business taxes and estate, inheritance or intangible taxes that are imposed by the various jurisdictions in which we conduct business or own property now or in the future, even if they do not live in any of those jurisdictions. Our unitholders will likely be required to file state and local income tax returns and pay state and local income taxes in some or all of these various jurisdictions. Further, our unitholders may be subject to penalties for failure to comply with those requirements. We currently own property and conduct business in a number of states, most of which currently impose a personal income tax on individuals, and most of which also impose an income or similar tax on corporations and certain other entities. As we make acquisitions or expand our business, we may own property or conduct business in additional states that impose an income tax or similar tax. In certain states, tax losses may not produce a tax benefit in the year incurred and also may not be available to offset income in subsequent tax years. Some states may require us, or we may elect, to withhold a percentage of income from amounts to be distributed to a unitholder who is not a resident of the state. Withholding, the amount of which may be greater or less than a particular unitholders' income tax liability to the state, generally does not relieve a nonresident unitholder from the obligation to file an income tax return. Amounts withheld may be treated as if distributed to unitholders for purposes of determining the amounts distributed by us.

Compliance with and changes in tax laws could adversely affect our performance.

We are subject to extensive tax laws and regulations, including federal and state income taxes and transactional taxes such as excise, sales/use, payroll, franchise and ad valorem taxes. New tax laws and regulations and changes in existing tax laws and regulations are continuously being enacted that could result in increased tax expenditures in the future. Many of these tax liabilities are subject to audits by the respective taxing authority. These audits may result in additional taxes as well as interest and penalties.

Item 1B. Unresolved Staff Comments.

None.

Item 2. Properties

Our material properties consist of our principal executive offices, gathering systems, processing plants, transportation systems and storage facilities. Our principal executive offices are located in approximately 154,584 square feet of leased office space at 499 West Sheridan Avenue, Suite 1500, Oklahoma City, Oklahoma 73102. For descriptions of the location and general character of our other material properties, please see Item 1. "Business—Description of Our Business."

Our processing plants are located on fee property, except for our Roger Mills plant which is located on leased property. Our other gathering, processing, transportation, and storage assets are located on property that we have the right to use under easements, leases, licenses, or permits granted by governmental agencies, American Indian tribes, railroads, utilities, and other third parties. In some cases, title to our properties or other land rights may be subject to renewals, require periodic payments, or be subject to revocation at the option of the grantor. For example, certain easements granted across American Indian allotted land to which title is held in trust by the United States are subject to renewal, and certain licenses and permits granted by governmental agencies are subject to revocation at the option of the grantor. In other cases, title to our property or other land rights may be subject to encumbrances, restrictions, or imperfections. For example, our title in certain instances may be subject to liens that are not subordinated to our rights, and our title in certain locations may reflect names of predecessors until we have made the appropriate filings. We believe that we generally have sufficient title to our properties and other land rights necessary to operate our assets and conduct our business, subject to such renewals, period payments, revocation rights, restrictions, encumbrances and imperfections that do not materially either detract from the value of our assets or interfere with the conduct of our business.

Item 3. Legal Proceedings

In the normal course of business, we are confronted with issues or events that may result in a contingent liability. These generally relate to lawsuits or claims made by third parties, including governmental agencies. When appropriate, management consults with legal counsel and other appropriate experts to assess the claim. If, in management's opinion, we have incurred a

probable loss as set forth by GAAP, an estimate is made of the loss and the appropriate accounting entries are reflected in our Consolidated Financial Statements.

At the present time, based on currently available information, management believes that any reasonably possible losses in excess of accrued amounts arising out of pending or threatened lawsuits or claims would not be quantitatively material to our financial statements and would not have a material adverse effect on our consolidated financial position, results of operations or cash flows.

Item 4. Mine Safety Disclosures

Not applicable.

Part II

Item 5. Market for Registrant's Common Equity, Related Stockholder Matters and Issuer Purchases of Equity Securities

Market Information

Our common units are listed on the NYSE under the symbol "ENBL."

Holders

As of January 29, 2021, there were 435,565,067 common units outstanding and approximately 15 unitholders of record of our common units. This number does not include unitholders whose units are held in trust by other entities. The actual number of unitholders is greater than the number of holders of record.

Distributions to Common Units

Our minimum quarterly distribution to our common units as set forth in the Partnership Agreement is \$0.2875 per common unit per quarter. Our current quarterly distribution is \$0.16525 per common unit per quarter. There is no guarantee that we will pay any specific distribution on our common units in any quarter, and we have no obligation to pay in arrears any distribution below the minimum quarterly distribution. For more information on cash distributions, see Item 7. "Management's Discussion and Analysis of Financial Condition and Results of Operation — Liquidity and Capital Resources" contained herein.

Equity Compensation Plans

The information relating to our equity compensation plans required by Item 5 is incorporated by reference to such information as set forth in Item 12. "Security Ownership of Certain Beneficial Owners and Management and Related Stockholder Matters" contained herein.

Item 6. Selected Financial Data

The following tables set forth, for the periods and as of the dates indicated, the selected historical financial and operating data of Enable Midstream Partners, LP, which is derived from the historical books and records of the Partnership. The selected historical financial data should be read together with Item 7. "Management's Discussion and Analysis of Financial Condition and Results of Operations" and the Consolidated Financial Statements and accompanying notes in Item 8. "Financial Statements and Supplementary Data."

	Year Ended December 31,									
		2020		2019		2018		2017		2016
			(In millions, except for per		r unit data)					
Results of Operations Data:										
Revenues (1)	\$	2,463	\$	2,960	\$	3,431	\$	2,803	\$	2,272
Cost of natural gas and natural gas liquids, excluding depreciation and amortization (1)		965		1,279		1,819		1,381		1,017
Operation and maintenance, General and administrative		516		526		501		464		465
Depreciation and amortization		420		433		398		366		338
Impairments of property, plant and equipment and goodwill		28		86		_		_		9
Taxes other than income tax		69		67		65		64		58
Operating income		465		569		648		528		385
Interest expense		(178)		(190)		(152)		(120)		(99)
Equity in earnings (losses) of equity method affiliates, net		(210)		17		26		28		28
Other, net		6		3		_		_		
Income before income tax		83		399		522		436		314
Income tax (benefit) expense				(1)		(1)		(1)		1
Net income	\$	83	\$	400	\$	523	\$	437	\$	313
Less: Net income (loss) attributable to noncontrolling interests		(5)		4		2		1		1
Net income attributable to limited partners	\$	88	\$	396	\$	521	\$	436	\$	312
Less: Series A Preferred Unit distributions		36		36		36		36		22
Net income attributable to common and subordinated units	\$	52	\$	360	\$	485	\$	400	\$	290
Basic earnings per common limited partner unit	\$	0.12	\$	0.83	\$	1.12	\$	0.92	\$	0.69
Diluted earnings per common limited partner unit	\$	0.12	\$	0.82	\$	1.11	\$	0.92	\$	0.69
Basic and diluted earnings per subordinated limited partner unit (2)	\$	_	\$	_	\$	_	\$	0.93	\$	0.68
Distributions declared per unit (3)	\$	0.6610	\$	1.3095	\$	1.2720	\$	1.2720	\$	1.2720

⁽¹⁾ Revenues and Cost of natural gas and natural gas liquids, excluding depreciation and amortization are shown under the guidance of ASC 606 for 2020, 2019 and 2018 and under ASC 605 for 2017 and prior.

⁽³⁾ Distributions are in accordance with the Partnership Agreement. Distributions declared per unit relate to common and subordinated units.

	December 31,								
	2020			2019	2018		2017		2016
	· ·				(Iı	n millions)			
Balance Sheet Data (at period end):									
Property, plant and equipment, net	\$	10,665	\$	10,870	\$	10,871	\$	10,355	\$ 10,143
Total assets		11,729		12,266		12,444		11,593	11,212
Total debt (1)		4,201		4,375		4,278		3,450	2,993
Partners' Equity		7,095		7,409		7,618		7,654	7,794

⁽¹⁾ Total debt includes unamortized debt expenses.

⁽²⁾ Basic and diluted earnings per subordinated unit reflect net income attributable to the Partnership. The financial tests required for conversion of all subordinated units were met and the 207,855,430 outstanding subordinated units converted into common units on a one-for-one basis on August 30, 2017.

		Year Ended December 31,						
	_	2020	2019		2018	2017		2016
		(In millions, except for operating data)						
Cash Flow Data:								
Net cash flows provided by (used in):								
Operating activities	\$	757	\$ 942	\$	924	\$ 834	\$	721
Investing activities		(182)	(430)		(1,154)	(706)	(367)
Financing activities		(576)	(530)		233	(132))	(335)
Other Financial Data (1):								
Gross margin	\$	1,498	\$ 1,681	\$	1,612	\$ 1,422	\$	1,255
Adjusted EBITDA		988	1,147		1,074	924		873
DCF		670	784		760	660		639
Operating Data:								
Natural gas gathered volumes—TBtu		1,558	1,666		1,637	1,300		1,143
Natural gas gathered volumes—TBtu/d		4.26	4.56		4.48	3.56		3.13
Natural gas processed volumes—TBtu (2)		802	925		877	715		658
Natural gas processed volumes—TBtu/d (2)		2.19	2.53		2.40	1.96		1.80
NGLs produced—MBbl/d (2)(3)		123.66	128.58		129.98	90.11		78.70
NGLs sold—MBbl/d (3)(4)		128.40	131.59		132.06	92.21		78.16
Condensate sold—MBbl/d		6.48	7.41		5.90	4.79		5.27
Crude oil and condensate gathered volumes—MBbl/d		124.84	128.46		41.07	25.56		25.00
Transported volumes—TBtu		1,993	2,254		2,028	1,838		1,788
Transported volumes—TBtu/d		5.45	6.18		5.56	5.04		4.88
Interstate firm contracted capacity—Bcf/d		6.05	6.31		5.94	6.21		7.04
Intrastate average deliveries—TBtu/d		1.79	2.14		2.08	1.88		1.72

⁽¹⁾ See "Reconciliations of Non-GAAP Financial Measures" in Item 7. "Management's Discussion and Analysis of Financial Condition and Results of Operations" for a reconciliation of Gross margin, Adjusted EBITDA and DCF to their most directly comparable financial measure calculated and presented in accordance with GAAP.

Item 7. Management's Discussion and Analysis of Financial Condition and Results of Operations

Overview

The following discussion and analysis of our financial condition and results of operations should be read in conjunction with "Financial Statements and Supplementary Data" and "Notes to the Consolidated Financial Statements" included in Item 8 of this report. Our 2018 financial conditions and results of operations, as well as the discussion of our year-to-year comparisons between financial conditions and results of operations for 2019 and 2018 can be found in Item 7. "Management's Discussion and Analysis of Financial Condition and Results of Operations" of our Annual Report on Form 10-K for the fiscal year ended December 31, 2019.

Our assets and operations are organized into two reportable segments: (i) gathering and processing and (ii) transportation and storage. For more information related to our segments, see Item 1. "Business—Description of Our Business"

Energy Transfer Merger

On February 16, 2021, we entered into a definitive merger agreement (the "merger agreement" and the transactions contemplated therein, the "merger") with Energy Transfer, pursuant to which, and subject to the conditions of the merger agreement, all outstanding common units of the Partnership will be acquired by Energy Transfer in an all-equity transaction.

⁽¹⁾ Includes volumes under third-party processing arrangements.

⁽²⁾ Excludes condensate.

⁽³⁾ NGLs sold includes volumes of NGLs withdrawn from inventory or purchased for system balancing purposes.

Under the terms of the merger agreement, our common unitholders will receive 0.8595 of one common unit representing limited partner interests in Energy Transfer for each common unit of the Partnership. The transaction was approved by the boards of directors of the general partners of both partnerships and the Conflicts Committee of our Board of Directors and is anticipated to close in mid-2021. The transaction is subject to the receipt of the required approvals from the holders of a majority of our common units, regulatory approvals, and other customary closing conditions. See Item 1A. "Risk Factors" for a discussion of risks related to the Energy Transfer merger. For additional information regarding the merger agreement and our Board of Directors' process and rationale for the merger, please see the consent solicitation statement/prospectus and other documents filed with the SEC when they become available.

Liquidity and Capital Resources

Our principal liquidity and capital resources requirements are to finance operations, fund capital expenditures and acquisitions, make cash distributions and satisfy any indebtedness obligations. We expect that our liquidity and capital resource needs will be met by our sources of liquidity, which as of December 31, 2020, included cash on hand, operating cash flow, proceeds from commercial paper issuances, borrowings under our revolving credit facility, debt issuances and the issuance of equity. For more information on our commercial paper program, our revolving credit agreement, our other outstanding debt agreements and preferred equity, please see Note 7 "Partners' Equity" and Note 12 "Debt" in the Notes to the Consolidated Financial Statements under Item 8. "Financial Statements and Supplementary Data."

Cash on hand and operating cash flow can be subject to fluctuations due to trends and uncertainties that are beyond our control. Likewise, our ability to issue commercial paper, equity and debt and our ability to obtain credit facilities on favorable terms may be impacted by a variety of market factors as well as fluctuations in our results of operations. For more information on conditions impacting our liquidity and capital resources, see "Results of Operations—Trends and Uncertainties Affecting Results of Operations." For further discussion of risks related to our liquidity and capital resources, see Item 1A. "Risk Factors."

Working Capital

Working capital is the difference in our current assets and our current liabilities. Working capital is an indication of liquidity and potential need for short-term funding. The change in our working capital requirements are driven generally by debt maturities, changes in accounts receivable, accounts payable, commodity prices, credit extended to, and the timing of collections from, customers, and the level and timing of spending for maintenance and expansion activity. As of December 31, 2020, we had a working capital deficit of \$201 million. The deficit is primarily due to \$250 million of commercial paper outstanding as of December 31, 2020. We utilize our commercial paper program and revolving credit facility to manage the timing of cash flows and fund short-term working capital deficits.

Cash Flows

The following tables reflect cash flows for the applicable periods:

	Year Ended December 31,			
	2020 20		019	
	(In n	(In millions)		
Net cash provided by operating activities	\$ 757	\$	942	
Net cash used in investing activities	(182))	(430)	
Net cash used in financing activities	(576))	(530)	

Operating Activities

The decrease of \$185 million, or 20%, in net cash provided by operating activities for the year ended December 31, 2020 as compared to the year ended December 31, 2019 is primarily due to a decrease in net income of \$317 million and a decrease of \$37 million in the timing of cash receipts and disbursements and changes in other working capital assets and liabilities, partially offset by an increase in adjustments for non-cash items of \$169 million, which is primarily related to an increase in losses of equity in earnings of equity method affiliate, offset by a decrease in impairments of property, plant and equipment and goodwill.

Investing Activities

The decrease of \$248 million, or 58%, in net cash used in investing activities for the year ended December 31, 2020 as compared to the year ended December 31, 2019 was primarily due to lower capital expenditures of \$217 million, an increase in proceeds of \$19 million due to the sale of the Partnership's interest in the Bistineau Storage Facility in 2020, and an increase in other investing inflows of \$12 million.

Financing Activities

Net cash used in financing activities increased \$46 million, or 9%, for the year ended December 31, 2020 as compared to the year ended December 31, 2019. Our primary financing activities consist of the following:

	Year Ended December 31			1,
	2020		2019	,
		(In millions)		
Increase (decrease) in short-term debt	\$	95	\$	(494)
Net proceeds of term loans		_		800
Net repayments of Revolving Credit Facility		_	((250)
Repayment of 2019 Notes		_	((500)
Proceeds from 2029 Notes, net of issuance costs		_		544
Repurchase of 2029 Senior Notes and 2044 Senior Notes		(17)		_
Repayment of EOIT Senior Notes		(250)		_
Distributions		(402)	((605)
Cash paid for employee equity-based compensation		(2)		(25)

Capital Requirements

The midstream business is capital intensive and can require significant investment to maintain and upgrade existing operations, connect new wells to the system, organically grow into new areas and comply with environmental and safety regulations. Our capital requirements generally consist of the following:

- maintenance capital expenditures, which are cash expenditures (including expenditures for the construction or development of new capital assets
 or the replacement, improvement or expansion of existing capital assets) made to maintain, over the long-term, our operating capacity or
 operating income; and
- expansion capital expenditures, which are cash expenditures incurred for acquisitions or capital improvements that we expect will increase our
 operating income or operating capacity over the long-term.

For the year ending December 31, 2020, expansion capital expenditures were \$108 million and maintenance capital expenditures were \$107 million. Our future expansion capital expenditures may vary significantly from period to period based on commodity prices, producer activities and the investment opportunities available to us. We expect to fund future capital expenditures from cash flow generated from our operations, issuances of commercial paper, borrowings under our Revolving Credit Facility, new debt offerings or the issuance of additional partnership units. Issuances of equity or debt in the capital markets may not, however, be available to us on acceptable terms.

Distributions of Available Cash

General

Our Partnership Agreement requires that, within 60 days after the end of each quarter, we distribute all of our Available Cash (defined below) to unitholders of record on the applicable record date.

Definition of Available Cash

Available cash is defined in our Partnership Agreement, which is an exhibit to this Annual Report on Form 10-K. Available cash generally means, for any quarter, all cash and cash equivalents on hand at the end of that quarter:

- *less*, the amount of cash reserves established by our general partner to:
 - provide for the proper conduct of our business (including cash reserves for our future capital expenditures, future acquisitions and anticipated future debt service requirements and refunds of collected rates reasonably likely to be refunded as a result of a settlement or hearing related to FERC rate proceedings or rate proceedings under applicable law subsequent to that quarter);
 - o comply with applicable law, any of our debt instruments or other agreements;
 - provide funds for distributions to our unitholders and to our general partner for any one or more of the next four quarters (provided that
 our general partner may not establish cash reserves for distributions if the effect of the establishment of such reserves will prevent us
 from distributing the minimum quarterly distribution on all common units and any cumulative arrearages on such common units for the
 current quarter); or
 - provide funds for distributions on our preferred units;
- plus, if our general partner so determines, all or any portion of the cash on hand on the date of determination of available cash for the quarter resulting from working capital borrowings made subsequent to the end of such quarter.

Minimum Quarterly Distribution

The Minimum Quarterly Distribution, as set forth in the Partnership Agreement, is \$0.2875 per unit per quarter, or \$1.15 per unit on an annualized basis to the extent we have sufficient cash from our operations after the establishment of cash reserves and the payment of costs and expenses, including reimbursements of expenses to our general partner. Our current quarterly distribution is \$0.16525 per unit, or \$0.661 per unit annualized. However, there is no guarantee that we will pay any specific distribution on our common units in any quarter, and we have no obligation to pay in arrears any distribution below the minimum quarterly distribution. Even if our cash distribution policy is not modified or revoked, the amount of distributions paid under our policy and the decision to make any distribution is determined by our general partner, taking into consideration the terms of our Partnership Agreement. Please see Note 12 "Debt" in the Notes to the Consolidated Financial Statements under Item 8. "Financial Statements and Supplementary Data" for a discussion of the restrictions included in our credit agreement that may restrict our ability to make distributions.

Percentage Allocations of Available Cash from Operating Surplus

The following table illustrates the percentage allocations of available cash from operating surplus between the unitholders and our general partner (through the incentive distribution rights) based on the specified target distribution levels. The amounts set forth under "Marginal Percentage Interest in Distributions" are the percentage interests of our general partner and the unitholders in any available cash from operating surplus we distribute up to and including the corresponding amount in the column "Total Quarterly Distribution Per Unit Target Amount." The percentage interests shown for our unitholders for the minimum quarterly distribution are also applicable to quarterly distribution amounts that are less than the minimum quarterly distribution. The percentage interests set forth below for our general partner assume that our general partner has not transferred its incentive distribution rights and that there are no arrearages on common units.

	Total Quarterly	Marginal Per Interest in Dist			
	Distribution Per Unit Target Amount	Genera Unitholders Partne			
Minimum Quarterly Distribution	\$0.2875	100.0 %	— %		
First Target Distribution	up to \$0.330625	100.0 %	— %		
Second Target Distribution	above \$0.330625 up to \$0.359375	85.0 %	15.0 %		
Third Target Distribution	above \$0.359375 up to \$0.431250	75.0 %	25.0 %		
Thereafter	above \$0.431250	50.0 %	50.0 %		

In determining the amount of available cash for distributions to holders of common units, the Board of Directors determines the amount of cash reserves to set aside for our operations, including reserves for future working capital, maintenance capital expenditures, expansion capital expenditures, acquisitions and other matters, which will impact the amount of cash we are able to distribute to our unitholders. However, we expect that we will rely upon external financing sources,

including borrowings under our Revolving Credit Facility and issuances of debt and equity securities, as well as cash reserves, to fund our expansion capital expenditures including acquisitions. To the extent we are unable to finance growth externally and are unwilling to establish cash reserves to fund future expansions, our available cash for distributions will not significantly increase. In addition, because we distribute all of our available cash, we may not grow as quickly as businesses that reinvest their available cash to expand ongoing operations. To the extent we issue additional units in connection with any expansion capital expenditures including acquisitions, or to the extent we issue additional units ranking senior to our common units, the payment of distributions on those additional units may increase the risk that we will be unable to maintain or increase our per unit distribution level. There are no limitations in our Partnership Agreement or in the terms of our Revolving Credit Facility on our ability to issue additional units, including units ranking senior to the common units.

We paid or have authorized payment of the following cash distributions to common unitholders, as applicable, during the years ended December 31, 2020 and 2019 (in millions, except for per unit amounts):

Quarter Ended	Record Date	Payment Date	Per Unit Distribution		Per Unit Distribution		Per Unit Distribution		Per Unit Distribution		Per Unit Distribution		Per Unit Distribution		Per Unit Distribution		Per Unit Distribution		Per Unit Distribution		Total Cash Distrib	ution
2020																						
December 31, 2020 (1)	February 22, 2021	March 1, 2021	\$	0.16525	\$	72																
September 30, 2020	November 17, 2020	November 24, 2020		0.16525		72																
June 30, 2020	August 18, 2020	August 25, 2020		0.16525		72																
March 31, 2020	May 19, 2020	May 27, 2020		0.16525		72																
2019																						
December 31, 2019	February 18, 2020	February 25, 2020	\$	0.3305	\$	144																
September 30, 2019	November 19, 2019	November 26, 2019		0.3305		144																
June 30, 2019	August 20, 2019	August 27, 2019		0.3305		144																
March 31, 2019	May 21, 2019	May 29, 2019		0.318		138																

⁽¹⁾ The Board of Directors declared this \$0.16525 per common unit cash distribution on February 12, 2021, to be paid on March 1, 2021, to unitholders of record at the close of business on February 22, 2021.

The Partnership has 14,520,000 Series A Preferred Units outstanding as of December 31, 2020. Holders of the Series A Preferred Units receive a quarterly cash distribution on a non-cumulative basis if and when declared by the General Partner, and subject to certain adjustments, equal to an annual rate of: 10% on the stated liquidation preference of \$25.00 from the date of original issue to, but not including, the five year anniversary of the original issue date of February 18, 2016; and thereafter a percentage of the stated liquidation preference equal to the sum of the three-month LIBOR plus 8.5%. The Series A Preferred Units rank senior to the Partnership's common units with respect to the payment of distributions and, unless full distributions are paid on the Series A Preferred Units with respect to a quarter, we cannot declare or pay a distribution on common units with respect to that quarter. We intend to pay full distributions on Series A Preferred Units each quarter, however these distributions are not mandatory, and we do not have a legal obligation to pay these distributions. For more information on our Series A Preferred Units, see Note 7 "Partners' Equity" included in Item 8. "Financial Statements and Supplementary Data—Notes to the Consolidated Financial Statements."

We paid or have authorized payment of the following cash distributions to holders of the Series A Preferred Units during the years ended December 31, 2020 and 2019 (in millions, except for per unit amounts):

Quarter Ended	Record Date	Payment Date	Payment Date Per Unit Distribution		Total C	ash Distribution
2020						
December 31, 2020 (1)	February 12, 2021	February 12, 2021	\$	0.625	\$	9
September 30, 2020	November 3, 2020	November 13, 2020		0.625		9
June 30, 2020	August 4, 2020	August 14, 2020		0.625		9
March 31, 2020	May 5, 2020	May 15, 2020		0.625		9
2019						
December 31, 2019	February 7, 2020	February 14, 2020	\$	0.625	\$	9
September 30, 2019	November 5, 2019	November 14, 2019		0.625		9
June 30, 2019	August 2, 2019	August 14, 2019		0.625		9
March 31, 2019	April 29, 2019	May 15, 2019		0.625		9

⁽¹⁾ The Board of Directors declared a \$0.625 per Series A Preferred Unit cash distribution on February 12, 2021, to be paid on February 12, 2021 to Series A Preferred unitholders of record at the close of business on February 12, 2021.

Trends Affecting Liquidity and Capital Resources

Borrowing Capacity

Our Revolving Credit Facility and our 2019 Term Loan Agreement each contain a financial covenant limiting our ratio of consolidated funded indebtedness to consolidated earnings before interest, taxes, depreciation and amortization as of the last day of each fiscal quarter of less than or equal to 5.00 to 1.00. Our financial results, which have been impacted by the effects of preexisting oversupply conditions and exacerbated by the decrease in economic activity due to the COVID-19 pandemic, have lowered our aggregate borrowing capacity under our Revolving Credit Facility. As of December 31, 2020, our available borrowing capacity under our Revolving Credit Facility was approximately \$740 million. Considering these financial covenants, we believe that we will have sufficient cash flow and borrowing capacity to fully fund our business and expect to continue to proactively take steps to maintain sufficient liquidity and capital resources for our business. In 2020, we reduced our quarterly distribution per common unit and reduced our expansion capital expenditures, maintenance capital expenditures and operations and maintenance and general and administrative expenses from previously provided outlook for 2020. As a result of the measures we have undertaken, we were able to reduce the amount of our total debt. For more information on the preexisting oversupply conditions and COVID-19 Pandemic, including conditions impacting our cash on hand and cash flows, see "Results of Operations."

Capital Market Volatility

We may access the capital markets to fund our expansion capital expenditures, re-finance maturing debt obligations or for other general partnership purposes. In addition, our customers may also rely on the capital markets for similar purposes. Drivers of energy capital markets volatility can include, but are not limited to, fluctuations in commodity prices as well as other macro-economic factors. During periods of capital market volatility, investor interest in new or outstanding equity or debt securities can decline. Such declines in the energy capital markets may impact our business by limiting our or our customers' ability to issue equity or debt on satisfactory terms, or at all, which may limit our ability to expand our operations or make future acquisitions. In recent years, energy equity prices have underperformed the broader market as investors have favored other sectors. In addition, unit prices of midstream master limited partnerships have experienced volatility and amounts of equity capital raised in the public markets by these partnerships in total have been reduced in recent years. In response, we have focused on funding more of our expansion capital expenditures with internally generated cash flows. We expect for the capital markets to continue to be volatile in the near term and believe that maintaining financial flexibility will contribute to our ability to execute on our business strategies. See Part I, Item 1A. "Risk Factors—Risks Related to Our Business."

Results of Operations

Trends and Uncertainties Affecting Results of Operations

COVID-19 Pandemic

In March 2020, the World Health Organization categorized the outbreak of COVID-19 as a pandemic. The COVID-19 pandemic has led to significant economic disruption globally, including in the areas of the United States in which we operate. Governmental authorities took actions to limit the spread of COVID-19 through travel restrictions and stay-at-home orders, which caused many businesses to adjust, reduce or suspend activities. Concerns about global economic growth, as well as uncertainty regarding the timing, pace and extent of an economic recovery in the United States and abroad, have had a significant adverse impact on commodity prices and financial markets. COVID-19 cases in the United States have increased, creating additional uncertainty regarding the timing, pace and extent of an economic recovery in the United States.

Our gathering and processing and our transportation and storage assets have continued to operate as critical infrastructure necessary to support the supply of natural gas, NGLs and crude oil. Beginning in March 2020, we took action to protect the health and safety of our workers, while continuing to operate, and to maintain the safety and integrity of, our assets. Where possible, our employees have worked remotely to support our business. Where continuous remote work was not possible, we implemented strategies to reduce the likelihood of spreading the disease. In compliance with Center for Disease Control guidance, these strategies include requiring sick employees to stay home, conducting daily virtual health checks, implementing policies and practices for social distancing and wearing cloth face coverings, educating employees about steps they can take to protect themselves at work and at home, performing enhanced cleaning and disinfecting, limiting non-essential travel, and minimizing meetings and gatherings. For contractors, vendors, and suppliers who are necessary to support our operations on-site, we have required them to implement similar policies and practices.

In June 2020, we began to return some of those employees to the workplace who had been working remotely. As part of our return to work protocols, we implemented the same strategies described above to reduce the likelihood of spreading the disease. In addition, we continue to limit the number of employees in the workplace in order to maintain strict social distancing practices and made accommodations for employees at higher risk of severe illness. As infection and hospitalization rates have increased in areas where we operate, we have temporarily halted returning additional employees to the office. We intend to increase the number of employees in the workplace as conditions warrant, and we will continue to monitor for the emergence or resurgence of COVID-19 in our workplaces and in the communities where our employees are located.

Market Dynamics

Long-Term Outlook

During the past ten years, natural gas proved reserves and production in the United States grew significantly as natural gas prices have declined. Price decreases have primarily resulted from successful unconventional drilling in shale plays across the United States increasing supply. Increases in supply have been driven not only by exploration and production in natural gas plays in areas such as the Ark-La-Tex and Arkoma Basins, but also from associated natural gas production in liquids-rich areas such as the Anadarko and Williston Basins. While the increasing production from natural gas plays has been driven by increasing demand, including by power generators and the developing global market for LNG, the economics of associated natural gas are heavily tied to crude oil and NGLs pricing.

Natural gas will continue to be a critical component of energy demand in the United States and worldwide. Because natural gas has lower-emissions and is a practical fuel for a wide variety of applications, we anticipate that demand will continue to grow. As electric energy demand continues to grow, we believe that natural gas will continue to replace coal. As the global market for LNG continues to develop, we believe that natural gas supply in the United States is well-positioned to address demand in the United States, as well as in other areas of the world, including Western Europe and Asia. As the desire to lower emissions continues, we believe that natural gas will be seen as a practical alternative to higher-emissions liquids fuels, such as bunker fuels in international shipping.

Proved reserves and production of crude oil in the United States has also grown significantly. Supplies of crude oil have risen primarily from the success of unconventional drilling in tight oil plays across the United States, such as the Anadarko and Williston Basins. Liquid fuels derived from crude oil have remained a primary source of energy in the United States, and exports of crude oil and liquid fuels from the United States have risen dramatically over the last five years. Crude oil will continue to be a major component of energy demand in the United States and the world. As the supply of crude oil has

increased in the United States, we believe that the United States will continue to be a source of supply to the global crude oil market.

The markets for crude oil and natural gas have a history of significant price volatility. We believe that prices over the long term will continue to be driven by market supply and demand, with the demand side being driven by levels of economic activities, technology advances, consumer preference and government policies. On the supply side, prices may be significantly impacted by geopolitical events, regulatory measures, the actions of OPEC and other large government resource owners, and other factors. While renewable energy sources such as wind and solar will continue to grow, as will consumer and government pressure to decrease emissions, we believe that the energy market will remain diverse.

Current Commodity Price Environment

Our business is impacted by commodity prices which have declined and otherwise experienced significant volatility in recent years. Commodity prices impact the drilling and production of natural gas and crude oil in the areas served by our systems, and the volumes on our systems can be negatively impacted if producers decrease drilling and production in those areas served. Both our gathering and processing segment and our transportation and storage segment can be affected by drilling and production. Our gathering and processing segment primarily serves producers, and many producers utilize the services provided by our transportation and storage segment. A decrease in volumes on our systems due to a decrease in drilling or production by our producer customers could adversely affect the results of operations from our systems. In addition, our processing arrangements expose us to commodity price fluctuations. For more information regarding the impact of commodity prices, drilling and production on the volumes on our systems as well as our exposure to commodity prices under our processing arrangements, see Item 1A. "Risk Factors—Risks Related to Our Business."

We have attempted to mitigate the impact of commodity prices on our business by entering into hedges, focusing on contracting fee-based business and converting existing commodity-based contracts to fee-based contracts. For additional information regarding our commodity price risk, see Item 7A. "Quantitative and Qualitative Disclosures About Market Risk—Commodity Price Risk."

Impact of Oversupply and COVID-19 Pandemic

Prior to the COVID-19 pandemic, the price of natural gas, NGLs and crude oil had begun to decline due to oversupply. The price of, and global demand for, these commodities declined significantly during the first half of 2020 as a result of the ongoing economic effects of the COVID-19 pandemic and the significant governmental measures being implemented to control the spread of the virus. In addition, the dispute in the first quarter of 2020 over crude oil production levels between Russia and members of OPEC led by Saudi Arabia exacerbated the decline in the prices of NGLs and crude oil. Following the subsequent agreement in April 2020 by a coalition of nations, including Russia and Saudi Arabia, to reduce production of crude oil, and the increase in global economic activity as governmental measures implemented to control the pandemic have eased, the price of crude oil has begun to rise relative to the 2020 low. In response to crude oil price increases, crude oil, associated natural gas and NGL production has begun to increase. We anticipate that crude oil production may rise to pre-2020 levels as soon as the second half of 2022.

Financial markets have recently experienced extreme volatility as a result of the economic uncertainty arising out of the COVID-19 pandemic. Market volatility, together with deteriorating credit, liquidity concerns, decreasing production, and increasing inventories, resulted in decreases in investment in exploration and production. Producers announced and implemented plans to reduce production and decrease the drilling and completion of wells in response to these conditions. These plans included reductions in the exploration, development and production activity across our areas of operation. Prior to the COVID-19 pandemic, higher production and lower prices had resulted in historically high levels of natural gas inventories. As a result of decreases in production and increases in demand due to warmer than average summer weather and cooler than average winter weather, inventories of natural gas have been reduced. Natural gas production has begun to rise relative to 2020 production lows from both the reduction of supply from inventories and the increase in demand from the global LNG market due to weather related demand in Asia and Europe along with global economic activity as governmental measures implemented to control the COVID-19 pandemic have eased. However, diminished drilling of new wells and natural declines in production of existing wells have moderated production increases. We anticipate that natural gas production will remain flat to slightly increasing through at least 2022.

The effects of the COVID-19 pandemic, which have exacerbated commodity price volatility, may also increase counterparty credit risk. Some customers may encounter severe financial problems that could limit our ability to collect amounts owed to us or to enforce performance of other obligations under contractual arrangements. During the year ended December 31, 2020, seven of our customers filed for reorganization under Chapter 11 of the Bankruptcy Code. These

bankruptcies have not had, nor do we anticipate that these bankruptcies will result in a significant impact on our results of operations.

During the year ended December 31, 2020 as compared to the year ended December 31, 2019, our natural gas gathered volumes, processed volumes, transported volumes, crude oil and condensate gathered volumes, revenues and gross margin decreased. These decreases resulted primarily from reductions in the production of natural gas combined with reductions in the demand for natural gas, NGLs and crude oil. The reductions in supply and demand for these commodities, and the resulting decrease in demand for midstream services, were caused by the effects of preexisting oversupply conditions and exacerbated by the decrease in economic activity due to the COVID-19 pandemic. While we believe that the demand for midstream services will remain below 2019 levels for as long as these conditions persist, the results for our most recent period may not be indicative of our future results because of the continuing uncertainty surrounding future levels of production of natural gas, NGLs and crude oil and the demand for midstream services to move that production to markets, as well as uncertainty regarding the creditworthiness of our customers. For more information on our results, see —"Financial Results" below.

We continue to actively respond to the impacts of these developments on our business. On April 1, 2020, we announced distribution, capital and cost reductions intended to fortify our financial position, protect our balance sheet and ensure our liquidity. These measures included:

- A 50% reduction in our quarterly distribution per common unit from \$0.3305 to \$0.16525 to retain cash in order to provide funding for our capital investment program;
- A \$115 million reduction from the high end of the range of our previously provided expansion capital expenditures outlook for 2020, which
 limited our forecast expansion capital expenditures primarily to projects that serve incremental firm transportation commitments and support
 expected levels of contracted producer activity;
- A \$35 million decrease in forecast operations and maintenance and general and administrative expenses for 2020; and
- A reduction in maintenance capital of \$20 million, or 17%, from the midpoint of our previously provided outlook for 2020.

We reduced our quarterly distribution beginning with the distribution for the first quarter of 2020. Our expansion capital expenditures for 2020 of \$108 million were \$132 million below the \$240 million, which was the high end of the range of the financial outlook we reaffirmed in February 2020. Although our operations and maintenance and general and administrative expenses of \$516 million in 2020 were higher than the expenses we expected for the year in April 2020, this was primarily due to an unanticipated \$24 million net loss on the sale and retirement of assets. Our maintenance capital expenditures for 2020 of \$107 million were \$13 million below the midpoint of the financial outlook we reaffirmed in February 2020. Maintenance capital expenditures for 2020 were higher than originally contemplated in April 2020 due to unanticipated maintenance projects. As a result of the measures we have undertaken, we were able to reduce the amount of our total debt by \$178 million, from \$4.398 billion as of December 31, 2019 to \$4.220 billion as of December 31, 2020.

As part of the reduction in our operations and maintenance and general and administrative expenses, in the fourth quarter of 2019, we began a review of our organizational structure and staffing levels to maximize efficiency and flexibility. As a result of this review, we have reduced our positions by 165 through July 31, 2020. Of these 165 reductions, 134 were made between May 1, 2020 through July 31, 2020. In addition, in the fourth quarter of 2020, we offered a voluntary retirement program to a portion of our workforce. As a result of this program, we have reduced our total positions, net of anticipated backfills, by an additional 38 through February 12, 2021. We believe that these reductions will improve our long-term cost structure.

We were not eligible and did not receive any assistance under the Paycheck Protection Program. Under the CARES Act, we elected to defer employer payroll taxes incurred in 2020, into 2021 and 2022. Additionally, we elected to apply the net operating loss carryback provisions of the CARES Act to Enable Midstream Services. Applying these provisions will not significantly impact our short-term or long-term liquidity needs.

We cannot currently predict the duration and extent of the impact of the COVID-19 pandemic on the financial and commodity markets, or the duration and extent of the impact global oversupply on the production of natural gas, NGLs and crude oil or the demand for midstream services. Depending upon the duration and extent of reduced economic activity from the COVID-19 pandemic and attendant reduction in demand for hydrocarbons, as well as the global oversupply of natural gas, NGLs and crude oil and the attendant reduction in producer activities and energy commodity prices, we may experience asset impairments in future reporting periods.

Recent Developments

Dakota Access Pipeline

On July 6, 2020, the federal district court for the District of Columbia issued an order requiring Dakota Access Pipeline to be shut down and emptied of crude oil by August 5, 2020, pending the completion of an environmental impact analysis for the pipeline. Substantially all of the crude oil gathered by our Williston Basin crude oil systems is delivered indirectly for transport to Dakota Access Pipeline. Although the crude oil gathered by our Williston Basin crude oil systems may also be delivered for transport to other pipelines, such as BakkenLink Pipeline and Enbridge North Dakota Pipeline, a shutdown of the Dakota Access Pipeline, or any other significant pipeline providing transportation services from the Williston Basin, would likely result in the shut-in of wells connected to our Williston Basin crude oil systems if our customer is unable to obtain sufficient capacity on those pipelines at an effective cost.

On September 4, 2020, the Corps submitted to the Federal Register notice of intent to prepare an environmental impact statement in connection with Dakota Access Pipeline's application for an easement under Lake Oahe. On January 26, 2021, the DC Circuit affirmed the vacatur of the easement, but declined to require the pipeline to shut down while an Environment Impact Statement is prepared. However, the DC Circuit stated that the Corps may require the pipeline to cease operations while the Corps performs the required environmental review.

Additionally, on October 16, 2020, the Standing Rock Sioux Tribe and the Cheyenne River Sioux Tribe filed a motion in district court for a permanent injunction suspending operations of the Dakota Access Pipeline under Lake Oahe pending completion of the court-ordered environmental impact statement. The district court has not yet ruled on the motion.

Although the threatened shutdown of Dakota Access Pipeline is not imminent, a shutdown could occur if Dakota Access Pipeline is ordered to shut down by the District Court or the Corps either does not grant Dakota Access Pipeline an easement following the completion of the environmental impact statement or determines that, under the Corps regulations, Dakota Access Pipeline must be shut down while the environmental impact statement is prepared. We are unable to predict whether any such pipeline will be shut down, the duration of any such shutdown, or the extent of the resulting impact on the operations of our Williston Basin crude oil and produced water gathering systems.

Five Nations Reservations

On July 9, 2020, the U.S. Supreme Court ruled that the Muscogee (Creek) Nation reservation in Eastern Oklahoma has not been disestablished. Prior to the court's ruling, the prevailing view was that the Muscogee (Creek) Nation, Chickasaw Nation, Cherokee Nation, Choctaw Nation and Seminole Nation reservations within Oklahoma had been disestablished prior to statehood in 1907. Although the court's ruling indicates that it is limited to criminal law as applied within the Muscogee (Creek) Nation reservation, the ruling has significant potential implications for civil law within the Muscogee (Creek) Nation reservation, as well as other reservations in Oklahoma that may similarly be found to not have been disestablished. A significant amount of our gathering and processing and transportation and storage assets are located in Oklahoma on the Muscogee (Creek) Nation reservation and other reservations that may similarly be found to not have been disestablished. While we cannot predict which other reservations may similarly be found not to have been disestablished or the full extent to which civil jurisdiction may be affected, the ruling could significantly impact laws and regulations to which we are subject in Oklahoma, such as taxation and the permitting and siting of energy assets.

State district courts in Oklahoma, applying the analysis in U.S. Supreme Court's ruling regarding the Muscogee (Creek) Nation, have ruled that the Cherokee, Chickasaw, Seminole and Choctaw reservations likewise have not been disestablished. On October 1, 2020, the EPA granted approval to the State of Oklahoma under Section 10211(a) of the Safe, Accountable, Flexible, Efficient Transportation Equity Act of 2005 (the SAFETE Act) to administer all of the State's existing EPA-approved regulatory programs to Indian Country within the State except: Indian allotments to which Indian titles have not been extinguished; lands that are held in trust by the United States on behalf of any Indian or Tribe; lands that are owned in fee by any Tribe where title was acquired through a treaty with the United States to which such Tribe is a party and that have never been allotted to any citizen or member of such Tribe. The approval extends the State's authority for existing EPA-approved regulatory programs to all lands within the State to which the State applied such programs prior to the U.S. Supreme Court's ruling regarding the Muscogee (Creek) Nation reservation. However, several Tribes have expressed dissatisfaction with the consultation process performed in relation to this approval and it is possible that the EPA's approval under the SAFETE Act could be challenged. Additionally, the SAFETE Act provides that any Tribe in Oklahoma may seek "Treatment as a State" by the EPA, and it is possible that one or more of the Tribes in Oklahoma may seek such an approval from the EPA. At this time, we cannot predict how these jurisdictional issues may ultimately be resolved.

Suspension of Leases and Permits on Federal Lands

On January 20, 2021, the Acting Secretary of the U.S. Department of the Interior issued an order that, among other things, imposed a temporary suspension on the issuance of fossil fuel authorizations, including leases and permits on federal lands. Although the order says it does not limit existing operations under valid leases, on January 27, 2021, President Biden signed an executive order suspending new oil and gas leasing on federal lands, pending completion of a review of the federal government's oil and gas permitting and leasing practices. Less than 2% of acreage dedicated to the Partnership falls on federal lands, with most of our federal land acreage dedications located in the Williston Basin.

Regulatory Compliance

The regulation of gathering and transmission pipelines, storage and related facilities by federal and state regulatory agencies has a significant impact on our business. For example, the DOT's Pipeline and Hazardous Materials Safety Administration, or PHMSA, has recently issued new pipeline safety regulations, which may increase our compliance costs. Additionally, increased regulation of oil and natural gas producers, including regulation associated with hydraulic fracturing, could reduce regional supply of oil and natural gas and therefore throughput on our gathering systems. For more information, see Item 1. "Business—Description of our Business—Regulatory Compliance."

Key Performance Indicators and Metrics

We use a variety of operational and financial measures to evaluate our results of operations and our financial condition and to manage our business. The measures that we use to analyze our business include: (i) throughput volumes, (ii) operation and maintenance and general and administrative expenses, (iii) Gross margin, (iv) Adjusted EBITDA, (v) Adjusted interest expense, (vi) DCF and (vii) Distribution coverage ratio.

Throughput Volumes

Throughput volume is operating data. The volumes of natural gas, crude oil, condensate and produced water on our gathering and processing and transportation and storage systems depends significantly on the level of production from the basins served by our systems and the wells connected to our systems. Gathering and processing as well as transportation and storage can be impacted by the wells connected to our system because the customers for our gathering and processing services are primarily producers, and many producers utilize our transportation and storage services. Aggregate production volumes are impacted by the overall amount of drilling and completion activity, as production must be maintained or increased by new drilling or other activity, because the production rates of wells decline over time. Producers' willingness to engage in new drilling is determined by a number of factors, which include: the prevailing and projected prices of natural gas, NGLs and crude oil; the cost to drill and operate a well; the availability and cost of capital; technological advances in drilling and production techniques; and environmental and other government regulations. We generally expect the level of drilling to positively correlate with long-term trends in commodity prices. Similarly, we generally expect the level of production to positively correlate with drilling activity.

To maintain and increase throughput volumes on our gathering and processing systems, we must compete to connect to new wells as production from existing wells declines. We actively monitor drilling activity in the areas served by our gathering and processing systems to pursue new customers and new wells. To maintain and increase the throughput volumes on our transportation and storage systems, we must compete for the business of producers who have existing and new sources of supply in the basins served by our systems, and we must compete for the business of power plants, LDCs, industrial end users and other customers who have existing and new sources of demand in the markets served by our systems.

We actively monitor customer activity in the basins and markets served by our transportation and storage systems to pursue new supply and demand opportunities. In both gathering and processing and transportation and storage, we compete for customers based on rates, terms of service, flexibility and reliability.

Operation and Maintenance and General and Administrative Expenses

Operation and Maintenance and General and Administrative Expenses is a GAAP financial measure. We seek to maximize the profitability of our operations by effectively managing operation and maintenance and general and administrative expenses. These expenses are comprised primarily of labor expenses, lease costs, utility costs, insurance premiums, repair expenses and maintenance expenses. Labor expenses, lease costs, utility costs and insurance premiums have remained relatively stable across periods in the current low inflation environment, but repair and maintenance expense can fluctuate from period to period based on the activities performed and the timing of expenses. The level of drilling activity impacts competition for

personnel, supplies and equipment. Increased competition could place upward pressure on the cost of labor, supplies and miscellaneous equipment.

Non-GAAP Financial Measures

Gross margin, Adjusted EBITDA, Adjusted interest expense, DCF and Distribution coverage ratio are not financial measures presented in accordance with GAAP. These financial measures are subject to adjustments that have the effect of excluding amounts that are included in the most directly comparable measure calculated and presented in accordance with GAAP. Because these non-GAAP financial measures exclude amounts that are included in the most directly comparable GAAP financial measures, they have important limitations as an analytical tool. We nevertheless believe that the presentation of these non-GAAP financial measures provides useful information to investors regarding our financial condition and results of operations because they are the financial measures used by management to evaluate and manage our business.

We have provided definitions for Gross margin, Adjusted EBITDA, Adjusted interest expense, DCF and Distribution coverage ratio. Although the use of non-GAAP financial measures with the same or similar titles is common in our industry, comparability may vary from one company to another. Because Gross margin, Adjusted EBITDA, Adjusted interest expense, DCF and Distribution coverage ratio may be defined differently by other companies in our industry, our presentation of these non-GAAP financial measures may not be directly comparable to non-GAAP financial measures of other companies with the same or similar titles.

Gross margin is most directly comparable to the GAAP financial measure revenue. When used as a financial measure, Adjusted EBITDA is most directly comparable to the GAAP financial measure net income attributable to limited partners. When used as a liquidity measure, Adjusted EBITDA is most directly comparable to the GAAP liquidity measure net cash provided by operating activities. Adjusted interest expense is most directly comparable to the GAAP financial measure net income attributable to limited partners. Distribution coverage ratio is computed utilizing DCF, which is most directly comparable to the GAAP financial measure net income attributable to limited partners. These non-GAAP financial measures should not be considered a substitute for the most directly comparable financial measures. Reconciliations of these non-GAAP financial measures to their most directly comparable GAAP financial measures are provided in "—Reconciliations of Non-GAAP Financial Measures."

Gross Margin

We define gross margin as total revenues minus costs of natural gas and natural gas liquids, excluding depreciation and amortization. Total revenues consist of the fees that we charge our customers and the sales price of natural gas, natural gas liquids, crude oil and condensate that we sell. The cost of natural gas and natural gas liquids consists of the purchase price of natural gas and natural gas liquids that we purchase. We deduct the cost of natural gas and natural gas liquids from total revenue to arrive at a measure of the core profitability of our mix of fee-based and commodity-based customer arrangements. We use gross margin as a performance measure to analyze the core profitability of our customer arrangements. Please read "—Financial Results" and "—Reconciliation of Non-GAAP Financial Measures."

Adjusted EBITDA

We define Adjusted EBITDA as net income (loss) attributable to limited partners plus depreciation and amortization expense, interest expense, income tax expense, distributions received from equity method affiliate in excess of equity earnings, non-cash equity-based compensation, impairments, changes in the fair value of derivatives and certain other non-cash losses (including losses on sales of assets and write-downs of materials and supplies), less the noncontrolling interests share of Adjusted EBITDA. We use Adjusted EBITDA to evaluate our operating profitability unburdened by our capital structure. Because Adjusted EBITDA adds back to net income the non-cash accounting charges of depreciation and amortization and disregards interest paid on debt financing and income taxes on earnings, we believe that it is useful for measuring our operating cash flow. However, Adjusted EBITDA does not measure, and should not be confused with, our actual cash flow which accounts for interest paid on debt financing, income taxes and other cash charges.

Adjusted Interest Expense

We define adjusted interest expense as interest expense plus amortization of premium on long-term debt and capitalized interest, less interest income, amortization of debt costs and discount on long-term debt. Adjusted interest expense is used as a component of DCF.

DCF

We define DCF as Adjusted EBITDA, as further adjusted for Series A Preferred Unit distributions, Adjusted interest expense, maintenance capital expenditures, compensation expense for distribution equivalent rights of phantom and performance units and current income tax. We use DCF as a proxy for measuring cash available for distributions. However, DCF does not reflect the cash reserves set aside for our operations by our Board of Directors prior to determining the amount of our distributions to our limited partners, and should not be confused with our actual cash available for distribution. For more information on the determination of our distributions by our Board of Directors see "—Liquidity and Capital Resources—Distributions of Available Cash."

Distribution Coverage Ratio

We define Distribution coverage ratio as DCF divided by distributions related to common and subordinated unitholders. DCF is most directly comparable to net income attributable to limited partners, which is reconciled below. We use Distribution coverage ratio to assess the ability of the Partnership's assets to generate sufficient cash flow to make distributions to its partners.

Financial Results

The following tables summarizes the composition of our results of operations for the years ended December 31, 2020 and 2019.

<u>December 31, 2020</u>		Gathering and Processing		ortation torage	Eliminations	Enable Midstream Partners, LP
				(In milli		
Product sales	\$	1,087	\$	340	\$ (295)	\$ 1,132
Service revenues		799		541	(9)	1,331
Total Revenues	<u></u>	1,886		881	(304)	2,463
Cost of natural gas and natural gas liquids (excluding depreciation and amortization shown separately)		936		332	(303)	965
Gross margin (1)		950		549	(1)	1,498
Operation and maintenance, General and administrative		334		183	(1)	516
Depreciation and amortization		299		121	_	420
Impairments		28		_	_	28
Taxes other than income tax		42		27	_	69
Operating income	\$	247	\$	218	\$ —	\$ 465

December 31, 2019			Transportation and Storage			Enable Midstream Partners, LP
			(In mil	lions)		
Product sales	\$	1,449	\$ 487	\$	(403)	\$ 1,533
Service revenues		889	551		(13)	1,427
Total Revenues		2,338	1,038		(416)	2,960
Cost of natural gas and natural gas liquids (excluding depreciation and amortization shown separately)		1,203	491		(415)	1,279
Gross margin (1)		1,135	547		(1)	1,681
Operation and maintenance, General and administrative		320	207		(1)	526
Depreciation and amortization		308	125		_	433
Impairments		86	_		_	86
Taxes other than income tax		41	26		_	67
Operating income	\$	380	\$ 189	\$	_	\$ 569

⁽¹⁾ Gross margin is a non-GAAP measure and is defined and reconciled to its most directly comparable financial measures calculated and presented below under the caption Reconciliations of Non-GAAP Financial Measures.

	Year Ended December 31,		
	2020	2019	
Operating Data:			
Natural gas gathered volumes—TBtu	1,558	1,666	
Natural gas gathered volumes—TBtu/d	4.26	4.56	
Natural gas processed volumes—TBtu (1)	802	925	
Natural gas processed volumes—TBtu/d (1)	2.19	2.53	
NGLs produced—MBbl/d (1)(2)	123.66	128.58	
NGLs sold—MBbl/d ⁽²⁾⁽³⁾	128.40	131.59	
Condensate sold—MBbl/d	6.48	7.41	
Crude oil and condensate gathered volumes—MBbl/d	124.84	128.46	
Transported volumes—TBtu	1,993	2,254	
Transported volumes—TBtu/d	5.45	6.18	
Interstate firm contracted capacity—Bcf/d	6.05	6.31	
Intrastate average deliveries—TBtu/d	1.79	2.14	

⁽¹⁾ Includes volumes under third-party processing arrangements.

 ⁽²⁾ Excludes condensate.
 (3) NGLs sold includes volumes of NGLs withdrawn from inventory or purchased for system balancing purposes.

	Year Ended De	cember 31,
	2020	2019
Operating Data By Basin:		
Anadarko		
Natural gas gathered volumes—TBtu/d	2.07	2.34
Natural gas processed volumes—TBtu/d ⁽¹⁾	1.87	2.10
NGLs produced—MBbl/d ⁽¹⁾⁽²⁾	110.91	113.20
Crude oil and condensate gathered volumes—MBbl/d	95.44	92.70
Arkoma		
Natural gas gathered volumes—TBtu/d	0.42	0.47
Natural gas processed volumes—TBtu/d ⁽¹⁾	0.08	0.09
NGLs produced—MBbl/d (1)(2)	3.88	5.42
Ark-La-Tex		
Natural gas gathered volumes—TBtu/d	1.77	1.75
Natural gas processed volumes—TBtu/d	0.24	0.34
NGLs produced—MBbl/d ⁽²⁾	8.87	9.96
Williston		
Crude oil gathered volumes—MBbl/d	29.40	35.76

⁽¹⁾ Includes volumes under third-party processing arrangements.

Gathering and Processing

2020 compared to 2019. Our gathering and processing segment reported operating income of \$247 million for 2020 compared to \$380 million for 2019. The difference of \$133 million in operating income between periods was primarily due to a \$185 million decrease in gross margin, a \$14 million increase in operation and maintenance and general and administrative expenses and a \$1 million increase in taxes other than income tax. This was partially offset by a \$58 million decrease in impairments of property, plant and equipment and goodwill and a \$9 million decrease in depreciation and amortization.

Our gathering and processing segment revenues decreased \$452 million in 2020. The decrease was primarily due to the following:

Product Sales:

- revenues from NGL sales decreased \$239 million primarily due to a decrease in the average realized sales price from lower average market prices for NGL products and lower processed volumes,
- revenues from natural gas sales decreased \$119 million due to lower average sales prices and lower sales volumes,
- changes in the fair value of natural gas, condensate and NGL derivatives decreased \$2 million, and
- realized gains on natural gas, condensate and NGL derivatives, which decreased \$2 million.

Service Revenues:

- natural gas gathering revenues decreased \$72 million due to lower gathered volumes in the Anadarko and Arkoma Basins, inclusive of
 producer shut-ins in the Anadarko Basin that occurred during a portion of 2020, lower shortfall fees associated with the expiration of
 certain minimum volume commitment contracts in the Ark-La-Tex and Arkoma Basins and lower revenue associated with the third
 quarter 2019 amendment of certain minimum volume commitment contracts in the Arkoma Basin,
- processing service revenues decreased \$17 million due to lower processed volumes under fee-based arrangements, partially offset by higher consideration received from percent-of-proceeds, percent-of-liquids and keep-whole processing arrangements due to an increase in retained volumes at lower average market prices as well as an increase in the recognition of certain annual minimum processing fees,
- a \$1 million decrease in intercompany management fees, and
- crude oil, condensate and produced water gathering revenues remained flat primarily due to a decrease in gathered crude oil volumes in the Williston Basin, offset by customer project reimbursements.

⁽²⁾ Excludes condensate.

Our gathering and processing segment gross margin decreased \$185 million in 2020. The decrease was primarily due to the following:

- natural gas gathering fees decreased \$72 million due to lower gathered volumes in the Anadarko and Arkoma Basins, inclusive of
 producer shut-ins in the Anadarko Basin that occurred during a portion of 2020, lower shortfall fees associated with the expiration of
 certain minimum volume commitment contracts in the Ark-La-Tex and Arkoma Basins and lower revenue associated with the third
 quarter 2019 amendment of certain minimum volume commitment contracts in the Arkoma Basin.
- revenues from natural gas sales less the cost of natural gas decreased approximately \$67 million due to lower average sales prices and lower sales volumes,
- revenues from NGL sales less the cost of NGLs decreased \$24 million due to lower volumes and lower average market prices for NGL products,
- processing service fees decreased \$17 million due to lower processed volumes under fee-based arrangements, partially offset by higher consideration received from percent-of-proceeds, percent-of-liquids and keep-whole processing arrangements due to an increase in retained volumes at lower average market prices as well as an increase in the recognition of certain annual minimum processing fees,
- realized gains on natural gas, condensate and NGL derivatives, which decreased \$2 million,
- changes in the fair value of natural gas, condensate and NGL derivatives decreased \$2 million,
- a \$1 million decrease in intercompany management fees, and
- crude oil, condensate and produced water gathering revenues remained flat primarily due to a decrease in gathered crude oil volumes in the Williston Basin, offset by customer project reimbursements.

Our gathering and processing segment operation and maintenance and general and administrative expenses increased \$14 million in 2020. The increase was primarily due to a \$20 million loss on retirement of an Ark-La-Tex gathering system and a \$7 million loss on retirement of certain gathering assets in 2020 as compared to \$4 million in losses on retirement of assets in 2019, a \$4 million increase in payroll-related costs primarily driven by the voluntary retirement program, a \$4 million increase due to lower capitalized overhead costs, a \$4 million increase due to an increase in remediation costs associated with our Williston Basin operations, and a \$2 million increase due to the cost associated with reimbursable customer projects in the Williston Basin. These increases were partially offset by a \$12 million decrease in field equipment rentals, a \$4 million decrease in office and travel expenses due to travel restrictions and employees working remotely, a \$4 million decrease in materials and supplies and outside services due to the timing of operation and maintenance activities, a \$2 million decrease due to collection of previously reserved customer collectibles and a \$1 million decrease primarily due to a reduction in field equipment use.

Our gathering and processing segment depreciation and amortization expense decreased \$9 million in 2020 primarily due to a decrease related to new depreciation rates implemented in the prior year which resulted in higher depreciation expense in 2019 for certain assets with shorter remaining useful lives, as compared to 2020, partially offset by an increase due to additional assets placed in service.

Our gathering and processing segment impairments of property, plant and equipment and goodwill decreased \$58 million in 2020 due to impairments of \$28 million in 2020, comprised of a \$16 million impairment of the Partnership's investment in the Atoka assets and a \$12 million impairment of goodwill associated with our Ark-La-Tex Basin reporting unit, as compared to an \$86 million impairment of goodwill associated with the Anadarko Basin reporting unit in 2019.

Our gathering and processing segment taxes other than income tax increased \$1 million in 2020 related to higher accrued ad valorem taxes due to additional assets placed in service.

Transportation and Storage

2020 compared to 2019. Our transportation and storage segment reported operating income of \$218 million for 2020 as compared to \$189 million for 2019. The difference of \$29 million in operating income between periods was primarily due to a \$24 million decrease in operation and maintenance and general and administrative expenses, a \$4 million decrease in depreciation and amortization, and a \$2 million increase in gross margin. This was partially offset by a \$1 million increase in taxes other than income tax.

Our transportation and storage segment revenues decreased \$157 million in 2020. The decrease was primarily due to the following:

Product Sales

- revenues from natural gas sales decreased \$136 million primarily due to lower sales volumes and lower average sales prices,
- · revenues from NGL sales decreased \$9 million due to lower average sales prices and lower volumes, and
- realized gain on natural gas derivatives, which decreased \$2 million.

Service Revenues:

 volume-dependent transportation revenues decreased \$12 million due to lower off-system intrastate transportation rates and lower transported volumes due to decreased production activity in the Anadarko Basin, partially offset by the recognition of \$1 million of revenue upon the settlement of the MRT rate case.

This decrease was partially offset by:

• firm transportation and storage services increased \$2 million due to an increase in recognized rates and the recognition of \$16 million of previously reserved revenue upon the settlement of the MRT rate case, partially offset by lower interstate contracted capacity and lower rates on certain contracts for intrastate service with power generators.

Our transportation and storage segment gross margin increased \$2 million in 2020. The increase was primarily due the following:

- system management activities increased \$17 million and
- firm transportation and storage services increased \$2 million due to an increase in recognized rates and the recognition of \$16 million of previously reserved revenue upon the settlement of the MRT rate case, partially offset by lower interstate contracted capacity and lower rates on certain contracts for intrastate service with power generators.

These increases were partially offset by:

- volume-dependent transportation revenues decreased \$12 million due to lower off-system intrastate transportation rates and lower transported volumes due to decreased production activity in the Anadarko Basin, partially offset by the recognition of \$1 million of revenue upon the settlement of the MRT rate case,
- natural gas storage inventory decreased \$2 million due to write-downs to lower of cost or net realizable value of natural gas storage inventories.
- realized gain on natural gas derivatives, which decreased \$2 million, and
- revenues from NGL sales less the cost of NGLs decreased \$1 million due to a decrease in average NGL prices and lower volumes.

Our transportation and storage segment operation and maintenance and general and administrative expenses decreased \$24 million in 2020. The decrease was primarily due to a \$7 million reduction in the estimated retirement loss previously recognized in 2019 related to a physical property loss in addition to a gain on retirement of assets in the current year, a \$5 million decrease in professional services due to higher rate case costs in the prior year, a \$3 million decrease in office and travel expenses due to the impact of travel restrictions and employees working remotely, a \$3 million decrease related to claims settlement costs in the prior year with no comparable activity, a \$2 million decrease in materials and supplies and outside services due to the timing of operation and maintenance activities, a \$2 million decrease due to reduced equipment rentals, a \$1 million decrease in utilities expense resulting from recovery of electric utility costs through fuel cost recovery mechanisms, and a \$1 million decrease in intercompany management fees. These decreases were partially offset by a \$1 million increase in payroll-related costs primarily driven by the voluntary retirement program.

Our transportation and storage segment depreciation and amortization expense decreased \$4 million in 2020 primarily due to retirements of general plant assets.

Our transportation and storage segment taxes other than income tax increased \$1 million due to additional assets placed in service.

Consolidated Information

	Y	Year Ended December 31,		
		2020		019
		(In mi	llions)	
Operating Income	\$	465	\$	569
Other Income (Expense):				
Interest expense		(178)		(190)
Equity in earnings (losses) of equity method affiliate, net		(210)		17
Other, net		6		3
Total Other Expense		(382)		(170)
Income Before Income Tax	<u> </u>	83		399
Income tax benefit		_		(1)
Net Income	\$	83	\$	400
Less: Net income (loss) attributable to noncontrolling interests		(5)		4
Net Income attributable to limited partners	\$	88	\$	396
Less: Series A Preferred Unit distributions		36		36
Net Income attributable to common units	\$	52	\$	360

2020 compared to 2019

Net Income attributable to limited partners. We reported net income attributable to limited partners of \$88 million in 2020 compared to \$396 million in 2019. The decrease in net income attributable to limited partners was primarily due to a decrease in operating income of \$104 million and a decrease in equity in earnings (losses) of equity method affiliate, net of \$227 million, partially offset by a decrease in interest expense of \$12 million.

Interest Expense. Interest expense decreased by \$12 million in 2020 due to lower interest rates on the Partnership's short-term borrowings and a decrease in the Partnership's outstanding debt principal.

Equity in Earnings of Equity Method Affiliate, net. Equity in earnings of equity method affiliate, net decreased \$227 million primarily due to a \$225 million impairment of the Partnership's equity method affiliate investment in the third quarter of 2020.

Reconciliations of Non-GAAP Financial Measures

The Partnership has included the non-GAAP financial measures Gross margin, Adjusted EBITDA, Adjusted interest expense, DCF and Distribution coverage ratio in this report based on information in its Consolidated Financial Statements. Gross margin, Adjusted EBITDA, Adjusted interest expense, DCF and Distribution coverage ratio are part of the performance measures that we use to manage the Partnership. For definitions and a description of management's use of Gross margin, Adjusted EBITDA, Adjusted interest expense, DCF and Distribution coverage ratio, see "—Key Performance Indicators and Metrics" above.

	Year Ended December 31			r 31 ,	
		2020	2	2019	
	(In millio			lions)	
Reconciliation of Gross Margin to Total Revenues:					
Consolidated					
Product sales	\$, -	\$	1,533	
Service revenues		1,331		1,427	
Total Revenues		2,463		2,960	
Cost of natural gas and natural gas liquids (excluding depreciation and amortization)		965		1,279	
Gross margin	\$	1,498	\$	1,681	
Reportable Segments					
Gathering and Processing					
Product sales	\$	1,087	\$	1,449	
Service revenues		799		889	
Total Revenues	· ·	1,886		2,338	
Cost of natural gas and natural gas liquids (excluding depreciation and amortization)		936		1,203	
Gross margin	\$	950	\$	1,135	
Transportation and Storage					
Product sales	\$	340	\$	487	
Service revenues		541		551	
Total Revenues		881		1,038	
Cost of natural gas and natural gas liquids (excluding depreciation and amortization)		332		491	
Gross margin	\$	549	\$	547	

The following tables show the components of our gross margin for the year ended December 31, 2020 and 2019.

	Fee-Base	ed		
	Demand/ Commitment/ Guaranteed Return	Volume Dependent	Commodity- Based	Total
Year Ended December 31, 2020				
Gathering and Processing Segment	14 %	69 %	17 %	100 %
Transportation and Storage Segment	90 %	9 %	1 %	100 %
Partnership Weighted Average	42 %	46 %	12 %	100 %
	Fee-Base	ed		
	Fee-Base Demand/ Commitment/ Guaranteed Return	Volume Dependent	Commodity- Based	Total
Year Ended December 31, 2019	Demand/ Commitment/ Guaranteed	Volume		Total
Year Ended December 31, 2019 Gathering and Processing Segment	Demand/ Commitment/ Guaranteed	Volume		Total 100 %
,	Demand/ Commitment/ Guaranteed Return	Volume Dependent	Based	

		Year Ended Dece		ember 31,
		2020	_	2019
	((In millions, except I coverage rat		Distribution itio)
Reconciliation of Adjusted EBITDA and DCF to net income attributable to limited partners and calculation of Distribution coverage ratio:				
Net income attributable to limited partners	\$	88	\$	396
Depreciation and amortization expense		420		433
Interest expense, net of interest income		177		188
Income tax benefit				(1)
Distributions received from equity method affiliate in excess of equity earnings		8		8
Impairment of investment in equity method affiliate		225		_
Non-cash equity-based compensation		13		16
Change in fair value of derivatives (1)		13		11
Other non-cash losses (2)		31		12
Impairments of property, plant and equipment and goodwill		28		86
Gain on extinguishment of debt		(5)		
Noncontrolling Interest Share of Adjusted EBITDA		(10)		(2)
Adjusted EBITDA	\$	988	\$	1,147
Series A Preferred Unit distributions (3)		(36)		(36)
Distributions for phantom and performance units (4)		(1)		(10)
Adjusted interest expense (5)		(175)		(191)
Maintenance capital expenditures		(107)		(126)
Current income tax		1		_
DCF	\$	670	\$	784
Distributions related to common unitholders (6)	\$	288	\$	570
Distribution coverage ratio		2.33		1.38

⁽¹⁾ Change in fair value of derivatives includes changes in the fair value of derivatives that are not designated as hedging instruments.

⁽²⁾ Other non-cash losses includes write-downs and net loss on sale and retirement of assets.

⁽³⁾ This amount represents the quarterly cash distributions on the Series A Preferred Units declared for the years ended December 31, 2020 and 2019. In accordance with the Partnership Agreement, the Series A Preferred Unit distributions are deemed to have been paid out of available cash with respect to the quarter immediately preceding the quarter in which the distribution is made.

⁽⁴⁾ Distributions for phantom and performance units represent distribution equivalent rights paid in cash. Phantom unit distribution equivalent rights are paid during the vesting period and performance unit distribution equivalent rights are paid at vesting.

⁽⁵⁾ See below for a reconciliation of Adjusted interest expense to Interest expense.

⁽⁶⁾ Represents cash distributions declared for common units outstanding as of each respective period. Amounts for 2020 reflect estimated cash distributions for common units outstanding for the quarter ended December 31, 2020.

	Y	December 31,	
		2020	2019
		(In mi	illions)
Reconciliation of Adjusted EBITDA to net cash provided by operating activities:			
Net cash provided by operating activities	\$	757	\$ 942
Interest expense, net of interest income		177	188
Noncontrolling interest share of cash provided by operating activities		(5)	(4)
Current income tax		1	_
Other non-cash items (1)		_	2
Proceeds from insurance		1	1
Changes in operating working capital which (provided) used cash:			
Accounts receivable		(5)	(37)
Accounts payable		9	78
Other, including changes in noncurrent assets and liabilities		32	(42)
Return of investment in equity method affiliate		8	8
Change in fair value of derivatives (2)		13	11
Adjusted EBITDA	\$	988	\$ 1,147

Other non-cash losses includes write-downs of assets.
 Change in fair value of derivatives includes changes in the fair value of derivatives that are not designated as hedging instruments.

	Year Ended December 31,				
	 2020	- 1	2019		
	(In m	illions)			
Reconciliation of Adjusted interest expense to Interest expense:					
Interest Expense	\$ 178	\$	190		
Interest Income	(1)		(2)		
Amortization of premium on long-term debt	1		6		
Capitalized interest on expansion capital	2		2		
Amortization of debt expense and discount	(5)		(5)		
Adjusted interest expense	\$ 175	\$	191		

Off-Balance Sheet Arrangements

We do not have any off-balance sheet arrangements.

Contractual Obligations

In the ordinary course of business, we enter into various contractual obligations for varying terms and amounts. The following table includes our contractual obligations and other commitments as of December 31, 2020 and our best estimate of the period in which the obligation will be settled:

	2021		2022-2023		2024-2025		After 2025		Total
		(In millions)				n millions)			
Maturities of outstanding debt (1)(2)	\$	250	\$	800	\$	600	\$	2,578	\$ 4,228
Noncancellable operating leases		6		10		7		8	31
Purchase obligations ⁽³⁾ :									
Minimum volume commitments (4)		66		133		100		57	356
Other purchase obligations (5)		30		13		_		_	43
Total contractual obligations	\$	352	\$	956	\$	707	\$	2,643	\$ 4,658

- (1) Contractual interest payments associated with the 2024 Notes, 2027 Notes, 2028 Notes, 2029 Notes and 2044 Notes collectively are \$143 million, \$286 million, \$251 million and \$728 million in 2021, 2022 through 2023, 2024 through 2025 and after 2025, respectively. Interest payments related to commercial paper and the 2019 Term Loan Agreement are not reflected in the above table because such amounts depend on the respective outstanding balances and interest rates, which vary from time to time.
- (2) Excludes discount on long-term debt of \$8 million.
- (3) A purchase obligation represents an agreement to purchase goods or services that is enforceable, legally binding and specifies all significant terms, including: fixed minimum or variable prices provisions; and the approximate timing of the transaction. Purchase obligations require estimation and actual amounts may vary depending on prices and volume at the time of delivery.
- (4) Includes minimum volume commitment fees related to certain third party gathering, processing and fractionation agreements.
- (5) Includes (i) commitments for capital expenditures, operating expenses, service contracts and utilities, (ii) noncancellable commitments to purchase physical quantities of commodities in future periods and (iii) unconditional payment obligations under firm pipeline transportation contracts.

Critical Accounting Policies and Estimates

Our financial statements and the related notes thereto contain information that is pertinent to Management's Discussion and Analysis. In preparing our financial statements, management is required to make estimates and assumptions that affect the reported amounts of assets and liabilities and disclosure of contingent assets and contingent liabilities at the date of the financial statements and the reported amounts of revenues and expenses during the reporting period. Changes to these assumptions and estimates could have a material effect on the Partnership's financial statements. However, the Partnership believes it has taken reasonable, but conservative, positions where assumptions and estimates are used in order to minimize the negative financial impact to the Partnership that could result if actual results vary from the assumptions and estimates. In management's opinion, the areas of the Partnership where the most significant judgment is exercised for all Partnership segments includes the determination of impairment estimates of long-lived assets (including intangible assets) and goodwill, revenue recognition, valuation of assets and depreciable lives of property, plant and equipment and amortization methodologies related to intangible assets. The selection, application and disclosure of the following critical accounting estimates have been discussed with the Partnership's board of directors. The Partnership discusses its significant accounting policies, including those that do not require management to make difficult, subjective, or complex judgments or estimates, in Note 1 of the Notes to the Consolidated Financial Statements.

Impairment of Long-lived Assets (including Intangible Assets)

The Partnership periodically evaluates long-lived assets, including property, plant and equipment, and specifically identifiable intangibles other than goodwill, when events or changes in circumstances indicate that the carrying value of these assets may not be recoverable. The determination of whether an impairment has occurred is based on an estimate of undiscounted cash flows attributable to the assets, as compared to the carrying value of the assets. As of March 31, 2020, management reassessed the carrying value of the Atoka assets, in which the Partnership owns a 50% interest in the consolidated joint venture, which is a component of the gathering and processing segment. Based on forecasted future undiscounted cash flows, management determined that the carrying value of the Atoka assets were not fully recoverable. The Partnership utilized the income approach (generally accepted valuation approach) to estimate the fair value of these assets. The primary inputs are forecasted cash flows and the discount rate. The fair value measurement is based on inputs that are not observable in the market and thus represent Level 3 inputs. Applying a discounted cash flow model to the property, plant and equipment, the Partnership recognized a \$16 million impairment, which is included in Impairments of property, plant and equipment and goodwill on the

Consolidated Statements of Income for the year ended December 31, 2020. The Partnership recorded no impairments to long-lived assets during the years ended December 31, 2019 and 2018. Based upon review of forecasted undiscounted cash flows as of December 31, 2020, all of the asset groups were considered recoverable. Future price declines, throughput declines, contracted capacity declines, cost increases, regulatory or political environment changes and other changes in market conditions could reduce forecasted undiscounted cash flows.

Impairment of Investment in Equity Method Affiliate

The Partnership evaluates its Investment in equity method affiliate for impairment when factors indicate that an other than temporary decrease in the value of its investment has occurred and the carrying amount of its investment may not be recoverable. The Partnership utilizes the market or income approaches to estimate the fair value of the investment, also giving consideration to the alternative cost approach. Under the market approach, historical and current year forecasted cash flows are multiplied by a market multiple to determine fair value. Under the income approach, anticipated cash flows over a period of years plus a terminal value are discounted to present value using appropriate discount rates. The resulting fair value of the investment is then compared to the carrying amount of the investment and an impairment charge equal to the difference, is recorded to Equity in earnings (losses) of equity method affiliate, net. Any basis difference between our recognized Investment in equity method affiliate and the underlying financial statements of the affiliate are assigned to the applicable net assets of the affiliate.

At September 30, 2020, the Partnership estimated the fair value of its investment in SESH was below the carrying value and concluded the decline in value was other than temporary due to the expiration of a transportation contract and then current status of renewal negotiations. As a result, the Partnership recorded a \$225 million impairment on its investment in SESH, which is included in Equity in earnings (losses) of equity method affiliate, net in the Partnership's Consolidated Statements of Income for the year ended December 31, 2020.

Impairment of Goodwill

The Partnership assesses its goodwill for impairment annually on October 1st, or more frequently if events or changes in circumstances indicate that the carrying value of goodwill may not be recoverable. Goodwill is assessed for impairment by comparing the fair value of the reporting unit with its book value, including goodwill. The Partnership utilizes the market or income approaches to estimate the fair value of the reporting unit, also giving consideration to the alternative cost approach. Under the market approach, historical and current year forecasted cash flows are multiplied by a market multiple to determine fair value. Under the income approach, anticipated cash flows over a period of years plus a terminal value are discounted to present value using appropriate discount rates. The resulting fair value of the reporting unit is then compared to the carrying amount of the reporting unit and an impairment charge is recorded to goodwill for the difference. The Partnership performs its goodwill impairment testing at the reporting unit, which is one level below the transportation and storage and gathering and processing reportable segment level.

Because quoted market prices for the Partnership's reporting units are not available, management must apply judgment in determining the estimated fair value of reporting units for purposes of performing the goodwill impairment test, when necessary. Management considered observable transactions in the market, as well as trading multiples and cost of capital for peers, to determine appropriate multiples and discount rates to apply against historical and forecasted cash flows. A lower fair value estimate in the future for any of the Partnership's reporting units could result in a goodwill impairment. Factors that could trigger a lower fair value estimate include sustained commodity price declines, throughput declines, contracted capacity declines, cost increases, increases in cost of capital, regulatory or political environment changes and other changes in market conditions such as decreased prices in market-based transactions for similar assets.

During the three months ended March 31, 2020, as a result of the continuing decrease in forward commodity prices, the reduction in forecasted producer activities, the resulting decrease in our forecasted cash flows and the increase in the weighted average cost of capital, the Partnership determined that the fair value of the goodwill associated with our Ark-La-Tex Basin reporting unit would more likely than not be impaired. As a result, the Partnership performed a quantitative test for our goodwill and determined that the carrying value of the Ark-La-Tex Basin reporting unit exceeded its fair value and that goodwill associated with the Ark-La-Tex Basin was completely impaired in the amount of \$12 million. The impairment is included in Impairments of property plant, and equipment and goodwill on the Consolidated Statements of Income for the year ended December 31, 2020. As of December 31, 2020, the Partnership no longer has goodwill on its Consolidated Balance Sheets.

During the fourth quarter of the year ended December 31, 2018, as a result of the acquisition of EOCS, the Partnership

recorded \$86 million of goodwill within the Anadarko Basin reporting unit. The Partnership performed a quantitative test for our annual goodwill impairment analysis as of October 1, 2019, and determined that the carrying value of the Anadarko Basin reporting unit exceeded its fair value and that goodwill associated with the Anadarko Basin reporting unit was completely impaired in the amount of \$86 million. The impairment is included in Impairments of property plant, and equipment and goodwill on the Consolidated Statements of Income for the year ended December 31, 2019.

Revenue Recognition

The Partnership generates the majority of its revenues from midstream energy services, including natural gas gathering, processing, transportation and storage and crude oil, condensate and produced water gathering. The Partnership performs these services under various contractual arrangements, which include fee-based contract arrangements and arrangements pursuant to which it purchases and resells commodities in connection with providing the related service and earns a net margin for its fee. The Partnership reflects revenue as Product sales and Service revenues on the Consolidated Statements of Income as follows:

Product sales: Product sales represent the sale of natural gas, NGLs, crude oil and condensate where the product is purchased and used in connection with providing the Partnership's midstream services.

Service revenues: Service revenues represent all other revenue generated as a result of performing the Partnership's midstream services.

The Partnership recognizes revenue from natural gas gathering, processing, transportation and storage and crude oil, condensate and water gathering services to third parties in accordance with ASU No. 2014-09 "Revenue from Contracts with Customers" (Topic 606). Under Topic 606, revenue is recognized at an amount that reflects the consideration to which the entity expects to be entitled in exchange for transferring goods or services. The determination of that amount and the timing of recognition is based on identifying the contracts with customers, identifying the performance obligations in the contract, determining the transaction price, allocating the transaction price to the performance obligations in the contract, and ultimately recognizing revenue when (or as) the entity satisfies the performance obligation.

Service revenues for gathering, processing, transportation and storage services for the Partnership are recorded each month as services have been completed and performance obligations are met. Product revenues are recognized when control is transferred. Monthly revenues are based on the current month's estimated volumes, contracted prices (considering current commodity prices), historical seasonal fluctuations and any known adjustments. The estimates are reversed in the following month and customers are billed on actual volumes and contracted prices. Gas sales are calculated on the current month's nominations and contracted prices. Revenues associated with the production of NGLs are estimated based on the current month's estimated production and contracted prices. These amounts are reversed in the following month and the customers are billed on actual production and contracted prices. Estimated revenues are reflected in Accounts receivable, net or Accounts receivable—affiliated companies, as appropriate, on the Consolidated Balance Sheets and in Total revenues on the Consolidated Statements of Income.

The Partnership records deferred revenue when it receives consideration from a third party before achieving certain criteria that must be met for revenue to be recognized in accordance with GAAP. The Partnership had \$44 million and \$48 million of deferred revenues, including deferred revenue—affiliated companies, included in Other current liabilities and Other long-term liabilities on the Consolidated Balance Sheets at December 31, 2020 and 2019, respectively.

Valuation of Assets

The application of business combination and impairment accounting requires the Partnership to use significant estimates and assumptions in determining the fair value of assets and liabilities. The acquisition method of accounting for business combinations requires the Partnership to estimate the fair value of assets acquired and liabilities assumed to allocate the proper amount of the purchase price consideration between goodwill and the assets that are depreciated and amortized. The Partnership records intangible assets separately from goodwill and amortizes intangible assets with finite lives over their estimated useful life as determined by management. The Partnership does not amortize goodwill but instead annually assesses goodwill for impairment.

In the year ended December 31, 2018, the Partnership completed an acquisition accounted for as a business combination as discussed in Note 5 "Acquisition" in the Notes to the Consolidated Financial Statements in Part II, Item 8. "Financial Statements and Supplementary Data." As part of this acquisition, the Partnership engaged the services of third-party valuation specialists to assist it in determining the fair value of the acquired assets and liabilities, including goodwill; however, the ultimate determination of those values is the responsibility of the Partnership's management. The Partnership bases its estimates

on assumptions believed to be reasonable, but which are inherently uncertain. These valuations require the use of management's assumptions, which would not reflect unanticipated events and circumstances that may occur.

Depreciable Lives of Property, Plant and Equipment and Amortization Methodologies Related to Intangible Assets

The computation of depreciation expense requires judgment regarding the estimated useful lives and salvage value of assets at the time the assets are placed in service. As circumstances warrant, useful lives are adjusted when changes in planned use, changes in estimated production lives of affiliated natural gas basins or other factors indicate that a different life would be more appropriate. Such changes could materially impact future depreciation expense. Changes in useful lives that do not result in the impairment of an asset are recognized prospectively. The computation of amortization expense on intangible assets requires judgment regarding the amortization method used. Intangible assets are amortized on a straight-line basis over their useful lives using a method of amortization that reflects the pattern in which the economic benefits of the intangible asset are consumed.

New Accounting Pronouncements

For a description of new accounting pronouncements, see Note 2 "New Accounting Pronouncements" in the Notes to the Consolidated Financial Statements in Part II, Item 8. "Financial Statements and Supplementary Data."

Item 7A. Quantitative and Qualitative Disclosures About Market Risk

We are exposed to various market risks, including volatility in commodity prices and interest rates.

Commodity Price Risk

While we generate a substantial portion of our gross margin pursuant to fee-based contracts that include minimum volume commitments and/or demand fees, we are also directly and indirectly exposed to changes in the prices of natural gas, condensate and NGLs. The Partnership utilizes derivatives and forward commodity sales to mitigate the effects of price changes. We do not enter into risk management contracts for speculative purposes. For further information regarding our derivatives, see Note 13 of the Notes to the Consolidated Financial Statements in Part II, Item 8. "Financial Statements and Supplementary Data."

Based on our forecasted volumes, prices and contractual arrangements, we estimate approximately 13% of our gross margin for the twelve months ending December 31, 2021 will be directly exposed to changes in commodity prices, excluding the impact of hedges and contractual floors related to commodity prices in certain agreements. Since December 31, 2020, we have entered into additional derivative contracts to further manage our exposure to commodity price risk for the twelve months ending December 31, 2021.

Commodity price risk is estimated as the potential loss in value resulting from a hypothetical 10% decline in prices over the next 12 months. Based on a sensitivity analysis, a 10% decrease in prices from forecasted levels would decrease net income by approximately \$10 million for natural gas and ethane and \$9 million for NGLs (other than ethane) and condensate, excluding the impact of hedges for the twelve months ending December 31, 2021.

Interest Rate Risk

Our current interest rate risk exposure is related primarily to our debt portfolio. Our debt portfolio includes senior notes with a fixed rate of interest, which mitigates the impact of fluctuations in interest rates. Future issuances of long-term debt could be impacted by increases in interest rates, which could result in higher interest costs. Borrowings under our Revolving Credit Facility, 2019 Term Loan Agreement and any issuances under our commercial paper program are at a variable interest rate and expose us to the risk of increasing interest rates. The Partnership utilizes derivatives to mitigate the risk of interest changes. We do not enter into risk management contracts for speculative purposes. For further information regarding our derivatives, see Note 13 of the Notes to the Consolidated Financial Statements in Part II, Item 8. "Financial Statements and Supplementary Data."

Based upon the \$1.1 billion outstanding borrowings under our commercial paper program and 2019 Term Loan Agreement as of December 31, 2020, excluding the impact of hedges and holding all other variables constant, a 100 basis-point, or 1%, increase in interest rates would increase our annual interest expense by approximately \$11 million. For further information regarding our interest rates, see Note 12 of the Notes to the Consolidated Financial Statements in Part II, Item 8. "Financial Statements and Supplementary Data."

Item 8. Financial Statements and Supplementary Data

REPORT OF INDEPENDENT REGISTERED PUBLIC ACCOUNTING FIRM

To the Board of Directors of Enable GP, LLC and Unitholders of Enable Midstream Partners, LP Oklahoma City, Oklahoma

Opinion on the Financial Statements

We have audited the accompanying consolidated balance sheets of Enable Midstream Partners, LP and subsidiaries (the "Partnership") as of December 31, 2020 and 2019, the related consolidated statements of income, comprehensive income, cash flows and partners' equity, for each of the three years in the period ended December 31, 2020, and the related notes (collectively referred to as the "financial statements"). In our opinion, the financial statements present fairly, in all material respects, the financial position of the Partnership as of December 31, 2020 and 2019, and the results of its operations and its cash flows for each of the three years in the period ended December 31, 2020, in conformity with accounting principles generally accepted in the United States of America.

We have also audited, in accordance with the standards of the Public Company Accounting Oversight Board (United States) (PCAOB), the Partnership's internal control over financial reporting as of December 31, 2020, based on criteria established in *Internal Control - Integrated Framework (2013)* issued by the Committee of Sponsoring Organizations of the Treadway Commission and our report dated February 24, 2021, expressed an unqualified opinion on the Partnership's internal control over financial reporting.

Basis for Opinion

These financial statements are the responsibility of the Partnership's management. Our responsibility is to express an opinion on the Partnership's financial statements based on our audits. We are a public accounting firm registered with the PCAOB and are required to be independent with respect to the Partnership in accordance with the U.S. federal securities laws and the applicable rules and regulations of the Securities and Exchange Commission and the PCAOB.

We conducted our audits in accordance with the standards of the PCAOB. Those standards require that we plan and perform the audit to obtain reasonable assurance about whether the financial statements are free of material misstatement, whether due to error or fraud. Our audits included performing procedures to assess the risks of material misstatement of the financial statements, whether due to error or fraud, and performing procedures that respond to those risks. Such procedures included examining, on a test basis, evidence regarding the amounts and disclosures in the financial statements. Our audits also included evaluating the accounting principles used and significant estimates made by management, as well as evaluating the overall presentation of the financial statements. We believe that our audits provide a reasonable basis for our opinion.

Critical Audit Matters

The critical audit matters communicated below are matters arising from the current-period audit of the financial statements that were communicated or required to be communicated to the audit committee and that (1) relate to accounts or disclosures that are material to the financial statements and (2) involved our especially challenging, subjective, or complex judgments. The communication of critical audit matters does not alter in any way our opinion on the financial statements, taken as a whole, and we are not, by communicating the critical audit matters below, providing separate opinions on the critical audit matters or on the accounts or disclosures to which they relate.

Evaluation of the estimated undiscounted cash flows in the long-lived assets impairment analysis - Refer to Notes 1 and 8 to the consolidated financial statements

Critical Audit Matter Description

The Partnership periodically evaluates long-lived assets, including property, plant and equipment, and specifically identifiable intangibles other than goodwill, when events or changes in circumstances indicate that the carrying value of these assets may not be recoverable. The determination of whether an impairment has occurred is based on an estimate of undiscounted cash flows attributable to the assets, as compared to the carrying value of the assets.

Due to decreases in natural gas and NGL market prices during 2020 as a result of the ongoing COVID-19 pandemic and the economic effects of the pandemic, together with the dispute over crude oil production levels between Russia and members of OPEC led by Saudi Arabia, events or changes in circumstances indicated that the carrying value of certain assets groups in the Gathering & Processing ("G&P") segment may not be recoverable. The net book value of the G&P asset groups was \$7,470 million as of December 31, 2020. The Partnership recognized a \$16 million impairment during the year ended December 31, 2020.

Given the significant judgments made by management to estimate the recoverability of G&P asset groups, performing audit procedures to evaluate the reasonableness of management's estimates and assumptions related to forecasts of future revenues, including the revenue growth rate, of G&P asset groups required a high degree of auditor judgment and an increased extent of effort, including the need to involve our fair value specialists.

How the Critical Audit Matter Was Addressed in the Audit

Our audit procedures related to the forecasts of future revenues, including the revenue growth rate, used by management to estimate the recoverability of G&P asset groups included the following, among others:

- We tested the effectiveness of controls over management's long-lived assets impairment evaluation, including those over the determination of the recoverability of G&P asset groups, such as controls related to management's forecasts of future revenues, including the revenue growth rate.
- We evaluated management's ability to accurately forecast future revenues by comparing actual results to management's historical forecasts.
- We evaluated the reasonableness of management's revenue forecasts by comparing the forecasts to:
 - Agreements in place between the Partnership and current customers for G&P asset groups.
 - Historical revenues.
 - Internal communications to management and the Board of Directors.
 - Forecasted information included in Partnership press releases as well as in analyst and industry reports for the Partnership and certain of its peer companies.
- With the assistance of our fair value specialists, we evaluated the reasonableness of the revenue growth rate by:
 - Testing the source information underlying the determination of the revenue growth rate and the mathematical accuracy of the calculation.
 - Developing a range of independent estimates and comparing those to the revenue growth rate selected by management.

Other-Than-Temporary-Impairment ("OTTI") of the Southeast Supply Header, LLC ("SESH") equity method investment - Refer to Notes 1 and 11 to the consolidated financial statements

Critical Audit Matter Description

SESH is an approximately 290-mile interstate pipeline that provides transportation services in Louisiana, Mississippi and Alabama. The Partnership own a 50% interest in SESH and provides field operations for the pipeline. Enbridge Inc. owns the remaining 50% interest in SESH and provides gas control and commercial operations for the pipeline.

The Partnership evaluates its investment in equity method affiliate for impairment when factors indicate that an other than temporary decrease in the fair value of its investment has occurred and the fair value of its investment is less than the carrying amount.

During the third quarter of 2020, due to the expiration of a transportation contract and the current status of renewal negotiations, the Partnership evaluated its equity method investment in SESH for other-than-temporary impairment. The Partnership utilized the market and income approaches to measure the estimated fair value of its investment in SESH. The Partnership determined the decline in value of its investment in SESH was other-than-temporary, and recorded an impairment of its investment in SESH of \$225 million.

Given the significant judgments made by management to estimate the fair value of SESH, performing audit procedures to evaluate the reasonableness of management's estimates and assumptions related to forecasts of future revenues, including the revenue growth rate, and the selection of the weighted average cost of capital and market multiple of SESH required a high degree of auditor judgment and an increased extent of effort, including the need to involve our fair value specialists.

How the Critical Audit Matter Was Addressed in the Audit

Our audit procedures related to the weighted average cost of capital, market multiple, and forecasts of future revenues, including the revenue growth rate, used by management to estimate the fair value of SESH included the following, among others:

- We tested the effectiveness of controls over management's equity method investment impairment evaluation, including those over the determination of the fair value of SESH, such as controls related to management's forecasts of future revenues, including the revenue growth rate, and selection of the weighted average cost of capital and market multiple.
- · We evaluated management's ability to accurately forecast future revenues by comparing actual results to management's historical forecasts.
- We evaluated the reasonableness of management's revenue forecasts by comparing the forecasts to:
 - Agreements in place between SESH and current customers.
 - Historical revenues.
 - Internal communications to management and the Board of Directors.
- With the assistance of our fair value specialists, we evaluated the reasonableness of the (1) valuation methodology and (2) weighted average cost of capital, market multiple, and revenue growth rate by:
 - Testing the source information underlying the determination of the weighted average cost of capital, market multiple, and revenue growth rate and the mathematical accuracy of the calculations.
 - Developing a range of independent estimates and comparing those to the weighted average cost of capital, market multiple, and revenue growth rate selected by management.

/s/ DELOITTE & TOUCHE LLP

Oklahoma City, Oklahoma February 24, 2021

We have served as the Partnership's auditor since 2013.

ENABLE MIDSTREAM PARTNERS, LP CONSOLIDATED STATEMENTS OF INCOME

	Year Ended December 31,					
	2020 2019			2019		2018
	(In millions, except per unit			t data)	t data)	
Revenues (including revenues from affiliates (Note 16)):						
Product sales	\$	1,132	\$	1,533	\$	2,106
Service revenues		1,331		1,427		1,325
Total Revenues		2,463		2,960		3,431
Cost and Expenses (including expenses from affiliates (Note 16)):						
Cost of natural gas and natural gas liquids (excluding depreciation and amortization shown separately)		965		1,279		1,819
Operation and maintenance		418		423		388
General and administrative		98		103		113
Depreciation and amortization		420		433		398
Impairments of property, plant and equipment and goodwill (Notes 8 and 10)		28		86		_
Taxes other than income tax		69		67		65
Total Cost and Expenses		1,998		2,391		2,783
Operating Income		465		569		648
Other Income (Expense):						
Interest expense		(178)		(190)		(152)
Equity in earnings (losses) of equity method affiliate, net		(210)		17		26
Other, net		6		3		_
Total Other Expense		(382)		(170)		(126)
Income Before Income Tax		83		399		522
Income tax benefit		_		(1)		(1)
Net Income	\$	83	\$	400	\$	523
Less: Net income (loss) attributable to noncontrolling interests		(5)		4		2
Net Income Attributable to Limited Partners	\$	88	\$	396	\$	521
Less: Series A Preferred Unit distributions (Note 7)		36		36		36
Net Income Attributable to Common Units (Note 6)	\$	52	\$	360	\$	485
Basic and diluted earnings per common unit (Note 6)						
Basic Basic	\$	0.12	\$	0.83	\$	1.12
Diluted	\$	0.12	\$	0.82	\$	1.11

ENABLE MIDSTREAM PARTNERS, LP CONSOLIDATED STATEMENTS OF COMPREHENSIVE INCOME

	Year Ended December 31,							
	20	020	2019		2018			
	·		(In millions)		_			
Net income	\$	83	\$ 400	\$	523			
Other comprehensive loss:								
Change in fair value of interest rate derivative instruments		(7)	(3)		_			
Reclassification of interest rate derivative losses to net income		4	_		_			
Other comprehensive loss		(3)	(3)		_			
Comprehensive income		80	397		523			
Less: Comprehensive income (loss) attributable to noncontrolling interests		(5)	4		2			
Comprehensive income attributable to Limited Partners	\$	85	\$ 393	\$	521			

ENABLE MIDSTREAM PARTNERS, LP CONSOLIDATED BALANCE SHEETS

	December 31,			
	2020			2019
		(In millions,	except	units)
Current Assets:				
Cash and cash equivalents	\$	3	\$	4
Accounts receivable, net of allowance for doubtful accounts (Note 1)		248		244
Accounts receivable—affiliated companies		15		25
Inventory		42		46
Gas imbalances		42		35
Other current assets		31		35
Total current assets		381		389
Property, Plant and Equipment:				
Property, plant and equipment		13,220		13,161
Less accumulated depreciation and amortization		2,555		2,291
Property, plant and equipment, net		10,665		10,870
Other Assets:				,
Intangible assets, net		539		601
Goodwill		_		12
Investment in equity method affiliate		76		309
Other		68		85
Total other assets		683		1,007
Total Assets	\$	11,729	\$	12,266
Current Liabilities:	Ψ	11,727	Ψ	12,200
Accounts payable	\$	149	\$	161
Accounts payable—affiliated companies	Ф	2	ψ	1
Short-term debt		250		155
Current portion of long-term debt		230		251
Taxes accrued		34		32
Gas imbalances		19		19
		43		31
Accrued compensation				
Customer deposits Other		18		17
		67	_	113
Total current liabilities	_	582	_	780
Other Liabilities:		_		
Accumulated deferred income tax, net		5		4
Regulatory liabilities		25		24
Other		71		80
Total other liabilities		101		108
Long-Term Debt		3,951		3,969
Commitments and Contingencies (Note 17)				
Partners' Equity:				
Series A Preferred Units (14,520,000 issued and outstanding at December 31, 2020 and December 31, 2019 respectively)	,	362		362
Common Units (435,549,892 issued and outstanding at December 31, 2020 and 435,201,365 issued and outstanding at December 31, 2019)		6,713		7,013
Accumulated other comprehensive loss		(6)		(3)
Noncontrolling interests		26		37
Total Partners' Equity		7,095		7,409
Total Liabilities and Partners' Equity	\$	11,729	\$	12,266
1 4		11,727	*	12,200

ENABLE MIDSTREAM PARTNERS, LP CONSOLIDATED STATEMENTS OF CASH FLOWS

		Year Ended December 31,			
		2020 2019			
Cash Flows from Operating Activities:	Φ.	0.0	Φ. 400		
Net income	\$	83	\$ 400	\$ 523	
Adjustments to reconcile net income to net cash provided by operating activities:		400	122	200	
Depreciation and amortization		420	433	398	
Deferred income tax		1	(1)	(1)	
Impairments of property, plant and equipment and goodwill		28	86	_	
Net loss on sale/retirement of assets		24	8	1	
Gain on extinguishment of debt		(5)	_	_	
Equity in (earnings) losses of equity method affiliate, net		210	(17)	(26)	
Return on investment in equity method affiliate		15	17	26	
Equity-based compensation		13	16	16	
Amortization of debt costs and discount (premium)		4	(1)	(1)	
Changes in other assets and liabilities:					
Accounts receivable, net		(5)	43	(10)	
Accounts receivable—affiliated companies		10	(6)	(1)	
Inventory		4	4	(10)	
Gas imbalance assets		(7)	(6)	8	
Other current assets		3	9	(21)	
Other assets		5	11	(12)	
Accounts payable		(10)	(75)	4	
Accounts payable—affiliated companies		1	(3)	1	
Gas imbalance liabilities		_	(3)	10	
Other current liabilities		(32)	39	4	
Other liabilities		(5)	(12)	15	
Net cash provided by operating activities		757	942	924	
Cash Flows from Investing Activities:					
Capital expenditures		(215)	(432)	(728)	
Acquisitions, net of cash acquired		_	_	(443)	
Proceeds from sale of assets		20	1	8	
Proceeds from insurance		1	1	2	
Return of investment in equity method affiliate		8	8	7	
Other, net		4	(8)	_	
Net cash used in investing activities		(182)	(430)	(1,154)	
Cash Flows from Financing Activities:					
Increase (decrease) increase in short-term debt		95	(494)	244	
Proceeds from long-term debt, net of issuance costs		_	1,544	787	
Repayment of long-term debt		(267)	(700)	(450)	
Proceeds from Revolving Credit Facility		869	_	350	
Repayment of Revolving Credit Facility		(869)	(250)	(100)	
Proceeds from issuance of common units, net of issuance costs		(00)	(200)	2	
Distributions to common unitholders		(360)	(564)	(551)	
Distributions to preferred unitholders		(36)	(36)	(36)	
Distributions to non-controlling interests		(6)	(5)	(4)	
Cash paid for employee equity-based compensation		(2)	(25)	(9)	
Net cash (used in) provided by financing activities					
		(576)	(530)	233	
Net (Decrease) Increase in Cash and Cash Equivalents		(1)	(18)	3	
Cash and Cash Equivalents at Beginning of Period		4	22	19	
Cash and Cash Equivalents at End of Period	\$	3	\$ 4	\$ 22	

ENABLE MIDSTREAM PARTNERS, LP CONSOLIDATED STATEMENTS OF PARTNERS' EQUITY

	Series A Pro	eferre	d Units	Commo	on U	nits	Accumulated Other Comprehensive Earnings		Noncontrolling Interest		Total Partners' Equity
	Units		Value	Units		Value	Value		Value		Value
						(In m	nillions)				
Balance as of December 31, 2017	15	\$	362	433	\$	7,280	\$ —	\$	12	\$	7,654
Net income	_		36	_		485	_		2		523
Issuance of common units	_		_	_		2	_		_		2
Acquisition of EOCS	_		_	_		_	_		28		28
Distributions			(36)	_		(551)	_		(4)		(591)
Equity-based compensation, net of units for employee taxes						2			<u> </u>		2
Balance as of December 31, 2018	15	\$	362	433	\$	7,218	\$	\$	38	\$	7,618
Net income			36			360			4		400
Other comprehensive loss	_		_	_		_	(3)		_		(3)
Distributions	_		(36)	_		(564)	_		(5)		(605)
Equity-based compensation, net of units for employee taxes	_		_	2		(1)	_		_		(1)
Balance as of December 31, 2019	15	\$	362	435	\$	7,013	\$ (3)	\$	37	\$	7,409
Net income (loss)			36	_	_	52	_		(5)		83
Other comprehensive loss	_		_	_		_	(3)		_		(3)
Distributions	_		(36)	_		(360)	_		(6)		(402)
Equity-based compensation, net of units for employee taxes	_		_	_		11	_		_		11
Impact of adoption of financial instruments-credit losses accounting standard (Note 1)			_			(3)					(3)
Balance as of December 31, 2020	15	\$	362	435	\$	6,713	\$ (6)	\$	26	\$	7,095

ENABLE MIDSTREAM PARTNERS, LP NOTES TO THE CONSOLIDATED FINANCIAL STATEMENTS

(1) Summary of Significant Accounting Policies

Organization

Enable Midstream Partners, LP (the Partnership) is a Delaware limited partnership formed on May 1, 2013. The Partnership's assets and operations are organized into two reportable segments: (i) gathering and processing and (ii) transportation and storage. Our gathering and processing segment primarily provides natural gas gathering and processing services to our producer customers and crude oil, condensate and produced water gathering services to our producer and refiner customers. Our transportation and storage segment provides interstate and intrastate natural gas pipeline transportation and storage services primarily to our producer, power plant, LDC and industrial end-user customers. Our natural gas gathering and processing assets are primarily located in Oklahoma, Texas, Arkansas and Louisiana and serve natural gas production in the Anadarko, Arkoma and Ark-La-Tex Basins. Our crude oil gathering assets are located in Oklahoma and North Dakota and serve crude oil production in the Anadarko and Williston Basins. Our natural gas transportation and storage assets consist primarily of an interstate pipeline system extending from western Oklahoma and the Texas Panhandle to Louisiana, an interstate pipeline system extending from Louisiana to Alabama.

CenterPoint Energy and OGE Energy each have 50% of the management interests in Enable GP. Enable GP is the general partner of the Partnership and has no other operating activities. Enable GP is governed by a board made up of two representatives designated by each of CenterPoint Energy and OGE Energy, along with the Partnership's Chief Executive Officer and three independent board members CenterPoint Energy and OGE Energy mutually agreed to appoint. CenterPoint Energy and OGE Energy also own a 40% and 60% interest, respectively, in the incentive distribution rights held by Enable GP

At December 31, 2020, CenterPoint Energy held approximately 53.7% or 233,856,623 of the Partnership's common units, and OGE Energy held approximately 25.5% or 110,982,805 of the Partnership's common units. Additionally, CenterPoint Energy holds 14,520,000 Series A Preferred Units. See Note 7 for further information related to the Series A Preferred Units. The limited partner interests of the Partnership have limited voting rights on matters affecting the business. As such, limited partners do not have rights to elect Enable GP on an annual or continuing basis and may not remove Enable GP without at least a 75% vote by all unitholders, including all units held by the Partnership's limited partners, and Enable GP and its affiliates, voting together as a single class.

For the years ended December 31, 2020, 2019 and 2018, the Partnership owned a 50% interest in SESH. See Note 11 for further discussion of SESH. For the years ended December 31, 2020, 2019 and 2018, the Partnership owned a 50% ownership interest in Atoka and consolidated Atoka in the accompanying Consolidated Financial Statements as EOIT acted as the managing member of Atoka and had control over the operations of Atoka. In addition, for the period of November 1, 2018 through December 31, 2020, the Partnership owned a 60% interest in ESCP, which is consolidated in the accompanying Consolidated Financial Statements as EOCS acted as the managing member of ESCP and had control over the operations of ESCP.

Basis of Presentation

The accompanying Consolidated Financial Statements and related notes of the Partnership have been prepared pursuant to the rules and regulations of the SEC and GAAP.

For a description of the Partnership's reportable segments, see Note 20.

Use of Estimates

The preparation of financial statements in conformity with GAAP requires management to make estimates and assumptions that affect the reported amounts of assets and liabilities, disclosure of contingent assets and liabilities at the date of the financial statements and the reported amounts of revenues and expenses during the reporting period. Actual results could differ from those estimates.

Revenue Recognition

The Partnership generates the majority of its revenues from midstream energy services, including natural gas gathering, processing, transportation and storage and crude oil, condensate and produced water gathering. The Partnership performs these services under various contractual arrangements, which include fee-based contract arrangements and arrangements pursuant to which it purchases and resells commodities in connection with providing the related service and earns a net margin for its fee. The Partnership reflects revenue as Product sales and Service revenues on the Consolidated Statements of Income as follows:

Product sales: Product sales represent the sale of natural gas, NGLs, crude oil and condensate where the product is purchased and used in connection with providing the Partnership's midstream services.

Service revenues: Service revenues represent all other revenue generated as a result of performing the Partnership's midstream services.

The Partnership recognizes revenue from natural gas gathering, processing, transportation and storage and crude oil, condensate and water gathering services to third parties in accordance with ASU No. 2014-09 "Revenue from Contracts with Customers" (Topic 606). Under Topic 606, revenue is recognized at an amount that reflects the consideration to which the entity expects to be entitled in exchange for transferring goods or services. The determination of that amount and the timing of recognition is based on identifying the contracts with customers, identifying the performance obligations in the contract, determining the transaction price, allocating the transaction price to the performance obligations in the contract, and ultimately recognizing revenue when (or as) the entity satisfies the performance obligation.

Service revenues for gathering, processing, transportation and storage services for the Partnership are recorded each month as services have been completed and performance obligations are met. Product revenues are recognized when control is transferred. Monthly revenues are based on the current month's estimated volumes, contracted prices (considering current commodity prices), historical seasonal fluctuations and any known adjustments. The estimates are reversed in the following month and customers are billed on actual volumes and contracted prices. Gas sales are calculated on the current month's nominations and contracted prices. Revenues associated with the production of NGLs are estimated based on the current month's estimated production and contracted prices. These amounts are reversed in the following month and the customers are billed on actual production and contracted prices. Estimated revenues are reflected in Accounts receivable, net or Accounts receivable—affiliated companies, as appropriate, on the Consolidated Balance Sheets and in Total revenues on the Consolidated Statements of Income.

The Partnership records deferred revenue when it receives consideration from a third party before achieving certain criteria that must be met for revenue to be recognized in accordance with GAAP.

The Partnership relies on certain key natural gas producer customers for a significant portion of natural gas and NGLs supply. The Partnership relies on certain key utilities for a significant portion of transportation and storage demand. The Partnership depends on third-party facilities to transport and fractionate NGLs that it delivers to third parties at the inlet of their facilities. For the year ended December 31, 2020, one non-affiliate customer accounted for approximately 13%, or \$310 million of our consolidated revenue. For the year ended December 31, 2019, one non-affiliate customer accounted for approximately 11%, or \$328 million of our consolidated revenue. These revenues were primarily included in our gathering and processing segment. There are no revenue concentrations with individual non-affiliate customers in the year ended December 31, 2018. See note 16 for more information on revenues from affiliates.

Natural Gas and Natural Gas Liquids Purchases

Cost of natural gas and natural gas liquids represents the cost of our natural gas and natural gas liquids purchased exclusive of depreciation and amortization, Operation and maintenance and General and administrative expenses and consists primarily of product and fuel costs. Estimates for purchases are based on estimated volumes and contracted purchase prices. Estimated purchases are included in Accounts Payable or Accounts Payable-affiliated companies, as appropriate, on the Consolidated Balance Sheets and in Cost of natural gas and natural gas liquids, excluding Depreciation and amortization on the Consolidated Statements of Income.

Operation and Maintenance and General and Administrative Expense

Operation and maintenance expense represents the cost of our service related revenues and consists primarily of labor expenses, lease costs, utility costs, insurance premiums and repairs and maintenance expenses directly related to the operations

of assets. General and administrative expense represents cost incurred to manage the business. This expense includes cost of general corporate services, such as treasury, accounting, legal, information technology and human resources and all other expenses necessary or appropriate to the conduct of business. Any Operation and maintenance expense and General and administrative expense associated with product sales is immaterial.

Environmental Costs

The Partnership expenses or capitalizes environmental expenditures, as appropriate, depending on their future economic benefit. The Partnership expenses amounts that relate to an existing condition caused by past operations that do not have future economic benefit. The Partnership records undiscounted liabilities related to these future costs when environmental assessments and/or remediation activities are probable and the costs can be reasonably estimated. There are \$3 million and \$0 accrued at December 31, 2020 and 2019, respectively.

Depreciation and Amortization Expense

Depreciation is computed using the straight-line method based on economic lives or a regulatory-mandated recovery period. Amortization of intangible assets is computed using the straight-line method over the respective lives of the intangible assets.

The computation of depreciation expense requires judgment regarding the estimated useful lives and salvage value of assets at the time the assets are placed in service. As circumstances warrant, useful lives are adjusted when changes in planned use, changes in estimated production lives of affiliated natural gas basins or other factors indicate that a different life would be more appropriate. Such changes could materially impact future depreciation expense. Changes in useful lives that do not result in the impairment of an asset are recognized prospectively. The computation of amortization expense on intangible assets requires judgment regarding the amortization method used. Intangible assets are amortized on a straight-line basis over their useful lives using a method of amortization that reflects the pattern in which the economic benefits of the intangible asset are consumed.

Income Tax

The Partnership's earnings are not subject to income tax (other than Texas state margin tax and taxes associated with the Partnership's corporate subsidiary Enable Midstream Services) and are taxable at the individual partner level. For more information, see Note 18.

We account for deferred income tax related to the federal and state jurisdictions using the asset and liability method. Under this method, deferred tax assets and liabilities are recognized for the future taxes attributable to the difference between financial statement carrying amounts of assets and liabilities and their respective tax basis. Deferred tax assets are also recognized for the future tax benefits attributable to the expected utilization of tax net operating loss carryforwards. In the event future utilization is determined to be unlikely, a valuation allowance is provided to reduce the tax benefits from such assets. Deferred tax assets and liabilities are measured using enacted tax rates in effect for the period in which the temporary differences and carryforwards are expected to be recovered or settled. The effect of a change in tax rates is recognized in the period which includes the enactment date. The Partnership recognizes interest and penalties as a component of income tax expense.

Cash and Cash Equivalents

The Partnership considers cash equivalents to be short-term, highly liquid investments with maturities of three months or less from the date of purchase. The Consolidated Balance Sheets have \$3 million and \$4 million of cash and cash equivalents as of December 31, 2020 and 2019, respectively.

Accounts Receivable and Allowance for Doubtful Accounts

The Partnership adopted ASU No. 2016-13, "Financial Instruments - Credit Losses (Topic 326): Measurement of Credit Losses on Financial Instruments" on January 1, 2020. Upon adoption, the Partnership recognized a \$3 million cumulative adjustment to Partners' Equity and a corresponding adjustment to Allowance for doubtful accounts.

Accounts receivable are recorded at the invoiced amount and do not typically bear interest. The determination of the allowance for doubtful accounts requires management to make estimates and judgments regarding our customers' ability to pay. The allowance for doubtful accounts is determined based primarily upon the historical loss-rate method established for various pools of accounts receivables with similar levels of credit risk. The historical loss-rates are then adjusted, as necessary, based on current conditions and forecast information that could result in future uncollectable amounts. On an ongoing basis, we evaluate our customers' financial strength based on aging of accounts receivable, payment history and review of other relevant information, including ratings agency credit ratings and alerts, publicly available reports and news releases, and bank and trade references. It is the policy of management to review the outstanding accounts receivable and other receivable balances within other assets at least quarterly, giving consideration to credit losses, the aging of receivables, specific customer circumstances that may impact their ability to pay the amounts due and current and forecast economic conditions over the assets contractual lives. The following table summarizes the required allowance for doubtful accounts.

	<u>_</u>	December 31, 2020	January 1, 2020				
		(In millions)					
Accounts receivable	\$	1	\$	2			
Other assets		3		3			
Total Allowance for doubtful accounts	\$	4	\$	5			

Inventory

Materials and supplies inventory is valued at cost and is subsequently recorded at the lower of cost or net realizable value. The Partnership recorded no write-downs to net realizable value related to materials and supplies inventory disposed or identified as excess or obsolete for each of the years ended December 31, 2020, 2019 and 2018. Materials and supplies are recorded to inventory when purchased and, as appropriate, subsequently charged to operation and maintenance expense on the Consolidated Statements of Income or capitalized to property, plant and equipment on the Consolidated Balance Sheets when installed.

Natural gas inventory is held, through the transportation and storage reportable segment, to provide operational support for the intrastate pipeline deliveries and to manage leased intrastate storage capacity. Natural gas liquids inventory is held, through the gathering and processing reportable segment, due to timing differences between the production of certain natural gas liquids and ultimate sale to third parties. Natural gas and natural gas liquids inventory is valued using moving average cost and is subsequently recorded at the lower of cost or net realizable value. During the years ended December 31, 2020, 2019 and 2018, the Partnership recorded write-downs to net realizable value related to natural gas and natural gas liquids inventory of \$10 million, \$8 million and \$4 million, respectively. The cost of gas associated with sales of natural gas and natural gas liquids inventory is presented in Cost of natural gas and natural gas liquids, excluding depreciation and amortization on the Consolidated Statements of Income.

		December 31,					
	2020	2020					
		(In m	illions)				
Materials and supplies	\$	32	\$	32			
Natural gas and natural gas liquids		10		14			
Total Inventory	\$	42	\$	46			

Gas Imbalances

Gas imbalances occur when the actual amounts of natural gas delivered from or received by the Partnership's pipeline systems differ from the amounts scheduled to be delivered or received. Imbalances are due to or due from shippers and operators and can be settled in cash or natural gas depending on contractual terms. The Partnership values all imbalances at individual, or where appropriate an average of, current market indices applicable to the Partnership's operations, not to exceed net realizable value.

Long-Lived Assets (including Intangible Assets)

The Partnership records property, plant and equipment and intangible assets at historical cost. Newly constructed plant is

added to plant balances at cost which includes contracted services, direct labor, materials, overhead, transportation costs and capitalized interest. Replacements of units of property are capitalized as plant. For assets that belong to a common plant account, the replaced plant is removed from plant balances and charged to Accumulated depreciation. For assets that do not belong to a common plant account, the replaced plant is removed from plant balances with the related accumulated depreciation and the remaining balance net of any salvage proceeds is recorded as a loss in the Consolidated Statements of Income as Operation and maintenance expense. The Partnership expenses repair and maintenance costs as incurred. Repair, removal and maintenance costs are included in the Consolidated Statements of Income as Operation and maintenance expense.

Impairment of Long-Lived Assets (including Intangible Assets)

The Partnership periodically evaluates long-lived assets, including property, plant and equipment, and specifically identifiable intangibles other than goodwill, when events or changes in circumstances indicate that the carrying value of these assets may not be recoverable. The determination of whether an impairment has occurred is based on an estimate of undiscounted cash flows attributable to the assets, as compared to the carrying value of the assets. For more information, see Note 8.

Impairment of Investment in Equity Method Affiliate

The Partnership evaluates its Investment in equity method affiliate for impairment when factors indicate that an other than temporary decrease in the value of its investment has occurred and the carrying amount of its investment may not be recoverable. The Partnership utilizes the market or income approaches to estimate the fair value of the investment, also giving consideration to the alternative cost approach. Under the market approach, historical and current year forecasted cash flows are multiplied by a market multiple to determine fair value. Under the income approach, anticipated cash flows over a period of years plus a terminal value are discounted to present value using appropriate discount rates. The resulting fair value of the investment is then compared to the carrying amount of the investment and an impairment charge equal to the difference, is recorded to Equity in earnings (losses) of equity method affiliate, net. Any basis difference between our recognized Investment in equity method affiliate and the underlying financial statements of the affiliate are assigned to the applicable net assets of the affiliate. For more information, see Note 11.

Impairment of Goodwill

The Partnership assesses its goodwill for impairment annually on October 1st, or more frequently if events or changes in circumstances indicate that the carrying value of goodwill may not be recoverable. Goodwill is assessed for impairment by comparing the fair value of the reporting unit with its book value, including goodwill. The Partnership utilizes the market or income approaches to estimate the fair value of the reporting unit, also giving consideration to the alternative cost approach. Under the market approach, historical and current year forecasted cash flows are multiplied by a market multiple to determine fair value. Under the income approach, anticipated cash flows over a period of years plus a terminal value are discounted to present value using appropriate discount rates. The resulting fair value of the reporting unit is then compared to the carrying amount of the reporting unit and an impairment charge is recorded to goodwill for the difference. The Partnership performs its goodwill impairment testing at the reporting unit, which is one level below the transportation and storage and gathering and processing reportable segment level. For more information, see Note 10.

Regulatory Assets and Liabilities

The Partnership applies the guidance for accounting for regulated operations to portions of the transportation and storage reportable segment. The Partnership's rate-regulated businesses recognize removal costs as a component of depreciation expense in accordance with regulatory treatment. As of each of December 31, 2020 and 2019, these removal costs of \$25 million and \$24 million, respectively, are classified as Regulatory liabilities in the Consolidated Balance Sheets.

Capitalization of Interest and Allowance for Funds Used During Construction

Allowance for funds used during construction (AFUDC) represents the approximate net composite interest cost of borrowed funds and a reasonable return on the equity funds used for construction. Although AFUDC increases both utility plant and earnings, it is realized in cash when the assets are included in rates for entities that apply guidance for accounting for regulated operations. Capitalized interest represents the approximate net composite interest cost of borrowed funds used for construction. Interest and AFUDC are capitalized as a component of projects under construction and will be amortized over the assets' estimated useful lives. For the years ended December 31, 2020, 2019 and 2018, the Partnership capitalized interest and

AFUDC of \$2 million, \$2 million and \$6 million, respectively.

Derivative Instruments

The Partnership is exposed to various market risks. These risks arise from transactions entered into in the normal course of business. At times, the Partnership utilizes commodity derivative instruments such as physical forward contracts, financial futures and swaps to mitigate the impact of changes in commodity prices on its operating results and cash flows. Such derivatives are recognized in the Partnership's Consolidated Balance Sheets at their fair value unless the Partnership elects hedge accounting or the normal purchase and sales exemption for qualified physical transactions. For commodity derivative instruments not designated as hedging instruments, the gain or loss on the derivative is recognized in Product sales in the Consolidated Statements of Income. A commodity derivative may be designated as a normal purchase or normal sale if the intent is to physically receive or deliver the product for use or sale in the normal course of business.

At times, the Partnership utilizes interest rate derivative instruments such as swaps to mitigate the impact of changes in interest rates on its operating results and cash flows. Such derivatives are recognized in the Partnership's Consolidated Balance Sheets at their fair value. For interest rate derivative instruments designated as cash flow hedging instruments, the gain or loss on the derivative is recognized in Accumulated other comprehensive loss and will be reclassified to Interest expense in the same period in which the hedged transaction is recognized in earnings.

The Partnership's policies prohibit the use of leveraged financial instruments. A leveraged financial instrument, for this purpose, is a transaction involving a derivative whose financial impact will be based on an amount other than the notional amount or volume of the instrument.

Fair Value Measurements

The Partnership determines fair value as the price that would be received to sell an asset or paid to transfer a liability in an orderly transaction between market participants at the measurement date. As required, the Partnership utilizes valuation techniques that maximize the use of observable inputs (levels 1 and 2) and minimize the use of unobservable inputs (level 3) within the fair value hierarchy included in current accounting guidance. The Partnership generally applies the market approach to determine fair value. This method uses pricing and other information generated by market transactions for identical or comparable assets and liabilities. Assets and liabilities are classified within the fair value hierarchy based on the lowest level (least observable) input that is significant to the measurement in its entirety.

Equity-Based Compensation

The Partnership awards equity-based compensation to officers, directors and certain employees under the Long-Term Incentive Plan. All equity-based awards to officers, directors and employees under the Long-Term Incentive Plan, including grants of performance units, time-based phantom units (phantom units) and time-based restricted units (restricted units) are recognized in the Consolidated Statements of Income based on their fair values. The fair value of the phantom units and restricted units are based on the closing market price of the Partnership's common unit on the grant date. The fair value of the performance units is estimated on the grant date using a lattice-based valuation model that factors in information, including the expected distribution yield, expected price volatility, risk-free interest rate and the probable outcome of the market condition, over the expected life of the performance units. Compensation expense for the phantom unit and restricted unit awards is a fixed amount determined at the grant date fair value and is recognized as services are rendered by employees over a vesting period. The vesting of the performance unit awards is also contingent upon the probable outcome of the market condition. Depending on forfeitures and actual vesting, the compensation expense recognized related to the awards could increase or decrease.

Employee Benefit Plans

The Partnership has adopted the 401(k) Savings Plan, covering all full-time employees. Participant contributions are discretionary, and can be up to 70% of compensation, as pre-tax, Roth, and /or after-tax contributions, subject to certain limits. We match 100% of employee contributions up to 6% of each participant's eligible annual compensation, subject to certain limits. Matching contributions provided by the Partnership are immediately vested. The Partnership may also make discretionary profit sharing contributions. Allocations of such profit sharing contributions are based on the proportion of each participant's eligible compensation of the plan year to the total of all participants' eligible compensation, as defined. A participant must be employed on the last day of the Plan year in order to receive an allocation of profit sharing contributions.

Table of Contents

Profit sharing contributions must be approved by the Board of Directors annually. For the years ended December 31, 2020, 2019 and 2018, the Partnership contributed \$20 million, \$20 million and \$19 million, respectively.

During the years ended December 31, 2020, 2019 and 2018, the Partnership had certain employees who are participants under OGE Energy's defined benefit and retiree medical plans, who will remain seconded to the Partnership, subject to certain termination rights of the Partnership and OGE Energy. For the years ended December 31, 2020, 2019 and 2018, the Partnership reimbursed OGE Energy \$2 million, \$3 million and \$3 million, respectively, for these benefits. See Note 16 for further information related to our related party transactions.

(2) New Accounting Pronouncements

Reference Rate Reform

In March 2020, the FASB issued ASU No. 2020-04, "Reference Rate Reform (Topic 848): Facilitation of the Effects of Reference Rate Reform on Financial Reporting." This standard provides optional guidance, for a limited time, to ease the potential burden in accounting for or recognizing the effects of reference rate reform on financial reporting. The standard was effective upon issuance and generally can be applied through December 31, 2022. The Partnership adopted ASU 2020-04 during the year ended December 31, 2020. The implementation had no material impact on the Consolidated Financial Statements and related disclosures.

In January 2021, the FASB issued ASU No. 2021-01, "Reference Rate Reform (Topic 848): Scope." This standard clarifies that certain optional expedients and exceptions in ASC 848 for contract modifications and hedge accounting apply to derivatives that are affected by the discounting transition. ASU 2021-01 also amends the expedients and exceptions in ASC 848 to capture the incremental consequences of the scope clarification and to tailor the existing guidance to derivative instruments affected by the discounting transition. ASU 2021-01 was effective upon issuance and generally can be applied through December 31, 2022. The Partnership expects to adopt this standard in the first quarter of 2021 and does not expect the adoption of this standard to have a material impact on the Consolidated Financial Statements and related disclosures.

(3) Revenues

The following tables disaggregate total revenues by major source from contracts with customers and the gain on derivative activity for the years ended December 31, 2020, 2019 and 2018.

Year Ended December 31, 2020							
	Gathering and Processing		Transportation and Storage	Eliminations			Total
			(In mi	llion	s)		
\$	249	\$	328	\$	(285)	\$	292
	762		10		(10)		762
	68		_		_		68
	1,079		338		(295)		1,122
	8		2		_		10
\$	1,087	\$	340	\$	(295)	\$	1,132
\$	135	\$	491	\$	_	\$	626
	664		50		(9)		705
\$	799	\$	541	\$	(9)	\$	1,331
\$	1,886	\$	881	\$	(304)	\$	2,463
	\$	\$ 249 762 68 1,079 8 \$ 1,087 \$ 664 \$ 799	\$ 249 \$ 762 68 \$ 1,079 \$ \$ 1,087 \$ \$ 135 \$ 664 \$ 799 \$	Gathering and Processing Transportation and Storage \$ 249 \$ 328 762 10 68 — 1,079 338 8 2 \$ 1,087 \$ 340 \$ 135 \$ 491 664 50 \$ 799 \$ 541	Gathering and Processing Transportation and Storage (In million \$ 249 \$ 328 \$ 762 68 — 10 68 — 338 8 2 \$ 1,079 338 8 2 \$ 1,087 \$ 340 \$ 135 \$ 491 \$ 664 50 \$ 799 \$ 541	Processing and Storage Eliminations (In millions)	Gathering and Processing Transportation and Storage Eliminations \$ 249 \$ 328 \$ (285) \$ 762 10 (10) 68 — </td

	Year Ended December 31, 2019							
		Gathering and Processing		Transportation and Storage		Eliminations		Total
				(In m	illior	ıs)		
Revenues:								
Product sales:								
Natural gas	\$	368	\$	464	\$	(384)	\$	448
Natural gas liquids		943		19		(19)		943
Condensate		126		_		_		126
Total revenues from natural gas, natural gas liquids, and condensate		1,437		483		(403)		1,517
Gain on derivative activity		12		4		_		16
Total Product sales	\$	1,449	\$	487	\$	(403)	\$	1,533
Service revenues:								
Demand revenues	\$	274	\$	489	\$	_	\$	763
Volume-dependent revenues		615		62		(13)		664
Total Service revenues	\$	889	\$	551	\$	(13)	\$	1,427
Total Revenues	\$	2,338	\$	1,038	\$	(416)	\$	2,960

	Gathering and Processing	Transportation and Storage		Eliminations	Total
		 (In m	illio	ns)	
evenues:					
Product sales:					
Natural gas	\$ 480	\$ 590	\$	(506)	\$ 564
Natural gas liquids	1,405	30		(30)	1,405
Condensate	126	_		_	126
Total revenues from natural gas, natural gas liquids, and condensate	2,011	620		(536)	2,095
Gain on derivative activity	5	5		1	11
Total Product sales	\$ 2,016	\$ 625	\$	(535)	\$ 2,106
Service revenues:					
Demand revenues	\$ 252	\$ 472	\$	_	\$ 724
Volume-dependent revenues	550	65		(14)	601
Total Service revenues	\$ 802	\$ 537	\$	(14)	\$ 1,325
Total Revenues	\$ 2,818	\$ 1,162	\$	(549)	\$ 3,431

Year Ended December 31, 2018

Product Sales

Natural Gas, NGLs or Condensate

We deliver natural gas, NGLs and condensate to purchasers at contractually agreed-upon delivery points at which the purchaser takes custody, title, and risk of loss of the commodity. We recognize revenue at the point in time when control transfers to the purchaser at the delivery point based on the contractually agreed upon fixed or index-based price received.

Gain (Loss) on Derivative Activity

Included in Product sales are gains and losses on natural gas, natural gas liquids, and crude oil (for condensate) derivatives that are accounted for under guidance in ASC 815. See Note 13 for further discussion of our derivative and hedging activity.

Service Revenues

Service revenues include demand revenues and volume-dependent revenues, both of which include contracts with customers that typically contain a series of distinct services performed on discrete volumes. For these types of contracts with customers, we typically have a right to consideration from our customers in an amount that corresponds directly with the value to the customer of our performance completed to date and recognize service revenues in accordance with our election to use the right to invoice practical expedient.

Demand revenues

Our demand revenue arrangements are generally structured in one of the following ways:

- Under a firm arrangement, a customer agrees to pay a fixed fee for a contractually agreed upon pipeline or storage capacity, which results in
 performance obligations for each individual period of reservation. Once the services have been completed, or the customer no longer has
 access to the contracted capacity, revenue is recognized.
- Under a minimum volume commitment arrangement, a customer agrees to pay the contractually agreed upon gathering, compressing and treating fees for a minimum volume of natural gas or crude oil irrespective of whether or not the minimum volume of natural gas or crude oil is delivered, which results in performance obligations for each individual unit of volume. If the actual volumes exceed the minimum volume of natural gas or crude oil, the customer pays the contractually agreed upon gathering, compressing and treating fees for the excess volumes in addition to the fees paid for the minimum volume of natural gas or crude oil. Once the services have been completed, or the customer no longer has the ability to utilize the services, the performance obligation is met, and revenue is recognized. In addition, when certain minimum volume commitment fee arrangements include commitments of one year or more, significant judgment is used in interim commitment periods in which a customer's actual volumes are deficient in relation to the minimum volume commitment. Revenue is recognized in proportion to the pattern of past performance exercised by the customer or when the likelihood of the customer meeting the minimum volume commitment becomes remote.

Volume-dependent revenues

Our volume-dependent revenues primarily consist of gathering, compressing, treating, processing, transportation or storage services fees on contracts that exceed their contractually committed volume or do not have firm arrangements or minimum volume commitment arrangements. These revenues are generally variable because the volumes are dependent on throughput by third-party customers for which the service provided is only specified on a daily or monthly basis. Our other fee revenue arrangements typically recognize revenue as the service is performed and have pricing terms that are generally structured in one of the following ways: (1) Contractually agreed upon monetary fee for service or (2) contractually agreed upon consideration received in the form of natural gas or natural gas liquids, which are valued at the current month index-based price, which approximates fair value.

MRT Rate Case Settlements

In June 2018, MRT filed a general NGA rate case (the 2018 Rate Case), and in October 2019, MRT filed a second rate case (the 2019 Rate Case). MRT began collecting the rates proposed in the 2018 Rate Case, subject to refund, on January 1, 2019. On March 26, 2020, FERC issued an order approving settlements filed in the 2018 Rate Case and the 2019 Rate Case. Upon issuance of the order and approval of the settlement of the MRT rate cases, the Partnership recognized \$17 million of revenues from amounts previously held in reserve related to transportation and storage services performed in 2019. In May 2020, \$21 million previously held in reserve was refunded to customers, which is inclusive of interest.

Accounts Receivable

Payments for all types of revenues are typically received within 30 days of invoice. Invoices for all revenue types are sent on at least a monthly basis, except for the shortfall provisions under certain minimum volume commitment arrangements, which are typically invoiced annually. Accounts receivable includes accrued revenues associated with certain minimum volume commitments that will be invoiced at the conclusion of the measurement period specified under the respective contracts.

The following table summarizes the components of accounts receivable, net of allowance for doubtful accounts.

	Decembe	er 31, 2020	Decem	ber 31, 2019
Accounts Receivable:				
Customers	\$	245	\$	239
Contract assets (1)		12		18
Non-customers		6		12
Total Accounts Receivable (2)	\$	263	\$	269

⁽¹⁾ Contract assets reflected in Total Accounts Receivable include accrued minimum volume commitments. Contract assets are primarily attributable to revenues associated with estimated shortfall volumes on certain annual minimum volume commitment arrangements. Total Accounts Receivable does not include contract assets related to firm transportation contracts with tiered rates of \$9 million as of December 31, 2020 and \$6 million as of December 31, 2019, which are reflected in Other Assets.

Contract Liabilities

Our contract liabilities primarily consist of the following prepayments received from customers for which the good or service has not yet been provided in connection with the prepayment:

- Under certain firm arrangements, customers pay their demand fee prior to the month of contracted capacity. These fees are applied to the subsequent month's activity and are included in other current liabilities on the Consolidated Balance Sheets.
- Under certain demand and volume dependent arrangements, customers make contributions of aid in construction payments. For payments that are
 related to contracts under ASC 606, the payment is deferred and amortized over the life of the associated contract and the unamortized balance is
 included in other current or long-term liabilities on the Consolidated Balance Sheets.

The table below summarizes the change in the contract liabilities for the year ended December 31, 2020:

	Year Ended L	December :	31,
	 2020		2019
	(In mil	llions)	
Deferred revenues, beginning of period (1)	\$ 48	\$	48
Amounts recognized in revenues related to the beginning balance	(25)		(24)
Net additions	21		24
Deferred revenues, end of period (1)	\$ 44	\$	48

The table below summarizes the timing of recognition of these contract liabilities as of December 31, 2020:

	20	021	2022	2	2023		2024	2025 and	l After
					(In millions)				
Deferred revenues (1)	\$	23	\$	7	\$	6 \$	6	\$	2

⁽¹⁾ Deferred revenues includes deferred revenue—affiliated companies. This amount is included in Other current liabilities and Other long-term liabilities.

⁽²⁾ Total Accounts Receivable includes Accounts receivables, net of allowance for doubtful accounts and Accounts receivable—affiliated companies.

Remaining Performance Obligations

We apply certain practical expedients as permitted by ASC 606, in which we are not required to disclose information regarding remaining performance obligations associated with agreements with original expected durations of one year or less, agreements in which we have elected to recognize revenue in the amount to which we have the right to invoice, and agreements where the variable consideration is allocated entirely to wholly unsatisfied performance obligations that generally do not get resolved until actual volumes are delivered and the prices are known. However, certain agreements do not qualify for practical expedients, which consist primarily of firm arrangements and minimum volume commitment arrangements. Upon completion of the performance obligations associated with these arrangements, revenue is recognized as Service revenues in the Consolidated Statements of Income.

The table below summarizes the timing of recognition of the remaining performance obligations as of December 31, 2020.

	2	2021		2022		2023		2024		5 and After
					(Iı	n millions)				
Transportation and Storage	\$	443	\$	371	\$	336	\$	250	\$	938
Gathering and Processing		120		123		121		101		213
Total remaining performance obligations	\$	563	\$	494	\$	457	\$	351	\$	1,151

(4) Leases

On January 1, 2019, the Partnership adopted ASU 2016-02, "Leases (ASC 842)." This standard requires, among other things, that lessees recognize the following for all leases (with the exception of short-term leases) at the commencement date: (1) a lease liability, which is a lessee's obligation to make lease payments arising from a lease, measured on a discounted basis; and (2) a right-of-use asset, which is an asset that represents the lessee's right to use, or control the use of, a specified asset for the lease term. Lessees and lessors must apply a modified retrospective transition approach for leases existing at, or entered into after, the beginning of the earliest comparative period presented in the financial statements. The Partnership has applied the standard only to contracts that were not expired as of January 1, 2019.

The Partnership elected the optional transition practical expedient to not evaluate land easements that exist or expire before the Partnership's adoption of ASC 842 and that were not previously accounted for as leases under ASC 840. The Partnership elected the optional transition practical expedient to not reassess whether any expired or existing contracts are or contain leases, the lease classification for any expired or existing leases and initial direct costs for any existing leases. Upon adoption, we increased our asset and liability balances on the Consolidated Balance Sheets by approximately \$35 million due to the required recognition of right-of-use assets and corresponding lease liabilities for all lease obligations that were classified as operating leases. The Partnership did not recognize a material cumulative adjustment to the Consolidated Statements of Partners' Equity and we did not have any material changes in the timing of expense recognition or our accounting policies.

Description of Lease Contracts

Our lease obligations are primarily comprised of rentals of field equipment and office space, which are recorded as Operation and maintenance and General and administrative expenses in the Partnership's Consolidated Statements of Income. Other than the contractual terms for each lease obligation, the key inputs for our calculations of the initial right-of-use assets and corresponding lease liabilities are the expected remaining life and applicable discount rate. The Partnership is generally not aware of the implicit rate for either field equipment or office space rental arrangements, so discount rates are based upon the expected term of each arrangement and the Partnership's uncollateralized borrowing rate associated with the expected term at the time of lease inception. As of December 31, 2020, the weighted average remaining lease term is 7.0 years and the weighted average discount rate is 5.47%. A description of our lease contracts follows:

Field equipment: Field equipment has an expected lease term of 3 to 5 years, with contractual base terms of 1 to 3 years followed by month-to-month renewals. Field equipment rental arrangements do not generally contain any significant variable lease payments. While certain arrangements may include lower standby rates, field equipment is generally anticipated to be in use for all of its expected lease term. The Partnership has compression service agreements, some of which are on a month-to-month basis and some of which expire in 2021. The Partnership also has gas treating lease agreements, of which some are on a month-to-month basis, while others will expire in 2021 and in 2022. Field equipment lease costs are reflected in Operation and maintenance expense in the Consolidated Statements of Income.

Office spaces have an expected lease term of 7 to 10 years, which is currently the same as the contractual base term. Office space rental arrangements contain market-based renewal options of up to 15 years. Variable lease payments for office spaces are generally comprised of costs for utilities, maintenance and building management services. Variable lease payments due under office space rental arrangements began July 1, 2019, with amounts due monthly. The Partnership occupies principal executive offices in Oklahoma City, Oklahoma, as well as office space in Houston, Texas. Our office leases are long-term in nature and represent \$17 million of our right-of-use assets and \$20 million of our lease liability as of December 31, 2020. Office space lease costs, including a proportionate percentage of facility expenses, are reflected in General and administrative expense in the Consolidated Statements of Income.

The table below summarizes the operating leases included in the Consolidated Balance Sheets.

	Balance Sheet Location	December 31, 2020		Decei	nber 31, 2019
			(In m	illions)	
Operating lease asset	Other Assets	\$	25	\$	37
Total right-of-use assets		\$	25	\$	37
				'	
Operating lease liabilities	Other Current Liabilities	\$	4	\$	9
Operating lease liabilities	Other Liabilities		24		31
Total lease liabilities		\$	28	\$	40

As of December 31, 2020, all lease obligations were classified as operating leases. Therefore, all cash flows are reflected in Cash Flows from Operating Activities.

Year Ended December 31

The following table presents the Partnership's rental costs associated with field equipment and office space.

		2020	_	2019
		(In n	nillions)	
Rental Costs:				
Field equipment	\$	16	\$	29
Office space		6		7
The following table presents the Partnership's lease cost.				
	Y	ear Ended D	ecember	31,
	202			31, 2019
			:	
Lease Cost:		20	:	
Lease Cost: Operating lease cost		(In mill	:	
	202	(In mill	lions)	2019
Operating lease cost	202	(In mill	lions)	2019

The Partnership recorded short-term lease costs of \$1 million and \$2 million in the transportation and storage reportable segment during the years ended December 31, 2020 and 2019, respectively. All other lease costs were included in the gathering and processing reportable segment.

Under ASC 842, as of December 31, 2020, the Partnership has operating lease obligations expiring at various dates. Undiscounted cash flows for operating lease liabilities are as follows:

Non-cancellable	operating leases
(In mi	illions)
\$	6
	5
	5
	4
	3
	8
	31
·	3
\$	28
	(In mi

ASC 840 Lease Accounting

Under ASC 840 rental expense was \$35 million during the year ended December 31, 2018.

(5) Acquisition

EOCS Acquisition

On November 1, 2018, the Partnership acquired all of the equity interests in Velocity Holdings, LLC, now EOCS, which owns and operates a crude oil and condensate gathering system in the SCOOP and STACK plays of the Anadarko Basin, for approximately \$444 million in cash. The acquisition was accounted for as a business combination and was funded with borrowings under the commercial paper program. During the fourth quarter of 2018, the Partnership finalized the purchase price allocation as of November 1, 2018.

The following table presents the fair value of the identified assets acquired and liabilities assumed at the acquisition date:

Purchase price allocation (in millions):	
Assets acquired:	
Cash	\$ 1
Current Assets	3
Property, plant and equipment	124
Intangibles	259
Goodwill	86
Liabilities assumed:	
Current liabilities	 1
Less: Noncontrolling interest at fair value	28
Total identifiable net assets	\$ 444

The Partnership recognized intangible assets related to customer relationships. The acquired intangible assets will be amortized on a straight-line basis over the estimated customer contract life of approximately 15 years. Goodwill recognized from the acquisition primarily relates to greater operating leverage in the Anadarko Basin and is allocated to the gathering and processing reportable segment. Included within the acquisition was 60% of a 26-mile pipeline system joint venture with a third party which owns and operates a refinery connected to the EOCS system. This joint venture's financials have been consolidated within the accompanying Consolidated Financial Statements. The Partnership incurred approximately \$6 million of acquisition costs associated with this transaction during the year ended December 31, 2018, which were included in General and

administrative expense in the Consolidated Statements of Income. The Partnership determined not to include pro forma Consolidated Financial Statements for the year ended December 31, 2018, as the impact would not be material.

(6) Earnings Per Limited Partner Unit

Basic and diluted earnings per limited partner unit is calculated by dividing net income allocable to common and subordinated units by the weighted average number of common and subordinated units outstanding during the period. Any common units issued during the period are included on a weighted average basis for the days in which they were outstanding.

The following table illustrates the Partnership's calculation of earnings per unit for common units:

		Year Ended December 31,						
	202	0	2019)		2018		
		(In mi	llions, excep	t per unit	data)			
Net income	\$	83	\$	400	\$	523		
Net income (loss) attributable to noncontrolling interests		(5)		4		2		
Series A Preferred Unit distributions		36		36		36		
General partner interest in net income		_		_		_		
Net income available to common units	\$	52	\$	360	\$	485		
Net income allocable to common units	\$	52	\$	360	\$	485		
Dilutive effect of Series A Preferred Unit distribution (1)						_		
Diluted net income allocable to common units	\$	52	\$	360		485		
Basic weighted average number of outstanding common units (2)		437		436		434		
Dilutive effect of Series A Preferred Units (1)		_		_		_		
Dilutive effect of performance units (3)		1		1		2		
Diluted weighted average number of outstanding common units		438		437		436		
Basic and diluted earnings per common unit								
Basic Basic	\$	0.12	\$	0.83	\$	1.12		
	ф ф		ф Ф		ф Ф			
Diluted	\$	0.12	<u> </u>	0.82	7	1.11		

⁽¹⁾ For the years ended December 31, 2020, 2019, and 2018, the issuance of "if-converted" common units attributable to the Series A Preferred Units were excluded in the calculation of diluted earnings per common unit as the impact was anti-dilutive.

(7) Partners' Equity

The Partnership Agreement requires that, within 60 days after the end of each quarter, the Partnership distribute all of its available cash (as defined in the Partnership Agreement) to unitholders of record on the applicable record date.

⁽²⁾ Basic weighted average number of outstanding common units for the years ended December 31, 2020, 2019, and 2018 includes approximately 2 million, 1 million, and 1 million time-based phantom units, respectively.

⁽³⁾ The dilutive effect of the performance unit awards was less than \$0.01 per unit for the years ended December 31, 2020, 2019, and 2018.

The Partnership paid or has authorized payment of the following cash distributions to common and subordinated unitholders, as applicable, during 2020, 2019 and 2018 (in millions, except for per unit amounts):

Quarter Ended	Record Date	Payment Date	Per Unit Distribution		Tota	l Cash Distribution
2020						
December 31, 2020 (1)	February 22, 2021	March 1, 2021	\$	0.16525	\$	72
September 30, 2020	November 17, 2020	November 24, 2020		0.16525		72
June 30, 2020	August 18, 2020	August 25, 2020		0.16525		72
March 31, 2020	May 19, 2020	May 27, 2020		0.16525		72
2019						
December 31, 2019	February 18, 2020	February 25, 2020	\$	0.3305	\$	144
September 30, 2019	November 19, 2019	November 26, 2019		0.3305		144
June 30, 2019	August 20, 2019	August 27, 2019		0.3305		144
March 31, 2019	May 21, 2019	May 29, 2019		0.318		138
2018						
December 31, 2018	February 19, 2019	February 26, 2019	\$	0.318	\$	138
September 30, 2018	November 16, 2018	November 29, 2018		0.318		138
June 30, 2018	August 21, 2018	August 28, 2018		0.318		138
March 31, 2018	May 22, 2018	May 29, 2018		0.318		138

⁽¹⁾ The Board of Directors declared a \$0.16525 per common unit cash distribution on February 12, 2021, to be paid on March 1, 2021, to common unitholders of record at the close of business on February 22, 2021.

The Partnership paid or has authorized payment of the following cash distributions to holders of the Series A Preferred Units during 2020, 2019, and 2018 (in millions, except for per unit amounts):

Quarter Ended	Record Date	Payment Date	Per U	Per Unit Distribution		Total Cash Distribution
2020			<u> </u>	_		_
December 31, 2020 (1)	February 12, 2021	February 12, 2021	\$	0.625	\$	9
September 30, 2020	November 3, 2020	November 13, 2020		0.625		9
June 30, 2020	August 4, 2020	August 14, 2020		0.625		9
March 31, 2020	May 5, 2020	May 15, 2020		0.625		9
2019						
December 31, 2019	February 7, 2020	February 14, 2020	\$	0.625	\$	9
September 30, 2019	November 5, 2019	November 14, 2019		0.625		9
June 30, 2019	August 2, 2019	August 14, 2019		0.625		9
March 31, 2019	April 29, 2019	May 15, 2019		0.625	0.625	
2018						
December 31, 2018	February 8, 2019	February 14, 2019	\$	0.625	\$	9
September 30, 2018	November 6, 2018	November 14, 2018		0.625		9
June 30, 2018	August 1, 2018	August 14, 2018		0.625		9
March 31, 2018	May 1, 2018	May 15, 2018		0.625		9

⁽¹⁾ The Board of Directors declared a \$0.625 per Series A Preferred Unit cash distribution on February 12, 2021, to be paid on February 12, 2021 to Series A Preferred unitholders of record at the close of business on February 12, 2021.

General Partner Interest and Incentive Distribution Rights

Enable GP owns a non-economic general partner interest in the Partnership and, except as provided below with respect to incentive distribution rights, will not be entitled to distributions that the Partnership makes prior to the liquidation of the Partnership in respect of such general partner interest. Enable GP currently holds incentive distribution rights that entitle it to receive increasing percentages, up to a maximum of 50.0%, of the cash the Partnership distributes from operating surplus (as defined in the Partnership Agreement) in excess of \$0.330625 per unit per quarter. The maximum distribution of 50.0% does not include any distributions that Enable GP or its affiliates may receive on common units that they own.

Series A Preferred Units

The Partnership has 14,520,000 Series A Preferred Units, representing limited partner interests in the Partnership, which were issued at a price of \$25.00 per Series A Preferred Unit on February 18, 2016.

Pursuant to the Partnership Agreement, the Series A Preferred Units:

- rank senior to the Partnership's common units with respect to the payment of distributions and distribution of assets upon liquidation, dissolution and winding up;
- have no stated maturity;
- · are not subject to any sinking fund; and
- will remain outstanding indefinitely unless repurchased or redeemed by the Partnership or converted into its common units in connection with a change of control.

Holders of the Series A Preferred Units receive a quarterly cash distribution on a non-cumulative basis if and when declared by the General Partner, and subject to certain adjustments, equal to an annual rate of: 10% on the stated liquidation preference of \$25.00 from the date of original issue to, but not including, the five year anniversary of the original issue date; and thereafter a percentage of the stated liquidation preference equal to the sum of the three-month LIBOR plus 8.5%.

At any time on or after February 18, 2021, the Partnership may redeem the Series A Preferred Units, in whole or in part, from any source of funds legally available for such purpose, by paying \$25.50 per unit plus an amount equal to all accumulated and unpaid distributions thereon to the date of redemption, whether or not declared. Following changes of control or certain fundamental transactions, the Partnership (or a third-party with its prior written consent) may redeem the Series A Preferred Units. If, upon a change of control or certain fundamental transactions, the Partnership (or a third-party with its prior written consent) does not exercise this option, then the holders of the Series A Preferred Units have the option to convert the Series A Preferred Units into a number of common units per Series A Preferred Unit as set forth in the Partnership Agreement. If under certain circumstances the Series A Preferred Units are not eligible for trading on the New York Stock Exchange, the Series A Preferred Units are required to be redeemed by the Partnership.

In addition, the Partnership (or a third-party with its prior written consent) may redeem the Series A Preferred Units at any time following a reduction by any of the ratings agencies in the amount of equity content attributed to the Series A Preferred Units. On July 30, 2019, S&P announced that it was reclassifying the Series A Preferred Units from having 50% equity content to having minimal equity content. S&P's announcement followed a revision of its criteria for evaluating the amount of equity credit attributable to hybrid securities. As a result the reduction of equity content attributed to the Series A Preferred Units by S&P, the Partnership may redeem the Series A Preferred Units at any time, upon not less than 30 days' nor more than 60 days' notice, at a price of \$25.50 per Series A Preferred Unit plus an amount equal to all unpaid distributions thereon from the issuance date through the redemption date.

Holders of Series A Preferred Units have no voting rights except for limited voting rights with respect to potential amendments to the Partnership Agreement that have a material adverse effect on the existing terms of the Series A Preferred Units, the issuance by the Partnership of certain securities, approval of certain fundamental transactions and as required by law.

Upon the transfer of any Series A Preferred Unit to a non-affiliate of CenterPoint Energy, the Series A Preferred Units will automatically convert into a new series of preferred units (the Series B Preferred Units) on the later of the date of transfer and the second anniversary of the date of issue. The Series B Preferred Units will have the same terms as the Series A Preferred Units except that unpaid distributions on the Series B Preferred Units will accrue on a cumulative basis until paid.

At the closing of the private placement of Series A Preferred Units, the Partnership entered into a registration rights agreement with CenterPoint Energy, pursuant to which, among other things, CenterPoint Energy has certain rights to require the Partnership to file and maintain a registration statement with respect to the resale of the Series A Preferred Units and any other

series of preferred units or common units representing limited partner interests in the Partnership that are issuable upon conversion of the Series A Preferred Units.

ATM Program

On May 12, 2017, the Partnership entered into an ATM Equity Offering Sales Agreement in connection with an ATM Program. Pursuant to the ATM Program, the Partnership may issue and sell common units having an aggregate offering price of up to \$200 million, by sales methods and at prices determined by market conditions and other factors at the time of our offerings. For the year ended December 31, 2020, the Partnership did not sell any common units under the ATM Program. For the year ended December 31, 2019, the Partnership sold an aggregate of 140,920 common units under the ATM Program, which generated proceeds of approximately \$2 million (net of approximately \$25,000 of commissions). The registration statement filed with the SEC for the ATM Program expired on May 12, 2020, and the Partnership did not file a replacement registration statement.

(8) Property, Plant and Equipment

Property, plant and equipment includes the following:

	Weighted Average Useful Lives		Decem	iber 31,		
	(Years)		2020		2019	
			(In m	illions)		
Property, plant and equipment, gross:						
Gathering and Processing	34.5	\$	8,275	\$	8,252	
Transportation and Storage	40.6		4,802		4,778	
Construction work-in-progress			143		131	
Total		\$	13,220	\$	13,161	
Accumulated depreciation:						
Gathering and Processing			1,429		1,252	
Transportation and Storage			1,126		1,039	
Total accumulated depreciation			2,555		2,291	
Property, plant and equipment, net		\$	10,665	\$	10,870	

The Partnership recorded depreciation expense of \$358 million, \$371 million and \$351 million during the years ended December 31, 2020, 2019 and 2018, respectively. Effective January 1, 2019, the Partnership completed a depreciation study for the Gathering and Processing and Transportation and Storage reportable segments and the new depreciation rates were applied prospectively as a change in accounting estimate. On March 26, 2020, FERC issued an order approving MRT's 2018 Rate Case and 2019 Rate Case settlements. As a result of the settlements, the new depreciation rates for MRT have been applied in accordance with the order. The new depreciation rates did not result in a material change in depreciation expense or results of operations.

Impairment of Property, Plant and Equipment

The Partnership periodically evaluates property, plant and equipment for impairment when events or changes in circumstances indicate that the carrying value of these assets may not be recoverable. The determination of whether an impairment has occurred is based on an estimate of undiscounted cash flows attributable to the assets, as compared to the carrying value of the assets. Due to decreases in natural gas and NGL market prices during 2020 as a result of the ongoing COVID-19 pandemic and the economic effects of the pandemic, together with the dispute over crude oil production levels between Russia and members of OPEC led by Saudi Arabia, as of March 31, 2020, management reassessed the carrying value of the Atoka assets, in which the Partnership owns a 50% interest in the consolidated joint venture, which is a component of the gathering and processing segment. Based on forecasted future undiscounted cash flows, management determined that the carrying value of the Atoka assets were not fully recoverable. The Partnership utilized the income approach (generally accepted valuation approach) to estimate the fair value of these assets. The primary inputs are forecasted cash flows and the discount rate. The fair value measurement is based on inputs that are not observable in the market and thus represent Level 3 inputs. Applying a discounted cash flow model to the property, plant and equipment, the Partnership recognized a \$16 million

impairment, which is included in Impairments of property, plant and equipment and goodwill on the Consolidated Statements of Income during the year ended December 31, 2020.

Sale and Retirements of Assets

The Partnership recognizes gains or losses on sale or retirement when the net book value differs from the consideration received from sales proceeds, insurance recovery or other exchanges.

On September 23, 2019, the Partnership entered into an agreement to sell its undivided 1/12th interest in the Bistineau Storage Facility in Louisiana for approximately \$19 million. On January 27, 2020, FERC approved the sale. The Partnership closed the sale on April 1, 2020. We did not recognize a gain or loss on this transaction.

In April 2020, we sustained damage to an approximately 100-mile gas gathering system in the Ark-La-Tex Basin of our gathering and processing segment. We have ceased operation of this system and are in the process of retiring it. We recognized a loss on retirement of approximately \$20 million for the year ended December 31, 2020, which is included in Operation and maintenance expense in the Consolidated Statements of Income.

Additionally, for the years ended December 31, 2020, 2019 and 2018, the Partnership recognized other net losses on sale or retirement of approximately \$4 million, \$8 million and \$1 million, respectively, which are included in Operation and maintenance expense in the Consolidated Statements of Income.

(9) Intangible Assets, Net

The Partnership has intangible assets associated with customer relationships related to the acquisitions of Enogex LLC, Monarch Natural Gas, LLC, ETGP and EOCS as follows:

	December 31,				
	2020		2019		
	(In millions)				
Customer relationships:					
Total intangible assets	\$	340	\$ 8	840	
Accumulated amortization	3	301	2	239	
Net intangible assets	\$ 5	539	\$ 6	601	

Intangible assets related to customer relationships have a weighted average useful life of 14 years. Intangible assets do not have any significant residual value or renewal options of existing terms. There are no intangible assets with indefinite useful lives.

The Partnership recorded amortization expense of \$62 million, \$62 million and \$47 million during the years ended December 31, 2020, 2019 and 2018, respectively. The following table summarizes the Partnership's expected amortization of intangible assets for each of the next five years:

	20	2021		2022		2023	2024	 2025
					(In	millions)		
Expected amortization of intangible assets	\$	62	\$	62	\$	62	\$ 62	\$ 62

(10) Goodwill

In the fourth quarter of 2017, as a result of the acquisition of ETGP, the Partnership recorded \$12 million of goodwill associated with the Ark-La-Tex Basin reporting unit, included in the gathering and processing reportable segment. In the fourth quarter of 2018, as a result of the acquisition of EOCS, the Partnership recorded \$86 million of goodwill associated with the Anadarko Basin reporting unit, included in the gathering and processing reportable segment.

The Partnership tests its goodwill for impairment annually on October 1st, or more frequently if events or changes in circumstances indicate that the carrying value of goodwill may not be recoverable. Goodwill is assessed for impairment by

comparing the fair value of the reporting unit with its book value, including goodwill. During 2020, the commodity price declines due to the existing oversupply of crude oil, NGLs and natural gas were exacerbated by the ongoing COVID-19 pandemic and the economic effects of the pandemic, in addition to the dispute over crude oil production levels between Russia and members of OPEC led by Saudi Arabia in the first quarter. Despite the subsequent agreement in April 2020 by a coalition of nations including Russia and Saudi Arabia to reduce production of crude oil, the price of NGLs and crude oil have remained significantly lower than pre-pandemic levels. Amid such crude oil, NGL and natural gas price declines, producers cut back spending and shifted their focus from emphasizing reserves growth, to increasing net cash flows and reducing outstanding debt, which consequently resulted in a decrease in rig count and in forecasted producer activity in the Ark-La-Tex Basin reporting unit during the first quarter of 2020. At the same time, unit prices and market multiples for midstream companies with gathering and processing operations dropped to their lowest levels in the last three years. Due to the continuing decrease in forward commodity prices, the reduction in forecasted producer activities, the resulting decrease in our forecasted cash flows and the increase in the weighted average cost of capital, the Partnership determined that the fair value of the goodwill associated with our Ark-La-Tex Basin reporting unit was more likely than not impaired as of March 31, 2020. As a result, the Partnership performed a quantitative test for our goodwill and determined that the carrying value of the Ark-La-Tex Basin reporting unit exceeded its fair value and that goodwill associated with the Ark-La-Tex Basin was completely impaired in the amount of \$12 million. The impairment is included in Impairments of property plant, and equipment and goodwill on the Consolidated Statements of Income for the year ended December 31, 2020.

During 2019, the crude oil and natural gas industry was impacted by current and forward commodity price declines. Amid such crude oil, natural gas and NGL price declines, producers cut back spending and shifted their focus from emphasizing reserves growth, to increasing net cash flows and reducing outstanding debt, which consequently resulted in a decrease in rig count and in forecasted producer activity in the Anadarko Basin reporting unit during the fourth quarter of 2019. At the same time, unit prices and market multiples for midstream companies with gathering and processing operations have dropped to their lowest levels in the last three years. Due to the continuing decrease in forward commodity prices, the reduction in forecasted producer activities, the resulting decrease in our forecasted cash flows and the increase in the weighted average cost of capital, the Partnership determined that the fair value of the goodwill associated with our Anadarko Basin reporting unit would more likely than not be impaired. As a result, the Partnership performed a quantitative test for our annual goodwill impairment analysis as of October 1, 2019, and determined that the carrying value of the Anadarko Basin reporting unit exceeded its fair value and that goodwill associated with the Anadarko Basin reporting unit was completely impaired in the amount of \$86 million. The impairment is included in Impairments on the Consolidated Statements of Income for the year ended December 31, 2019.

The change in carrying amount of goodwill in each of our reportable segments is as follows:

	Gathering and Processing Transportation and Storage		 Total	
		(in millions)	
Balance as of December 31, 2018	\$ 98	\$	_	\$ 98
Goodwill impairment	(86)		_	(86)
Balance as of December 31, 2019	 12			12
Goodwill impairment	(12)		_	(12)
Balance as of December 31, 2020	\$ _	\$		\$ _

(11) Investment in Equity Method Affiliate

The Partnership uses the equity method of accounting for investments in entities in which it has an ownership interest between 20% and 50% and exercises significant influence.

SESH is owned 50% by Enbridge Inc. and 50% by the Partnership for the years ended December 31, 2020 and 2019. Pursuant to the terms of the SESH LLC Agreement, if, at any time, CenterPoint Energy has a right to receive less than 50% of our distributions through its limited partner interest in the Partnership and its economic interest in Enable GP, or does not have the ability to exercise certain control rights, Enbridge Inc. may, under certain circumstances, have the right to purchase the Partnership's interest in SESH at fair market value, subject to certain exceptions.

At September 30, 2020, the Partnership estimated the fair value of its investment in SESH was below the carrying value and concluded the decline in value was other than temporary due to the expiration of a transportation contract and then current status of renewal negotiations. As a result, the Partnership recorded a \$225 million impairment on its investment in SESH,

which is included in Equity in earnings (losses) of equity method affiliate, net in the Partnership's Consolidated Statements of Income for the year ended December 31, 2020. The impairment analysis of the Partnership's investment in SESH compared the estimated fair value of the investment to its carrying value. The fair value of the investment was determined using multiple valuation methodologies under both the market and income approaches. Due to the significant unobservable estimates and assumptions required, the Partnership concluded that the fair value estimate should be classified as a Level 3 measurement within the fair value hierarchy. The basis difference for our investment in SESH has been assigned to its property, plant and equipment and will be amortized over its approximately 50-year remaining useful life. See Note 1 for further information concerning the method used to evaluate and measure the impairment on the Partnership's investment in SESH.

The Partnership shares operations of SESH with Enbridge Inc. under service agreements. The Partnership is responsible for the field operations of SESH. SESH reimburses each party for actual costs incurred, which are billed based upon a combination of direct charges and allocations. During the years ended December 31, 2020, 2019 and 2018, the Partnership billed SESH \$15 million, \$17 million and \$18 million, respectively, associated with these service agreements.

The Partnership includes equity in earnings (losses) of equity method affiliate, net under the Other Income (Expense) caption in the Consolidated Statements of Income for the years ended December 31, 2020, 2019 and 2018.

SESH:

	,	Year Ended December 31,					
	2020		2019		2018		
		(1	In millions)				
Equity in Earnings of Equity Method Affiliate	\$ 1	5 \$	17	\$	26		
Impairment of equity method affiliate investment	(22	5)	_		_		
Equity in earnings (losses) of equity method affiliate, net	\$ (21	0) \$	17	\$	26		
Distributions from Equity Method Affiliate (1)	\$ 2	3 \$	25	\$	33		

⁽¹⁾ Distributions from equity method affiliate includes a \$15 million, \$17 million and \$26 million return on investment and a \$8 million, \$8 million and \$7 million return of investment for the years ended December 31, 2020, 2019 and 2018, respectively.

Summarized financial information of SESH:

 2020		2019	
(In n	illions)	ıs)	
\$ 49	\$	49	
1,043		1,060	
\$ 1,092	\$	1,109	
\$ 31	\$	30	
398		398	
663		681	
\$ 1,092	\$	1,109	
\$ 76	\$	309	
(1)		(1)	
256		33	
\$ 331	\$	341	
\$ \$	\$ 49 1,043 \$ 1,092 \$ 31 398 663 \$ 1,092 \$ 76 (1) 256	\$\\\\\\\\\\\\\\\\\\\\\\\\\\\\\\\\\\\\\	

⁽¹⁾ Includes the Partnership's impairment of investment in equity method affiliate of \$225 million recorded during the year ended December 31, 2020.

		Yea			
		2020	2019		2018
			(In millions)		
Income Statements:					
Revenues	\$	96	\$ 109	\$	112
Operating income		44	50		67
Net income		26	33		50

(12) Debt

The following table presents the Partnership's outstanding debt as of December 31, 2020 and 2019.

	December 31, 2020			December 31, 2019							
		tstanding rincipal		Premium Discount) ⁽¹⁾	Total Debt		tstanding rincipal		Premium (Discount) ⁽¹⁾	Т	otal Debt
					(In m	illions)					
Commercial Paper	\$	250	\$		\$ 250	\$	155	\$	_	\$	155
Revolving Credit Facility		_		_	_		_		_		_
2019 Term Loan Agreement		800		_	800		800		_		800
2024 Notes		600		_	600		600		_		600
2027 Notes		700		(2)	698		700		(2)		698
2028 Notes		800		(5)	795		800		(5)		795
2029 Notes		547		(1)	546		550		(1)		549
2044 Notes		531		_	531		550		_		550
EOIT Senior Notes		_		_	_		250		1		251
Total debt	\$	4,228	\$	(8)	\$ 4,220	\$	4,405	\$	(7)	\$	4,398
Less: Short-term debt (2)					250				Ì		155
Less: Current portion of long-term debt (3)					_						251
Less: Unamortized debt expense (4)					19						23
Total long-term debt					\$ 3,951					\$	3,969

- (1) Unamortized premium (discount) on long-term debt is amortized over the life of the respective debt.
- (2) Short-term debt includes \$250 million and \$155 million of commercial paper outstanding as of December 31, 2020 and 2019, respectively.
- (3) As of December 31, 2019, Current portion of long-term debt included the \$251 million outstanding balance of the EOIT Senior Notes which were repaid in March 2020.
- (4) As of December 31, 2020 and 2019, there was an additional \$3 million and \$4 million, respectively, of unamortized debt expense related to the Revolving Credit Facility included in Other assets, not included above. Unamortized debt expense is amortized over the life of the respective debt.

Maturities of outstanding debt, excluding unamortized premiums (discounts), are as follows (in millions):

2021	\$ 250
2022	800
2023	_
2024	600
2025	_
Thereafter	\$ 2,578

Commercial Paper

The Partnership has a commercial paper program, pursuant to which the Partnership is authorized to issue up to \$1.4 billion of commercial paper. The commercial paper program is supported by our Revolving Credit Facility, and outstanding commercial paper effectively reduces our borrowing capacity thereunder. There were \$250 million and \$155 million outstanding under our commercial paper program at December 31, 2020 and December 31, 2019, respectively. The weighted average interest rate for the outstanding commercial paper was 0.86% as of December 31, 2020.

Revolving Credit Facility

On April 6, 2018, the Partnership amended and restated its Revolving Credit Facility. As amended and restated, the Revolving Credit Facility is a \$1.75 billion, five-year senior unsecured revolving credit facility, which under certain circumstances may be increased from time to time up to an additional \$875 million. The Revolving Credit Facility is scheduled to mature on April 6, 2023, subject to an extension option, which could be exercised two times to extend the term of the Revolving Credit facility, in each case, for an additional two-year term. As of December 31, 2020, there were no principal advances and no letters of credit outstanding under the restated Revolving Credit Facility.

The Revolving Credit Facility provides that outstanding borrowings bear interest at LIBOR and/or an alternate base rate, at the Partnership's election, plus an applicable margin. The applicable margin is based on the Partnership's designated credit ratings from S&P, Moody's and Fitch Ratings. As of December 31, 2020, the applicable margin for LIBOR-based borrowings under the Revolving Credit Facility was 1.50% based on the Partnership's credit ratings. In addition, the Revolving Credit Facility requires the Partnership to pay a fee on unused commitments. The commitment fee is based on the Partnership's applicable credit ratings. As of December 31, 2020, the commitment fee under the Revolving Credit Facility was 0.20% per annum based on the Partnership's credit ratings. The commitment fee is recorded as interest expense in the Partnership's Consolidated Statements of Income.

The Revolving Credit Facility contains a financial covenant requiring us to maintain a ratio of consolidated funded debt to consolidated EBITDA as defined under the Revolving Credit Facility as of the last day of each fiscal quarter of less than or equal to 5.00 to 1.00; provided that, for any three fiscal quarters including and following any fiscal quarter in which the aggregate value of one or more acquisitions by us or certain of our subsidiaries with a purchase price of at least \$25 million in the aggregate, the consolidated funded debt to consolidated EBITDA ratio as of the last day of each such fiscal quarter during such period would be permitted to be up to 5.50 to 1.00. Additionally, for the period of time during the construction by the Partnership or certain of its subsidiaries of a qualified project with a cost greater than \$15 million and before the date such qualified project is substantially complete and commercially operable, the Partnership may make Qualified Project EBITDA Adjustments (as defined in the Revolving Credit Facility and 2019 Term Loan Agreement) by determining an amount as projected consolidated EBITDA attributable to such qualified project, which may be added to the actual consolidated EBITDA for the Partnership and those certain subsidiaries; provided that such amount (i) shall be no greater than 20% of the total actual consolidated EBITDA of the Partnership and those certain subsidiaries (as determined without the projected consolidated EBITDA attributable to such qualified project) and (ii) shall be subject to approval by the administrative agent.

The Revolving Credit Facility also contains covenants that restrict us and certain subsidiaries in respect of, among other things, mergers and consolidations, sales of all or substantially all assets, incurrence of subsidiary indebtedness, incurrence of liens, transactions with affiliates, designation of subsidiaries as Excluded Subsidiaries (as defined in the Revolving Credit Facility), restricted payments, changes in the nature of their respective businesses and entering into certain restrictive agreements. Borrowings under the Revolving Credit Facility are subject to acceleration upon the occurrence of certain defaults, including, among others, payment defaults on such facility, breach of representations, warranties and covenants, acceleration of indebtedness (other than intercompany and non-recourse indebtedness) of \$100 million or more in the aggregate, change of control, nonpayment of uninsured money judgments in excess of \$100 million and the occurrence of certain ERISA and bankruptcy events, subject where applicable to specified cure periods.

2019 Term Loan Agreement

On January 29, 2019, the Partnership entered into an unsecured term loan agreement with Bank of America, N.A., as administrative agent, and the several lenders thereto. As of December 31, 2020, there was \$800 million outstanding under the 2019 Term Loan Agreement. The 2019 Term Loan Agreement has a scheduled maturity date of January 29, 2022, but contains an option, which may be exercised up to two times, to extend the maturity date for an additional one-year term, subject to lender approval. The 2019 Term Loan Agreement provides that outstanding borrowings bear interest at the Eurodollar rate and/or an alternate base rate, at the Partnership's election, plus an applicable margin. The applicable margin is based on the Partnership's credit ratings. The applicable margin shall equal, (1) in the case of interest rates determined by reference to the Eurodollar rate,

between 0.75% and 1.50% per annum and (2) in the case of interest rates determined by reference to the alternate base rate, between 0% and 0.50% per annum. As of December 31, 2020, the applicable margin for LIBOR-based advances under the 2019 Term Loan Facility was 1.25% based on the Partnership's credit ratings. As of December 31, 2020, the weighted average interest rate of the 2019 Term Loan Agreement was 2.10%.

The 2019 Term Loan Agreement contains a financial covenant requiring the Partnership to maintain a ratio of consolidated funded debt to consolidated EBITDA as of the last day of each fiscal quarter of less than or equal to 5.00 to 1.00; provided that, for a certain period time following an acquisition by the Partnership or certain of its subsidiaries with a purchase price that when combined with the aggregate purchase price for all other such acquisitions in any rolling 12-month period, is equal to or greater than \$25 million, the consolidated funded debt to consolidated EBITDA ratio as of the last day of each such fiscal quarter during such period would be permitted to be up to 5.50 to 1.00. For further discussion of Qualified Project EBITDA Adjustments, see "Revolving Credit Facility" above.

The 2019 Term Loan Agreement also contains covenants that restrict the Partnership and certain of its subsidiaries in respect of, among other things, mergers and consolidations, sales of all or substantially all assets, incurrence of subsidiary indebtedness, incurrence of liens, transactions with affiliates, designation of subsidiaries as Excluded Subsidiaries (as defined in the 2019 Term Loan Agreement), restricted payments, changes in the nature of their respective business and entering into certain restrictive agreements. The 2019 Term Loan Agreement is subject to acceleration upon the occurrence of certain defaults, including, among others, payment defaults on such facility, breach of representations, warranties and covenants, acceleration of indebtedness (other than intercompany and non-recourse indebtedness) of \$100 million or more in the aggregate, change of control, nonpayment of uninsured judgments in excess of \$100 million, and the occurrence of certain ERISA and bankruptcy events, subject, where applicable, to specified cure periods.

Senior Notes

As of December 31, 2020, the Partnership's debt included the 2024 Notes, 2027 Notes, 2028 Notes, 2029 Notes and 2044 Notes, which had \$8 million of unamortized discount and \$19 million of unamortized debt expense at December 31, 2020, resulting in effective interest rates of 4.01%, 4.56%, 5.19%, 4.29% and 4.99%, respectively, during the year ended December 31, 2020. In May 2019, the Partnership's 2019 Notes matured and were paid using proceeds from the 2019 Term Loan Agreement. In March 2020, the EOIT Senior Notes matured and were paid using proceeds from the Revolving Credit Facility.

During the year ended December 31, 2020, the Partnership repurchased \$22 million aggregate principal amount of the 2029 Notes and 2044 Notes in open market transactions for approximately \$17 million plus accrued interest, which resulted in a \$5 million gain on extinguishment of debt. The gain is included in Other, net in the Consolidated Statements of Income.

The indenture governing the 2024 Notes, 2027 Notes, 2028 Notes, 2029 Notes and 2044 Notes contains certain restrictions, including, among others, limitations on our ability and the ability of our principal subsidiaries to: (i) consolidate or merge and sell all or substantially all of our and our subsidiaries' assets and properties; (ii) create, or permit to be created or to exist, any lien upon any of our or our principal subsidiaries' principal property, or upon any shares of stock of any principal subsidiary, to secure any debt; and (iii) enter into certain sale-leaseback transactions. These covenants are subject to certain exceptions and qualifications.

As of December 31, 2020, the Partnership was in compliance with all of their debt agreements, including financial covenants.

(13) Derivative Instruments and Hedging Activities

The primary risks managed using derivative instruments are commodity price and interest rate risks. The Partnership is also exposed to credit risk in its business operations.

Commodity Price Risk

The Partnership uses forward physical contracts, commodity price swap contracts and commodity price option features to manage its commodity price risk exposures. Commodity derivative instruments used by the Partnership are as follows:

• NGL options, futures, swaps and swaptions, and WTI crude oil options, futures, swaps and swaptions are used to manage the Partnership's NGL and condensate exposure associated with its processing agreements;

• natural gas options, futures, swaps and swaptions and natural gas commodity purchases and sales are used to manage the Partnership's natural gas price exposure associated with its gathering, processing, transportation and storage assets, contracts and asset management activities.

Normal purchases and normal sales contracts are not recorded in Other Assets or Liabilities in the Consolidated Balance Sheets and earnings are recognized and recorded in the period in which physical delivery of the commodity occurs. Management applies normal purchases and normal sales treatment to: (i) commodity contracts for the purchase and sale of natural gas used in or produced by the Partnership's operations and (ii) commodity contracts for the purchase and sale of NGLs produced by its gathering and processing business.

The Partnership recognizes its non-exchange traded derivative instruments as Other Assets or Liabilities in the Consolidated Balance Sheets at fair value with such amounts classified as current or long-term based on their anticipated settlement. Exchange traded transactions are settled on a net basis daily through margin accounts with a clearing broker and are recorded as Other Assets or Liabilities in the Consolidated Balance Sheets at fair value on a net basis with such amounts classified as current or long-term based on their anticipated settlement.

As of December 31, 2020 and 2019, the Partnership had no commodity derivative instruments that were designated as cash flow or fair value hedges for accounting purposes.

Interest Rate Risk

The Partnership uses interest rate swap contracts to manage its interest rate risk exposures. The Partnership recognizes its interest rate derivative instruments as Other Assets or Liabilities in the Consolidated Balance Sheets at fair value with such amounts classified as current or long-term based on their anticipated settlement. The Partnership's interest rate swap contracts are designated as cash flow hedging instruments for accounting purposes. For interest rate derivative instruments designated as cash flow hedging instruments, the gain or loss on the derivative is recognized currently in Accumulated other comprehensive loss and will be reclassified to Interest expense in the same period the hedged transaction affects earnings. As of December 31, 2020 and 2019, the Partnership had no interest rate derivative instruments that were designated as fair value hedges for accounting purposes.

Credit Risk

Credit risk includes the risk that counterparties that owe the Partnership money or energy will breach their obligations. If the counterparties to these arrangements fail to perform, the Partnership may seek or be forced to enter into alternative arrangements. In that event, the Partnership's financial results could be adversely affected, and the Partnership could incur losses.

Derivatives Not Designated as Hedging Instruments

Derivative instruments not designated as hedging instruments for accounting purposes are utilized to manage the Partnership's exposure to commodity price risk. For derivative instruments not designated as hedging instruments, the gain or loss on the derivative is recognized currently in earnings.

Quantitative Disclosures Related to Derivative Instruments Not Designated as Hedging Instruments

The majority of natural gas physical purchases and sales not designated as hedges for accounting purposes are priced based on a monthly or daily index, and the fair value is subject to little or no market price risk. Natural gas physical sales volumes exceed natural gas physical purchase volumes due to the marketing of natural gas volumes purchased via the Partnership's processing contracts, which are not derivative instruments.

As of December 31, 2020 and 2019, the Partnership had the following derivative instruments that were not designated as hedging instruments for accounting purposes:

	December 31	, 2020	December 31, 2019					
	Gross Notional Volume							
	Purchases	Sales	Purchases	Sales				
Natural gas—TBtu (1)								
Financial fixed futures/swaps	_	18	10	19				
Financial basis futures/swaps	_	27	11	30				
Financial swaptions (2)	_	7	_	2				
Physical purchases/sales	_	_	_	6				
Crude oil (for condensate)—MBbl (3)								
Financial futures/swaps	_	465	_	990				
Financial swaptions (2)	_	90	_	225				
Natural gas liquids—MBbl (4)								
Financial futures/swaps	855	1,210	2,490	2,415				
Financial swaptions (2)	_	45	_	_				

⁽¹⁾ As of December 31, 2020, 95.7% of the natural gas contracts had durations of one year or less and 4.3% had durations of more than one year and less than two years. As of December 31, 2019, 86.6% of the natural gas contracts had durations of one year or less and 13.4% had durations of more than one year and less than two years.

Derivatives Designated as Hedging Instruments

Derivative instruments designated as hedging instruments for accounting purposes are utilized in managing the Partnership's interest rate risk exposures.

Quantitative Disclosures Related to Derivative Instruments Designated as Hedging Instruments

The derivative instruments designated as hedges for accounting purposes are interest rate derivative instruments priced on monthly interest rates.

As of December 31, 2020 and 2019, the Partnership had the following derivative instruments that were designated as hedging instruments for accounting purposes:

December 31,	December 31, 2020 December 31, 20				
	Gross Notional Value				
	(In millions)	_			
\$	300 \$	300			

⁽²⁾ The notional value contains a combined derivative instrument consisting of a fixed price swap and a sold option, which gives the counterparties the right, but not the obligation, to increase the notional quantity hedged under the fixed price swap until the option expiration date. The notional volume represents the volume prior to option exercise.

⁽³⁾ As of December 31, 2020, 100.0% of the crude oil (for condensate) contracts had durations of one year or less. As of December 31, 2019, 72.8% of the crude oil (for condensate) contracts had durations of one year or less and 27.2% had durations of more than one year and less than two years.

⁽⁴⁾ As of December 31, 2020, 100.0% of the natural gas liquids contracts had durations of one year or less. As of December 31, 2019, 72.2% of the natural gas liquids contracts had durations of one year or less and 27.8% had durations of more than one year and less than two years.

Balance Sheet Presentation Related to Derivative Instruments

The fair value of the derivative instruments that are presented in the Partnership's Consolidated Balance Sheets at December 31, 2020 and 2019 that were not designated as hedging instruments for accounting purposes are as follows:

		Decembe	, 2020		December 31, 2019				
<u>Instrument</u>	Balance Sheet Location	Assets Liabilities		Liabilities	Assets			Liabilities	
		(In millions)							
Natural gas									
Financial futures/swaps	Other Current	\$ 2	\$	2	\$	7	\$	5	
Financial swaptions	Other Current	1		2		_		_	
Physical purchases/sales	Other Current	_		_		5		_	
Financial futures/swaps	Other	_		_		_		1	
Crude oil (for condensate)									
Financial futures/swaps	Other Current	1		13		1		19	
Financial futures/swaps	Other	_		_		_		8	
Natural gas liquids									
Financial futures/swaps	Other Current	15		3		25		3	
Financial swaptions	Other Current	_		1		_		_	
Financial futures/swaps	Other	_		_		11		2	
Total gross derivatives (1)		\$ 19	\$	21	\$	49	\$	38	

⁽¹⁾ See Note 14 for a reconciliation of the Partnership's total derivatives fair value to the Partnership's Consolidated Balance Sheets as of December 31, 2020 and 2019.

The fair value of the derivative instruments that are presented in the Partnership's Consolidated Balance Sheets as of December 31, 2020 and December 31, 2019 that were designated as hedging instruments for accounting purposes are as follows:

		December 31, 2020 December					er 31, 2019		
		Fair Value							
<u>Instrument</u>	Balance Sheet Location	Assets		Liabilities		Assets		Liabilities	
				(In m	illions)				
Interest rate swaps	Other Current	\$ _	\$	6	\$	_	\$	1	
Interest rate swaps	Other	_		_		_		2	
Total gross interest rate derivatives (1)		\$ _	\$	6	\$	_	\$	3	

⁽¹⁾ All interest rate derivative instruments that were designated as cash flow hedges are considered Level 2 as of December 31, 2020.

Income Statement Presentation Related to Derivative Instruments

The following table presents the effect of derivative instruments on the Partnership's Consolidated Statements of Income for the years ended December 31, 2020, 2019 and 2018:

		Amounts Recognized in Income						
		Year Ended December 31,						
	_	2020	2019	2018				
			(In millions)					
Natural Gas								
Financial futures/swaps gains (losses)	\$	4	\$ 13	\$ (8)				
Financial swaptions gains (losses)		(2)	_	_				
Physical purchases/sales gains		_	2	7				
Crude oil (for condensate)								
Financial futures/swaps gains (losses)		10	(41)	6				
Natural gas liquids								
Financial futures/swaps gains (losses)		(2)	42	6				
Total	\$	10	\$ 16	\$ 11				

For derivatives not designated as hedges in the tables above, amounts recognized in income for the years ended December 31, 2020, 2019 and 2018 are reported in Product sales. For derivatives designated as hedges, amounts recognized in income and reported in Interest expense for the years ended December 31, 2020 and 2019 were approximately \$4 million and zero, respectively.

The following table presents the components of gain (loss) on derivative activity in the Partnership's Consolidated Statements of Income for the years ended December 31, 2020, 2019 and 2018:

	Yea	Year Ended December 31,							
	2020	2019	2018						
		(In millions)							
Change in fair value of derivatives	\$ (13)	\$ (11)	\$ 26						
Realized gain (loss) on derivatives	23	27	(15)						
Gain on derivative activity	\$ 10	\$ 16	\$ 11						

Credit-Risk Related Contingent Features in Derivative Instruments

In the event Moody's or S&P were to lower the Partnership's senior unsecured debt rating to a below investment grade rating, the Partnership could be required to provide additional credit assurances to third parties, which could include letters or credit or cash collateral to satisfy its obligation under its financial and physical contracts relating to derivative instruments that are in a net liability position. As of December 31, 2020, under these obligations, the Partnership has posted no cash collateral related to natural gas swaps and swaptions, crude oil swaps and swaptions, and NGL swaps and less than \$1 million of additional collateral would be required to be posted by the Partnership in the event of a credit ratings downgrade to a below investment grade rating. In certain situations where the Partnership's credit rating is lowered by Moody's or S&P, the Partnership could be subject to an early termination event related to certain derivative instruments, which could result in a cash settlement of the instruments at market values on the date of such early termination.

(14) Fair Value Measurements

Certain assets and liabilities are recorded at fair value in the Consolidated Balance Sheets and are categorized based upon the level of judgment associated with the inputs used to measure their value. Hierarchical levels, as defined below and directly related to the amount of subjectivity associated with the inputs to fair valuations of these assets and liabilities are as follows:

Level 1: Inputs are unadjusted quoted prices in active markets for identical assets or liabilities at the measurement date. Instruments classified as Level 1 include natural gas futures, swaps and options transactions for contracts traded on either the NYMEX or the ICE and settled through either a NYMEX or ICE clearing broker.

Level 2: Inputs, other than quoted prices included in Level 1, are observable for the asset or liability, either directly or indirectly. Level 2 inputs include quoted prices for similar instruments in active markets, and inputs other than quoted prices that are observable for the asset or liability. Fair value assets and liabilities that are generally included in this category are derivatives with fair values based on inputs from actively quoted markets. Instruments classified as Level 2 generally include over-the-counter natural gas swaps, natural gas swaptions, natural gas basis swaps and natural gas purchase and sales transactions in markets such that the pricing is closely related to the NYMEX or the ICE pricing, over-the-counter WTI crude oil swaps and swaptions for condensate sales, and over-the-counter interest rate swaps traded in observable markets with less volume and transaction frequency than active markets. We consider the valuation of our interest rate derivatives as Level 2 as the primary input, the LIBOR curve, is based on quotes from an active exchange of Eurodollar futures for the same period as the future interest swap settlements.

Level 3: Inputs are unobservable for the asset or liability, and include situations where there is little, if any, market activity for the asset or liability. Unobservable inputs reflect the Partnership's judgments about the assumptions market participants would use in pricing the asset or liability since limited market data exists. The Partnership develops these inputs based on the best information available, including the Partnership's own data.

The Partnership utilizes the market approach in determining the fair value of its derivative positions by using either NYMEX, ICE or WTI published market prices, independent broker pricing data or broker/dealer valuations. The valuations of derivatives with pricing based on NYMEX or ICE published market prices may be considered Level 1 if they are settled through a NYMEX or ICE clearing broker account with daily margining. Over-the-counter derivatives with NYMEX, ICE or WTI based prices are considered Level 2 due to the impact of counterparty credit risk. Valuations based on independent broker pricing or broker/dealer valuations may be classified as Level 2 only to the extent they may be validated by an additional source of independent market data for an identical or closely related active market. Certain derivatives with option features may be classified as Level 2 if valued using an industry standard Black-Scholes option pricing model that contain observable inputs in the marketplace throughout the term of the derivative instrument. In certain less liquid markets or for longer-term contracts, forward prices are not as readily available. In these circumstances, contracts are valued using internally developed methodologies that consider historical relationships among various quoted prices in active markets that result in management's best estimate of fair value. These contracts are classified as Level 3. As of December 31, 2020, there were no contracts classified as Level 3.

The Partnership determines the appropriate level for each financial asset and liability on a quarterly basis and recognizes transfers between levels at the end of the reporting period. For the year ended December 31, 2020, there were no transfers between levels.

The impact to the fair value of derivatives due to credit risk is calculated using the probability of default based on S&P's and/or internally generated ratings. The fair value of derivative assets is adjusted for credit risk. The fair value of derivative liabilities is adjusted for credit risk only if the impact is deemed material.

Estimated Fair Value of Financial Instruments

The fair values of all accounts receivable, notes receivable, accounts payable, commercial paper and other such financial instruments on the Consolidated Balance Sheets are estimated to be approximately equivalent to their carrying amounts due to their short-term nature and have been excluded from the table below. The following table summarizes the fair value and carrying amount of the Partnership's financial instruments at December 31, 2020 and 2019:

	Decembe	er 31, 2020	Decembe	er 31, 2019
	Carrying Amount	Fair Value	Carrying Amount	Fair Value
		(In mi	illions)	
Debt				
Revolving Credit Facility (Level 2) (1)	\$ —	\$ —	\$ —	\$ —
2019 Term Loan Agreement (Level 2)	800	800	800	800
2024 Notes (Level 2)	600	612	600	614
2027 Notes (Level 2)	698	709	698	698
2028 Notes (Level 2)	795	817	795	811
2029 Notes (Level 2)	546	544	549	526
2044 Notes (Level 2)	531	499	550	506
EOIT Senior Notes (Level 2)	_	_	251	252

⁽¹⁾ Borrowing capacity is effectively reduced by our borrowings outstanding under the commercial paper program. \$250 million and \$155 million of commercial paper was outstanding as of December 31, 2020 and 2019, respectively.

The fair value of the Partnership's Revolving Credit Facility, 2019 Term Loan Agreement, 2024 Notes, 2027 Notes, 2028 Notes, 2029 Notes, 2044 Notes, and EOIT Senior Notes, is based on quoted market prices and estimates of current rates available for similar issues with similar maturities and is classified as Level 2 in the fair value hierarchy.

Non-Financial Assets and Liabilities Measured at Fair Value on a Nonrecurring Basis

Certain assets and liabilities are measured at fair value on a nonrecurring basis; that is, the assets and liabilities are not measured at fair value on an ongoing basis but are subject to fair value adjustments in certain circumstances (e.g., when there is evidence of impairment). As of December 31, 2020, no material fair value adjustments or fair value measurements were required for these non-financial assets or liabilities.

Based upon review of forecasted undiscounted cash flows as of December 31, 2020, all of the asset groups were considered recoverable. Based upon review for other than temporary declines in fair value, the investment in equity method affiliate was considered recoverable. Future price declines, throughput declines, contracted capacity declines, cost increases, regulatory or political environment changes and other changes in market conditions including the oversupply of crude oil, NGLs and natural gas as well as the ongoing COVID-19 pandemic and the economic effects of the pandemic, could reduce forecast undiscounted cash flows for the asset groups and result in other than temporary declines in the fair value of the investment in equity method affiliate.

Contracts with Master Netting Arrangements

Fair value amounts recognized for forward, interest rate swap, option and other conditional or exchange contracts executed with the same counterparty under a master netting arrangement may be offset. The reporting entity's choice to offset or not must be applied consistently. A master netting arrangement exists if the reporting entity has multiple contracts, whether for the same type of conditional or exchange contract or for different types of contracts, with a single counterparty that are subject to a contractual agreement that provides for the net settlement of all contracts through a single payment in a single currency in the event of default on or termination of any one contract. Offsetting the fair values recognized for forward, interest rate swap, option and other conditional or exchange contracts outstanding with a single counterparty results in the net fair value of the transactions being reported as an asset or a liability in the Consolidated Balance Sheets. The Partnership has presented the fair values of its derivative contracts under master netting agreements using a net fair value presentation.

As of December 31, 2020 and 2019, the Partnership's Level 2 interest rate derivatives are recorded as liabilities with no netting adjustments. As of December 31, 2020 and 2019, there were no Level 3 commodity contracts. The following tables summarize the Partnership's other assets and liabilities that are measured at fair value on a recurring basis as of December 31, 2020 and 2019:

December 31, 2020	Commodity Contracts				Gas Imb	1)	
	 Assets		Liabilities A		Assets (2)		ilities (3)
			(In m	illions)			
Quoted market prices in active market for identical assets (Level 1)	\$ 2	\$	14	\$	_	\$	_
Significant other observable inputs (Level 2)	17		7		23		16
Total fair value	19		21		23		16
Netting adjustments	(19)		(19)		_		_
Total	\$ 	\$	2	\$	23	\$	16

December 31, 2019		Commodity Contracts				Gas Imbalances (1)			
	Assets		Li	Liabilities Assets (2)		Assets (2)	Liab	ilities ⁽³⁾	
				(In m	s)				
Quoted market prices in active market for identical assets (Level 1)	\$	5	\$	31	\$	_	\$	_	
Significant other observable inputs (Level 2)		44		7		14		11	
Total fair value	· · · · · · · · · · · · · · · · · · ·	49		38		14		11	
Netting adjustments		(37)		(37)		_		_	
Total	\$	12	\$	1	\$	14	\$	11	

⁽¹⁾ The Partnership uses the market approach to fair value its gas imbalance assets and liabilities at individual, or where appropriate an average of, current market indices applicable to the Partnership's operations, not to exceed net realizable value. There were no netting adjustments as of December 31, 2020 and 2019.

Year Ended December 31,

(15) Supplemental Disclosure of Cash Flow Information

The following table provides information regarding supplemental cash flow information:

	2020			2019		2018
		(In millions)				
Supplemental Disclosure of Cash Flow Information:						
Cash Payments:						
Interest, net of capitalized interest	\$	180	\$	185	\$	148
Income tax, net of refunds		1		1		3
Non-cash transactions:						
Accounts payable related to capital expenditures		9		10		54
Lease liabilities related to (derecognition) recognition of right-of-use assets		(5)		45		_
Impact of adoption of financial instruments-credit losses accounting standard (Note 1)		(3)		_		_

⁽²⁾ Gas imbalance assets exclude fuel reserves for under retained fuel due from shippers of \$19 million and \$21 million at December 31, 2020 and 2019, respectively, which fuel reserves are based on the value of natural gas at the time the imbalance was created and which are not subject to revaluation at fair market value.

⁽³⁾ Gas imbalance liabilities exclude fuel reserves for over retained fuel due to shippers of \$3 million and \$8 million at December 31, 2020 and 2019, respectively, which fuel reserves are based on the value of natural gas at the time the imbalance was created and which are not subject to revaluation at fair market value.

(16) Related Party Transactions

The material related party transactions with CenterPoint Energy, OGE Energy and their respective subsidiaries are summarized below. There were no material related party transactions with other affiliates.

Transportation and Storage Agreements

Transportation and Storage Agreements with CenterPoint Energy

MRT provides firm transportation and firm storage services to CenterPoint Energy's LDCs in Arkansas and Louisiana. As part of the MRT rate case settlements, contracts for these services were extended and are in effect through July 31, 2028 and will remain in effect thereafter unless and until terminated by either party upon twelve months' prior written notice.

EGT provides natural gas transportation and storage services to CenterPoint Energy's LDCs in Arkansas, Louisiana, Oklahoma and Northeast Texas under a combination of contracts that include the following types of services: firm transportation, firm transportation with seasonal demand, firm storage, firm no-notice transportation with storage and maximum rate firm transportation. The firm transportation, firm transportation with seasonal demand, firm storage and no-notice transportation with storage contracts were extended and have terms running through March 31, 2030. The maximum rate firm transportation contracts were also extended and have terms running through March 31, 2024.

The Partnership may agree to reimburse the costs that its customers incur to make required modifications for the repair and maintenance of pipelines that impact customer delivery points. We reimbursed CenterPoint Energy's LDCs less than \$1 million for the year ended December 31, 2020, and \$2 million for the year ended December 31, 2019, in connection with receipt facility modifications that were necessitated by the repair and maintenance of our pipelines. For the year ended December 31, 2018, we reimbursed CenterPoint Energy's LDCs \$1 million in connection with a reimbursement associated with an unplanned pipeline outage.

Transportation and Storage Agreements with OGE Energy

EOIT provides no-notice load-following transportation and storage services to four of OGE Energy's generating facilities. Service is provided to three generating facilities under a transportation agreement with a primary term through May 1, 2024, which will remain in effect from year to year thereafter unless either party provides notice of termination to the other party at least 180 days prior to the commencement of the succeeding annual period. Service is provided to one additional generating facility in Muskogee, Oklahoma under a transportation agreement with a primary term through December 1, 2038. EOIT paid OGE Energy \$2 million and waived \$5 million of demand fee charges as a result of damage that occurred to the Muskogee facility during commissioning as a result of the failure of certain filters on the connected transportation pipeline, which is included in the Partnership's results of operations as of December 31, 2019.

Gas Sales and Purchases Transactions

The Partnership sells natural gas volumes to affiliates of CenterPoint Energy and OGE Energy or purchases natural gas volumes from affiliates of CenterPoint Energy through a combination of forward, monthly and daily transactions. The Partnership enters into these physical natural gas transactions in the normal course of business based upon relevant market prices.

The Partnership's revenues from affiliated companies accounted for 6%, 6% and 5% of total revenues during the years ended December 31, 2020, 2019 and 2018, respectively. Amounts of total revenues from affiliated companies included in the Partnership's Consolidated Statements of Income are summarized as follows:

	Year Ended December 31,								
		2020	2019			2018			
			(In n	nillions)					
Gas transportation and storage service revenues — CenterPoint Energy	\$	100	\$	108	\$	111			
Natural gas product sales — CenterPoint Energy		1		8		11			
Gas transportation and storage service revenues — OGE Energy		38		41		37			
Natural gas product sales — OGE Energy		10		10		4			
Total revenues — affiliated companies	\$	149	\$	167	\$	163			

Amounts of natural gas purchased from affiliated companies included in the Partnership's Consolidated Statements of Income are summarized as follows:

		Year Ended December 31,								
	2	2020		2019		2018				
			(In n	nillions)						
Cost of natural gas purchases — CenterPoint Energy	\$	1	\$	_	\$	3				
Cost of natural gas purchases — OGE Energy		24		33		23				
Total cost of natural gas purchases — affiliated companies	\$	25	\$	33	\$	26				

Corporate services, operating lease expense and seconded employee

The Partnership receives services and support functions from each of CenterPoint Energy and OGE Energy under services agreements for an initial term that ended on April 30, 2016. The services agreements automatically extend year-to-year at the end of the initial term, unless terminated by the Partnership with at least 90 days' notice prior to the end of any extension. Additionally, the Partnership may terminate these services agreements at any time with 180 days' notice, if approved by the Board of Enable GP. The Partnership reimburses CenterPoint Energy and OGE Energy for these services up to annual caps, which for 2020 are less than \$1 million and \$1 million, respectively.

The Partnership leased office and data center space from an affiliate of CenterPoint Energy in Shreveport, Louisiana. The term of the lease was effective on October 1, 2016 and ended on December 31, 2019.

During the years ended December 31, 2020, 2019 and 2018, the Partnership had certain employees who are participants under OGE Energy's defined benefit and retiree medical plans, who will remain seconded to the Partnership, subject to certain termination rights of the Partnership and OGE Energy. The Partnership's reimbursement of OGE Energy for seconded employee costs arising out of OGE Energy's defined benefit and retiree medical plans is fixed at actual cost subject to a cap of \$5 million in 2020 and thereafter, unless and until secondment is terminated.

Amounts charged to the Partnership by affiliates for corporate services, operating lease and seconded employees, are primarily included in Operation and maintenance expenses and General and administrative expenses in the Partnership's Consolidated Statements of Income are as follows:

	Year Ended December 31,							
		2020	2019		201	18		
	(In millions			lions)				
Corporate Services — CenterPoint Energy	\$	_	\$	_	\$	1		
Operating Lease — CenterPoint Energy		_		1		1		
Seconded Employee Costs — OGE Energy		17		18		29		
Corporate Services — OGE Energy		_		_		1		
Total corporate services, operating lease and seconded employee expense	\$	17	\$	19	\$	32		

(17) Commitments and Contingencies

Legal, Regulatory and Other Matters

The Partnership is involved in legal, environmental, tax and regulatory proceedings before various courts, regulatory commissions and governmental agencies regarding matters arising in the ordinary course of business. Some of these proceedings involve substantial amounts. The Partnership regularly analyzes current information and, as necessary, provides accruals for probable liabilities on the eventual disposition of these matters. The Partnership does not expect the disposition of these matters to have a material adverse effect on its financial condition, results of operations or cash flows.

Table of Contents

Commercial Obligations

On January 1, 2017, the Partnership entered into a 10-year gathering and processing agreement, which became effective on July 1, 2018, with an affiliate of Energy Transfer, LP for 400 MMcf/d of deliveries to the Godley Plant in Johnson County, Texas. As of December 31, 2020, the Partnership estimates the remaining associated minimum volume commitment fee to be \$172 million in the aggregate. Minimum volume commitment fees are expected to be \$23 million per year from 2021 through 2027 and \$11 million in 2028.

On September 13, 2018, the Partnership executed a precedent agreement for the development of the Gulf Run Pipeline, an interstate natural gas transportation project. On January 30, 2019, a final investment decision was made by Golden Pass LNG, the cornerstone shipper for the LNG facility to be served by the Gulf Run Pipeline project. Subject to approval of the project by FERC, the Partnership will be required to construct a large-diameter pipeline from northern Louisiana to Gulf Coast markets. In addition, the Partnership requested approval to transfer existing EGT transportation infrastructure to the Gulf Run Pipeline. The Partnership filed applications with FERC to obtain authorization to construct and operate the pipeline on February 28, 2020. FERC issued the environmental assessment on October 29, 2020. Under the precedent agreement, the Partnership estimates the cost to complete the Gulf Run Pipeline project would be as much as \$500 million. The project is backed by a 20-year firm transportation service agreement. The Gulf Run Pipeline connects natural gas producing regions in the U.S., including the Haynesville, Marcellus, Utica and Barnett shales and the Mid-Continent region. The project is expected to be placed into service in late 2022.

(18) Income Tax

The Partnership's earnings are generally not subject to income tax (other than Texas state margin tax and taxes associated with the Partnership's corporate subsidiary Enable Midstream Services) and are taxable at the individual partner level. The Partnership and its non-corporate subsidiaries are pass-through entities for federal income tax purposes. For these entities, all income, expenses, gains, losses and tax credits generated flow through to their owners and, accordingly, do not result in a provision for income tax in the Consolidated Financial Statements. Consequently, the Consolidated Statements of Income do not include an income tax provision (other than Texas state margin taxes and taxes associated with the Partnership's corporate subsidiary).

The items comprising income tax expense are as follows:

		l December 31,			
	202	20 2	2019	2018	
		(In r	millions)		
Provision for current income tax					
Federal	\$	(2) \$	— \$	_	
State		1	_	_	
Total provision for current income tax		(1)		_	
Benefit for deferred income tax, net					
Federal	\$	1 \$	(1) \$	(1)	
State			_	_	
Total benefit for deferred income tax, net		1	(1)	(1)	
Total income tax benefit	\$	<u> </u>	(1) \$	(1)	

The components of Deferred Income Tax as of December 31, 2020 and 2019 were as follows:

		2020	2019
		(In millions)	
Deferred tax liabilities, net:			
Non-current:			
Intercompany management fee	\$	16 \$	17
Depreciation		5	6
Net operating loss		(1)	(2)
Accrued compensation		(15)	(17)
Total deferred tax liabilities, net	\$	5 \$	4

Uncertain Income Tax Positions

There were no unrecognized tax benefits as of December 31, 2020, 2019 and 2018.

Tax Audits and Settlements

The federal income tax return of the Partnership has been audited through the 2013 tax year.

Net Operating Losses

The Partnership's corporate subsidiary, Enable Midstream Services, has federal and state net operating losses (NOL) the tax benefits of which are recorded as deferred tax assets. As of December 31, 2020, the Partnership had approximately \$4 million of Federal NOLs, which can be carried forward indefinitely and approximately \$8 million of various State NOLs, of which approximately \$2 million will expire between 2023 and 2039. Additionally, as of December 31, 2020, the Partnership had a deferred tax asset related to Federal and State NOLs of \$1 million and zero, respectively.

(19) Equity-Based Compensation

Enable GP has adopted the Enable Midstream Partners, LP Long Term Incentive Plan (LTIP) for officers, directors and employees of the Partnership and its affiliates, including any individual who provides services to the Partnership as a seconded employee. The LTIP provides for the following types of awards: restricted units, phantom units, appreciations rights, option rights, cash incentive awards, performance units, distribution equivalent rights, and other awards denominated in, payable in, valued in or otherwise based on or related to common units.

The LTIP is administered by the Compensation Committee of the Board of Directors. With respect to any grant of equity as long-term incentive awards to our independent directors and our officers subject to reporting under Section 16 of the Exchange Act, the Compensation Committee makes recommendations to the Board of Directors and any such awards will only be effective upon the approval of the Board of Directors. The LTIP limits the number of units that may be delivered pursuant to vested awards to 13,100,000 common units, subject to proportionate adjustment in the event of unit splits and similar events. Common units cancelled, forfeited, expired or cash settled are available for delivery pursuant to other awards.

The Board of Directors may terminate or amend the long-term incentive plan at any time with respect to any units for which a grant has not yet been made, including amending the long-term incentive plan to increase the number of units that may be granted subject to the requirements of the exchange upon which the common units are listed at that time. However, no change in any outstanding grant may be made that would be adverse to the participant without the consent of the participant.

Performance unit, restricted unit and phantom unit awards are classified as equity on the Partnership's Consolidated Balance Sheets. The following table summarizes the Partnership's equity-based compensation expense for the years ended December 31, 2020, 2019 and 2018 related to performance units, restricted units and phantom units for the Partnership's employees and independent directors:

Tear Ended December 31,				
2020	2019		2018	
	(In millions)		
5 7	\$	9 \$	9	
_	_	_	1	
6	,	7	6	
5 13	\$ 1	6 \$	5 16	
1	2020 \$ 7 6	2020 2019 (In millions 7 \$	2020 2019 (In millions) 7 \$ 9 \$	

Performance Units

Awards of performance based phantom units (performance units) have been made under the LTIP in 2020, 2019 and 2018 to certain officers and employees providing services to the Partnership. Subject to the achievement of performance goals, the performance unit awards cliff vest three years from the grant date, with distribution equivalent rights paid at vesting. The performance goals for 2020, 2019 and 2018 awards are based on total unitholder return over a three-calendar year performance cycle. Total unitholder return is based on the relative performance of the Partnership's common units against a peer group. The performance unit awards have a payout from zero to 200% of the target based on the level of achievement of the performance goal. Performance unit awards are paid out in common units, with distribution equivalent rights paid in cash at vesting. Any unearned performance units are cancelled. Pay out requires the confirmation of the achievement of the performance level by the Compensation Committee. Prior to vesting, performance units are subject to forfeiture if the recipient's employment with the Partnership is terminated for any reason other than death, disability, retirement or termination other than for cause within two years of a change in control. In the event of retirement, a participant will receive a prorated payment based on the target performance or a prorated payment based on the grant year.

The fair value of each performance unit award was estimated on the grant date using a lattice-based valuation model. The valuation information factored into the model includes the expected distribution yield, expected price volatility, risk-free interest rate and the probable outcome of the market condition over the expected life of the performance units. Equity-based compensation expense for each performance unit award is a fixed amount determined at the grant date fair value and is recognized over the three-year award cycle regardless of whether performance units are awarded at the end of the award cycle. Distributions are accumulated and paid at vesting and, therefore, are included in the fair value calculation of the performance unit award. The expected price volatility for the awards granted in 2020, 2019 and 2018 is based on three years of daily stock price observations, to determine the total unitholder return ranking. The risk-free interest rate for the performance unit grants is based on the three-year U.S. Treasury yield curve in effect at the time of the grant. There are no post-vesting restrictions related to the Partnership's performance units.

The number of performance units granted based on total unitholder return and the assumptions used to calculate the grant date fair value of the performance units based on total unitholder return are shown in the following table.

	2020	2019	2018		
Number of units granted	933,738	638,798	551,742		
Fair value of units granted	\$ 7.00 \$	19.95	\$ 17.70		
Expected price volatility	27.7 %	34.2 %	44.2 %		
Risk-free interest rate	0.85 %	2.54 %	2.36 %		
Distribution yield	12.27 %	8.38 %	8.56 %		
Expected life of units (in years)	3	3	3		

Phantom Units

Awards of phantom units have been made under the LTIP in 2020, 2019 and 2018 to certain officers and employees providing services to the Partnership. Except for phantom units granted to retirement eligible employees, which vest in annual tranches, phantom units cliff-vest on the first, second or third anniversary of the grant date with distribution equivalent rights

paid during the vesting period. Phantom unit awards are paid out in common units, with distribution equivalent rights paid in cash. Any unearned phantom units are cancelled. Prior to vesting, phantom units are subject to forfeiture if the recipient's employment with the Partnership is terminated for any reason other than death, disability, retirement or termination other than for cause within two years of a change in control.

The fair value of the phantom units was based on the closing market price of the Partnership's common unit on the grant date. Equity-based compensation expense for the phantom unit is a fixed amount determined at the grant date fair value and is recognized as services are rendered by employees over the vesting period. Distributions on phantom units are paid during the vesting period and, therefore, are included in the fair value calculation. The expected life of the phantom unit is based on the applicable vesting period. The number of phantom units granted and the grant date fair value are shown in the following table.

	2020	2019	2018
Phantom units granted	1,002,345	695,486	546,708
Fair value of phantom units granted	\$2.67 - \$10.13	\$8.95 - \$15.04	\$13.74 - \$17.00

Other Awards

In 2020, 2019 and 2018, the Board of Directors granted common units to the independent directors of Enable GP, for their service as directors, which vested immediately. The fair value of the common units was based on the closing market price of the Partnership's common unit on the grant date.

	:	2020	2019		2018
Common units granted	<u></u>	63,963	28,2	221	16,335
Fair value of common units granted	\$	4.23	\$ 10	.43	\$ 14.94

Units Outstanding

A summary of the activity for the Partnership's performance units and phantom units as of December 31, 2020 and changes during 2020 are shown in the following table.

		Performance Units				Phantom Units				
		Number of Units				Average Grant-Date Fair Value,	Num of Ur		G F	Weighted Average Grant-Date Fair Value, Per Unit
			(In millions, exc	ept unit da	ıta)				
Units outstanding at 12/31/2019		1,393,329	\$	19.04	1,39	2,560	\$	14.65		
Granted (1)		933,738		7.00	1,00	2,345		6.44		
Vested (2)(3)		(390,079)		19.21	(39	9,406)		15.76		
Forfeited		(171,480)		14.25	(20	4,654)		10.46		
Units outstanding at 12/31/2020		1,765,508		13.10	1,79	0,845	\$	10.29		
Aggregate intrinsic value of units outstanding at December 31, 2020	\$	9			\$	9				

⁽¹⁾ For performance units, this represents the target number of performance units granted. The actual number of performance units earned, if any, is dependent upon performance and may range from 0% to 200% of the target.

⁽²⁾ Performance units vested as of December 31, 2020 include 376,292 from the 2017 annual grant, which were approved by the Board of Directors in 2017 and, based on the level of achievement of a performance goal established by the Board of Directors over the performance period of January 1, 2017 through December 31, 2019, no performance units vested.

⁽³⁾ Performance units outstanding as of December 31, 2020 include 389,817 units from the 2018 annual grants, which were approved by the Board of Directors in 2018 and, based on the level of achievement of a performance goal established by the Board of Directors over a performance period of January 1, 2018 through December 31, 2020, will vest at 0%. The decrease in outstanding units for a payout percentage of an amount other than 100% is not reflected above until the vesting date.

A summary of the Partnership's performance, restricted and phantom units' aggregate intrinsic value (market value at vesting date) and fair value of units vested (market value at date of grant) for each of the years ended December 31, 2020, 2019 and 2018 are shown in the following tables.

	Year Ended December 31, 2020						
	 Performance Units	Restricted Stock	Phantom Units				
		(In millions)					
Aggregate intrinsic value of units vested	\$ _	\$ —	\$	3			
Fair value of units vested	7	_		6			

		Year Ended December 31, 2019							
	Perforn	nance Units	Restricted Stock	Phantom Units	_				
			(In millions)						
Aggregate intrinsic value of units vested	\$	34	\$	\$ 9)				
Fair value of units vested		13	_	5	;				

		Year Ended December 31, 2018						
	Perfo	Performance Units		Restricted Stock		Phantom Units		
				(In millions)				
Aggregate intrinsic value of units vested	\$	11	\$	3	\$	1		
Fair value of units vested		7		4		_		

Unrecognized Compensation Expense

A summary of the Partnership's unrecognized compensation expense for its non-vested performance units and phantom units, and the weighted-average periods over which the compensation cost is expected to be recognized are shown in the following table.

		Cost				
	Cost	•	Weighted Average Period for Recognition (In years)			
Performance Units	\$	9	1.43			
Phantom Units		6	1.30			
Total	\$	15				

As of December 31, 2020, there were 5,234,214 units available for issuance under the long-term incentive plan.

(20) Reportable Segments

The Partnership's determination of reportable segments considers the strategic operating units under which it manages sales, allocates resources and assesses performance of various products and services to wholesale or retail customers in differing regulatory environments. The accounting policies of the reportable segments are the same as those described in the summary of significant accounting policies described in Note 1. The Partnership uses operating income as the measure of profit or loss for its reportable segments.

The Partnership's assets and operations are organized into two reportable segments: (i) gathering and processing and (ii) transportation and storage. Our gathering and processing segment primarily provides natural gas gathering and processing services to our producer customers and crude oil, condensate and produced water gathering services to our producer and refiner customers. Our transportation and storage segment provides interstate and intrastate natural gas pipeline transportation and storage services primarily to our producer, power plant, LDC and industrial end-user customers.

Financial data for reportable segments are as follows:

Year Ended December 31, 2020	Gathering and Tr Processing an		Transportation and Storage (1)		Transportation and Storage (1) Eliminations		liminations	 Total
			(In mi	illions)				
Product sales	\$ 1,087	\$	340	\$	(295)	\$ 1,132		
Service revenues	799		541		(9)	1,331		
Total Revenues	1,886		881		(304)	2,463		
Cost of natural gas and natural gas liquids (excluding depreciation and amortization shown separately)	936		332		(303)	965		
Operation and maintenance, General and administrative	334		183		(1)	516		
Depreciation and amortization	299		121		_	420		
Impairments of property, plant and equipment and goodwill	28		_		_	28		
Taxes other than income tax	42		27		_	69		
Operating Income	\$ 247	\$	218	\$	_	\$ 465		
Total Assets	\$ 10,830	\$	5,729	\$	(4,830)	\$ 11,729		
Capital expenditures	\$ 107	\$	108	\$	_	\$ 215		

Year Ended December 31, 2019		Gathering and Processing		Transportation and Storage (1)		Eliminations	Total
				(In millions)			
Product sales	\$	1,449	\$	487	\$	(403)	\$ 1,533
Service revenues		889		551		(13)	1,427
Total Revenues		2,338		1,038		(416)	2,960
Cost of natural gas and natural gas liquids (excluding depreciation and amortization shown separately)		1,203		491		(415)	1,279
Operation and maintenance, General and administrative		320		207		(1)	526
Depreciation and amortization		308		125		_	433
Impairments of property, plant and equipment and goodwill		86		_		_	86
Taxes other than income tax		41		26		_	67
Operating Income	\$	380	\$	189	\$	_	\$ 569
Total Assets	\$	9,739	\$	5,886	\$	(3,359)	\$ 12,266
Capital expenditures	\$	314	\$	118	\$		\$ 432

		Fransportation and Storage (1)		Eliminations		Total
	(In millions)					
\$ 2,016	\$	625	\$	(535)	\$	2,106
802		537		(14)		1,325
 2,818		1,162		(549)		3,431
1,741		628		(550)		1,819
312		189		_		501
263		135		_		398
38		27		_		65
\$ 464	\$	183	\$	1	\$	648
\$ 9,874	\$	5,805	\$	(3,235)	\$	12,444
\$ 981	\$	190	\$	_	\$	1,171
P	802 2,818 1,741 312 263 38 \$ 464 \$ 9,874	\$ 2,016 \$ 802 2,818 1,741 312 263 38 \$ 464 \$ 9,874 \$	Processing and Storage (1)	\$ 2,016 \$ 625 \$ 802 537 2,818 1,162 1,741 628 312 189 263 135 38 27 \$ 464 \$ 183 \$ \$ 9,874 \$ 5,805 \$ \$	\$ 2,016 \$ 625 \$ (535) 802 537 (14) 2,818 1,162 (549) 1,741 628 (550) 312 189 — 263 135 — 38 27 — \$ 464 \$ 183 \$ 1 \$ 9,874 \$ 5,805 \$ (3,235)	\$ 2,016 \$ 625 \$ (535) \$ 802 537 (14) 2,818 1,162 (549) 1,741 628 (550) 312 189 — 263 135 — 38 27 — \$ \$ 464 \$ \$ 183 \$ \$ 1 \$ \$ \$ \$ 9,874 \$ \$ 5,805 \$ \$ (3,235) \$ \$

⁽¹⁾ See Note 11 for discussion regarding ownership interests in SESH and related equity earnings (losses) included in the transportation and storage reportable segment for the years ended December 31, 2020, 2019 and 2018.

(21) Quarterly Financial Data (Unaudited)

Summarized unaudited quarterly financial data for 2020 and 2019 are as follows:

	Quarters Ended										
	March 31, 2020			June 30, 2020	September 30, 2020			December 31, 2020			
		(in millions, except per unit data)									
Total Revenues	\$	648	\$	515	\$	596	\$	704			
Cost of natural gas and natural gas liquids		226		177		250		312			
Operating income		146		80		100		139			
Net income (loss) (1)		105		44		(163)		97			
Net income (loss) attributable to limited partners		112		44		(164)		96			
Net income (loss) attributable to common units		103		35		(173)		87			
Basic and diluted earnings per unit											
Basic	\$	0.24	\$	0.08	\$	(0.40)	\$	0.20			
Diluted	\$	0.19	\$	0.08	\$	(0.40)	\$	0.19			

	Quarters Ended								
	March 31, 2019			June 30, 2019	September 30, 2019		December 31, 2019		
				(in millions, exc					
Total Revenues	\$	795	\$	735	\$ 699	\$	731		
Cost of natural gas and natural gas liquids		378		317	263		321		
Operating income (2)		165		167	175		62		
Net income		123		124	133		20		
Net income attributable to limited partners		122		124	132		18		
Net income attributable to common units		113		115	123		9		
Basic and diluted earnings per unit									
Basic	\$	0.26	\$	0.26	\$ 0.28	\$	0.02		
Diluted	\$	0.26	\$	0.26	\$ 0.28	\$	0.02		

⁽¹⁾ The Partnership recorded an impairment of \$225 million in Equity in earnings (losses) of equity method affiliate, net during the third quarter related to its investment in SESH. See Note 11 for further information.

(22) Subsequent Event

On February 17, 2021, the Partnership and Energy Transfer announced their entry into a definitive merger agreement pursuant to which Energy Transfer, through wholly owned subsidiaries, will acquire the Partnership. Under the terms of the merger agreement, the Partnership's common unitholders will receive 0.8595 of one common unit representing limited partner interests in Energy Transfer in exchange for each Partnership common unit. In addition, each issued and outstanding Series A preferred unit of the Partnership will be exchanged for 0.0265 of an Energy Transfer Series G preferred unit, and Energy Transfer will make a \$10 million cash payment for the limited liability company interests in the Partnership's general partner.

The transaction has been approved by the Conflicts Committee and the Board of Directors of Enable GP. CenterPoint Energy and OGE Energy, who collectively own approximately 79.2% of Partnership common units, have entered into support agreements pursuant to which they have agreed to vote their common units in favor of the merger. The transaction is subject to the satisfaction of customary closing conditions.

Item 9. Changes in and Disagreements with Accountants on Accounting and Financial Disclosure

None.

Item 9A. Controls and Procedures

Evaluation of Disclosure Controls and Procedures

Our management, with the participation of our chief executive officer and chief financial officer, has evaluated the effectiveness of our disclosure controls and procedures (as such term is defined in Rules 13a-15(e) or 15d-15(e) under the Exchange Act) as of December 31, 2020. Based on such evaluation, our management has concluded that, as of December 31, 2020, our disclosure controls and procedures are designed and effective to ensure that information required to be disclosed in our reports filed or submitted under the Exchange Act is recorded, processed, summarized and reported within the time periods specified by the SEC's rules and forms and that information is accumulated and communicated to our management, including its principal executive officer and principal financial officer, or persons performing similar functions, as appropriate, to allow timely decisions regarding required disclosure.

In designing and evaluating our disclosure controls and procedures, management recognizes that any controls and procedures, no matter how well designed and operated, can provide only reasonable, and not absolute, assurance that the

⁽²⁾ The Partnership recorded impairments to goodwill of \$12 million and \$86 million during the first quarter 2020 related to the Ark-La-Tex Basin reporting unit and the fourth quarter of 2019 related to the Anadarko Basin reporting unit, respectively, included in the gathering and processing reportable segment. See Note 10 for further information.

Table of Contents

objectives of the control system will be met. In addition, the design of any control system is based in part upon certain assumptions about the likelihood of future events and the application of judgment in evaluating the cost-benefit relationship of possible controls and procedures. Because of these and other inherent limitations of control systems, there is only reasonable assurance that our controls will succeed in achieving their goals under all potential future conditions.

Management's Report on Internal Control Over Financial Reporting

Management of the Partnership is responsible for establishing and maintaining adequate internal control over financial reporting (as such term is defined in Exchange Act Rule 13a-15(f) or 15d-15(f)). The Partnership's internal control over financial reporting is a process designed under the supervision and with the participation of our principal executive and principal financial officers, and effected by the board of directors, management and other personnel, to provide reasonable assurance regarding the reliability of financial reporting and the preparation of the Consolidated Financial Statements in accordance with generally accepted accounting principles.

The Partnership's internal control over financial reporting includes policies and procedures that (1) pertain to the maintenance of records that, in reasonable detail, accurately and fairly reflect the Partnership's transactions and dispositions of the Partnership's assets; (2) provide reasonable assurance that transactions are recorded as necessary to permit preparation of the Consolidated Financial Statements in accordance with generally accepted accounting principles, and that receipts and expenditures of the Partnership are being made only in accordance with authorization of the Partnership's management and directors; and (3) provide reasonable assurance regarding prevention or timely detection of unauthorized acquisition, use or disposition of the Partnership's assets that could have a material effect on the Consolidated Financial Statements.

Because of its inherent limitations, the Partnership's internal control over financial reporting may not prevent or detect misstatements. Also, projections of any evaluation of effectiveness to future periods are subject to the risk that controls may become inadequate because of changes in conditions, or that the degree of compliance with our policies or procedures may deteriorate.

Management assessed the effectiveness of the Partnership's internal control over financial reporting as of December 31, 2020, with the participation of our principal executive and principal financial officers, based on the framework established in Internal Control—Integrated Framework (2013) issued by the Committee of Sponsoring Organizations of the Treadway Commission, or COSO. Based on this assessment, management concluded that the Partnership maintained effective internal control over financial reporting as of December 31, 2020.

Our independently registered public accounting firm that audited our financial statements has issued an attestation report on the effectiveness of the Partnership's internal control over financial reporting.

Changes in Internal Controls

There were no changes in our internal controls over financial reporting during the quarter ended December 31, 2020, that have materially affected, or that are reasonably likely to materially affect, our internal control over financial reporting. We have not experienced any material impact to our internal controls over financial reporting despite the fact that many of our employees are working remotely due to the COVID-19 pandemic. We are continually monitoring and assessing the effects of the COVID-19 situation on our internal controls to minimize the impact on their design and operating effectiveness.

REPORT OF INDEPENDENT REGISTERED PUBLIC ACCOUNTING FIRM

To the Board of Directors of Enable GP, LLC and Unitholders of Enable Midstream Partners, LP Oklahoma City, Oklahoma

Opinion on Internal Control over Financial Reporting

We have audited the internal control over financial reporting of Enable Midstream Partners, LP and subsidiaries (the "Partnership") as of December 31, 2020, based on criteria established in *Internal Control- Integrated Framework (2013)* issued by the Committee of Sponsoring Organizations of the Treadway Commission (COSO). In our opinion, the Partnership maintained, in all material respects, effective internal control over financial reporting as of December 31, 2020, based on criteria established in *Internal Control - Integrated Framework (2013)* issued by COSO.

We have also audited, in accordance with the standards of the Public Company Accounting Oversight Board (United States) (PCAOB), the consolidated financial statements as of and for the year ended December 31, 2020, of the Partnership and our report dated February 24, 2021, expressed an unqualified opinion on those financial statements.

Basis for Opinion

The Partnership's management is responsible for maintaining effective internal control over financial reporting and for its assessment of the effectiveness of internal control over financial reporting, included in the accompanying Management's Report on Internal Control Over Financial Reporting. Our responsibility is to express an opinion on the Partnership's internal control over financial reporting based on our audit. We are a public accounting firm registered with the PCAOB and are required to be independent with respect to the Partnership in accordance with the U.S. federal securities laws and the applicable rules and regulations of the Securities and Exchange Commission and the PCAOB.

We conducted our audit in accordance with the standards of the PCAOB. Those standards require that we plan and perform the audit to obtain reasonable assurance about whether effective internal control over financial reporting was maintained in all material respects. Our audit included obtaining an understanding of internal control over financial reporting, assessing the risk that a material weakness exists, testing and evaluating the design and operating effectiveness of internal control based on the assessed risk, and performing such other procedures as we considered necessary in the circumstances. We believe that our audit provides a reasonable basis for our opinion.

Definition and Limitations of Internal Control over Financial Reporting

A company's internal control over financial reporting is a process designed to provide reasonable assurance regarding the reliability of financial reporting and the preparation of financial statements for external purposes in accordance with generally accepted accounting principles. A company's internal control over financial reporting includes those policies and procedures that (1) pertain to the maintenance of records that, in reasonable detail, accurately and fairly reflect the transactions and dispositions of the assets of the company; (2) provide reasonable assurance that transactions are recorded as necessary to permit preparation of financial statements in accordance with generally accepted accounting principles, and that receipts and expenditures of the company are being made only in accordance with authorizations of management and directors of the company; and (3) provide reasonable assurance regarding prevention or timely detection of unauthorized acquisition, use, or disposition of the company's assets that could have a material effect on the financial statements.

Because of its inherent limitations, internal control over financial reporting may not prevent or detect misstatements. Also, projections of any evaluation of effectiveness to future periods are subject to the risk that controls may become inadequate because of changes in conditions, or that the degree of compliance with the policies or procedures may deteriorate.

/s/ DELOITTE & TOUCHE LLP

Oklahoma City, Oklahoma February 24, 2021

Part III

Item 10. Directors, Executive Officers and Corporate Governance

Management of the Partnership

As a limited partnership, we do not have directors or officers. Our operations and activities are managed by our general partner, Enable GP. Our general partner is not elected by our unitholders and will not be subject to re-election in the future. Our general partner is liable for all of our debts (to the extent not paid from our assets), except for indebtedness or other obligations that are made expressly non-recourse to it. Our general partner may therefore cause us to incur indebtedness or other obligations that are non-recourse to it.

The Board of Directors of our general partner oversees the management of our operations. The directors are appointed by CenterPoint Energy and OGE Energy, and our unitholders are not entitled to elect our directors or otherwise participate, directly or indirectly, in our management or operations. The Board of Directors is comprised of eight directors. CenterPoint Energy and OGE Energy have each appointed two of the directors, have jointly appointed three independent directors, and have jointly appointed our President and Chief Executive Officer as a director. The NYSE does not require us to have a majority of independent directors on the Board of Directors.

In identifying and evaluating both incumbent and new directors of the Board of Directors, CenterPoint Energy and OGE Energy assess their experience and personal characteristics against the following individual qualifications, which CenterPoint Energy and OGE Energy may modify from time to time:

- possesses appropriate skills and professional experience;
- · has a reputation for integrity and other qualities;
- possesses expertise, including industry knowledge, determined in the context of the needs of the Board of Directors;
- has experience in positions with a high degree of responsibility;
- is a leader in the organizations with which he or she is affiliated;
- is diverse in terms of geography, gender, ethnicity and age;
- · has the time, energy, interest and willingness to serve as a member of the Board of Directors; and
- · meets such standards of independence and financial knowledge as may be required or desirable.

The officers of our general partner provide day-to-day management for our operations and activities. The officers of our general partner are appointed by the Board of Directors.

Directors and Executive Officers

The following table identifies the current directors and executive officers of Enable GP. The business address of each of the directors and officers is provided.

Name	Age	Title
Kristie L. Colvin (1)	56	Alternate Director
Luke R. Corbett (2)	74	Director
Robert G. Gwin (1)	57	Director and Chairman
Alan N. Harris (3)	67	Director
Ronnie K. Irani (3)	64	Director
Monica Karuturi (1)	42	Alternate Director
Peter H. Kind (3)	64	Director
Sarah R. Stafford (2)	39	Alternate Director
Sean Trauschke (2)	53	Director
R.A. Walker (1)	64	Director
Charles B. Walworth (2)	46	Alternate Director
Frank J. Antoine Jr. (5)	62	Senior Vice President - Field Operations
Deanna J. Farmer (3)	55	Executive Vice President and Chief Administrative Officer
John P. Laws (3)	46	Executive Vice President, Chief Financial Officer and Treasurer
Rodney J. Sailor (3)	62	Director, President and Chief Executive Officer
Mark C. Schroeder (4)	64	Executive Vice President, General Counsel and Chief Ethics & Compliance Officer

- 1) 1111 Louisiana Street, Houston, Texas 77002
- (2) 321 North Harvey, P.O. Box 321, Oklahoma City, Oklahoma 73101
- (3) 499 West Sheridan Ave, Suite 1500, Oklahoma City, Oklahoma 73102
- (4) 910 Louisiana Street, Houston, Texas 77002
- (5) 5300 Northshore Cove, N. Little Rock, Arkansas, 72118

Our directors hold office until the earlier of their death, resignation, removal or disqualification or until their successors have been elected and qualified. Officers serve at the discretion of the Board of Directors. There are no family relationships among any of our directors or executive officers.

Directors

Kristie L. Colvin has been an Alternate Director of our general partner since August 2020. Prior to being appointed as an Alternate Director, Ms. Colvin was a director of our general partner from May 2020 to August 2020. Ms. Colvin has been Senior Vice President and Chief Accounting Officer of CenterPoint Energy since September 2020, was Interim Executive Vice President and Chief Financial Officer and Chief Accounting of CenterPoint Energy from April 2020 to September 2020 and Senior Vice President and Chief Accounting Officer of CenterPoint Energy from September 2014 to May 2020.

Luke R. Corbett has been a Director of our general partner since October 2020. Mr. Corbett has also been a Director of OGE Energy since December 1996 and a Director of Chesapeake Energy Corporation since December 2016. Prior to his retirement in September 2006, Mr. Corbett was Chairman and Chief Executive Officer of Kerr-McGee Corporation. Mr. Corbett provides the board with extensive leadership experience in the energy industry.

Robert G. Gwin has been a Director of our general partner since August 2020. Mr. Gwin has also been a Director of Pembina Pipeline Corporation since May 2020. Prior to Anadarko Petroleum Corporation's acquisition by Occidental Petroleum in August 2019, Mr. Walker was its President from November 2018 to August 2019 and its Executive Vice President and Chief Financial Officer from February 2009 to November 2018. Mr. Gwin also served as a Director and Chairman of the Board of Western Gas Partners, LP from 2010 to 2018 and as a Director and Chairman of the Board of LyondellBasell Industries, N.V. from 2011 to 2018. Mr. Gwin provides the board with extensive leadership experience in the energy industry.

Alan N. Harris has been a Director of our general partner since February 2015. Mr. Harris is also a Director of UGI Corporation, a holding company that, through subsidiaries and affiliates, distributes, stores, transports and markets energy

products and related services, and a Director of UGI Utilities, Inc., a subsidiary of UGI Corporation that operates a natural gas distribution utility division and an electric utility division. Prior to his retirement in January 2015, Mr. Harris worked at Spectra Energy Corp. for more than 30 years and served in multiple roles with increasing responsibilities, including serving as Senior Advisor to the President and Chief Executive Officer from 2014 to January 2015. Mr. Harris has more than 35 years of experience with midstream assets and operations. Mr. Harris provides the Board with extensive knowledge of midstream assets and operations.

Ronnie K. Irani has been a Director of our general partner since March 2016. Mr. Irani is also a Director of Seven Generations Energy Ltd., an exploration and production company and President and Chief Executive Officer of RKI Energy Resources, LLC, an exploration and production company. Prior to founding RKI Energy Resources, Mr. Irani served as President and Chief Executive Officer of NewWoods Petroleum, LLC from 2015 to 2018 and founder, President and Chief Executive Officer of RKI Exploration and Production, LLC from 2005 to 2015. Mr. Irani also served as a Director of Seventy-Seven Energy, Inc. from 2014 to 2016. Mr. Irani has more than 40 years of experience in the energy industry. Mr. Irani provides the Board with expertise in exploration and production.

Monica Karuturi has been an Alternate Director of our general partner since August 2020. Ms. Karuturi has been Senior Vice President and General Counsel of CenterPoint Energy since July 2020. Ms. Karuturi joined CenterPoint Energy in 2014 and was Senior Vice President and Deputy General Counsel of CenterPoint Energy from April 2019 to July 2020, Vice President and Vice President and Associate General Counsel - Corporate and Securities from October 2015 to April 2019, and Associate General Counsel - Corporate from September 2014 to October 2015.

Peter H. Kind has been a Director of our general partner since February 2014. Mr. Kind is also a Director of the general partner of NextEra Energy Partners, LP, an owner of clean energy projects, a Director of El Paso Electric Company, a privately held regional utility company, a Director of Southwest Water Company, a privately held water company and Executive Director of Energy Infrastructure Advocates LLC, an independent financial and strategic advisory firm. Mr. Kind is a Certified Public Accountant with more than 30 years of experience in providing corporate and investment banking services to the energy industry. Mr. Kind provides the board with financial expertise, including experience with the audit of large public energy companies.

Sarah R. Stafford has been an Alternate Director of our general partner since October 2020. Ms. Stafford has also served as Controller and Chief Accounting Officer of OGE Energy and OG&E since 2018 and was an Accounting Research Officer for OGE Energy and OG&E from 2016 to 2018. Prior to joining OGE Energy and OG&E, Ms. Stafford was in assurance services with Ernst & Young LLP.

Sean Trauschke has been a Director of our general partner since May 2013. Mr. Trauschke has also been Chairman of the Board of OGE Energy and OG&E since December 2015, Chief Executive Officer of OGE Energy and OG&E since May 2015, and President of OGE Energy and OG&E since September 2014 and July 2013, respectively. Mr. Trauschke has been with OGE Energy and OG&E for more than 10 years and has more than 30 years of experience in the energy industry. Mr. Trauschke provides the Board with extensive experience in the energy industry, including financial expertise.

R.A. Walker has been a Director of our general partner since August 2020. Mr. Walker also current serves as a Director of ConocoPhillips Corporation, a Director of BOK Financial Corporation, and a Director of Health Care Services Corporation. Prior to its acquisition by Occidental Petroleum in August 2019, Mr. Walker was Chairman and Chief Executive Officer of Anadarko Petroleum Corporation. Mr. Walker provides the board with extensive leadership experience in the energy industry.

Charles B. Walworth has been an Alternate Director of our general partner since October 2020. Mr. Walworth has also served as Treasurer of OGE Energy and OG&E since 2014.

Executive Officers

Frank J. Antoine Jr. has been Senior Vice President-Field Operations of our general partner since January 2019, was Vice President-Field Operations of our general partner from April 2014 to November 2018. Mr. Antoine has over 35 years of experience in field operations in the energy industry.

Deanna J. Farmer has served as Executive Vice President and Chief Administrative Officer of our general partner since September 2014. Prior to joining our general partner, Ms. Farmer served as Vice President of Corporate Services and Chief Information Officer of the general partner of Access Midstream Partners, LP. Ms. Farmer has over 30 years of experience in the energy industry, including leadership roles in information technology, human resources and finance.

John P. Laws has served as Executive Vice President, Chief Financial Officer and Treasurer of our general partner since January 2016. Previously, Mr. Laws served as Vice President and Treasurer of our general partner from April 2014 to December 2015. Mr. Laws has over 20 years of experience in finance and over 10 years of experience in the energy industry.

Rodney J. Sailor has served as a Director, President and Chief Executive Officer of our general partner since January 2016. Previously, Mr. Sailor served as Executive Vice President and Chief Financial Officer of our general partner from April 2014 to December 2015. Mr. Sailor has over 35 years of experience in the energy industry. Mr. Sailor provides the Board with financial expertise and extensive experience in the midstream industry, including experience with both midstream assets and operations and exploration and production.

Mark C. Schroeder has served as the General Counsel of our general partner since July 2013, as Executive Vice President of our general partner since April 2014, and as Chief Ethics & Compliance Officer of our general partner since August 2019. Prior to the formation of Enable Midstream, Mr. Schroeder served as Senior Vice President and Deputy General Counsel of CenterPoint Energy. Mr. Schroeder has over 35 years of experience in the energy industry.

Board of Directors

Chairmanship

Under the limited liability company agreement of our general partner, the right to appoint the chairman of the Board of Directors rotates between CenterPoint Energy and OGE Energy every two years. Robert G. Gwin currently serves as chairman of the Board of Directors and was appointed by CenterPoint Energy. Mr. Gwin's term will expire on May 29, 2021, at which time OGE Energy will have the right to appoint the next chairman. Although the Board of Directors has no policy with respect to the separation of the offices of chairman of the board and chief executive officer, we do not expect these positions to be occupied by the same individual due to the rotating chairmanship provision in the general partner's limited liability company agreement.

Board Membership

Members of the Board of Directors are appointed by CenterPoint Energy and OGE Energy. Accordingly, unlike holders of common stock in a corporation, our unitholders have only limited voting rights on matters affecting our business or governance, subject in all cases to any specific unitholder rights contained in our partnership agreement. CenterPoint Energy and OGE Energy are each entitled to appoint two directors and up to two alternate directors. Directors Robert G. Gwin and R.A. Walker, and Alternate Directors Kristie R. Colvin and Monica Karuturi, were appointed by CenterPoint Energy. Directors Luke R. Corbett and Sean Trauschke, and Alternate Directors Sarah Stafford and Charles B. Walworth, were appointed by OGE Energy.

Each independent director, who is required to meet the independence standards for audit committee members established by the NYSE and the Exchange Act, and any other directors are appointed by the unanimous agreement of CenterPoint Energy and OGE Energy. Directors Alan N. Harris, Ronnie K. Irani, and Peter H. Kind are independent directors.

Board Role in Risk Oversight

Our governance guidelines provide that the Board of Directors is responsible for reviewing the process for assessing the major risks facing us and the options for their mitigation. This responsibility is largely satisfied by the audit committee, which is responsible for reviewing and discussing with management and our registered public accounting firm our major risk exposures and the policies management has implemented to monitor such exposures, including our financial risk exposures and risk management policies.

Committees of the Board of Directors

Audit Committee. Peter H. Kind, Alan N. Harris and Ronnie K. Irani serve as the members of the audit committee. Mr. Kind is the current chairman of the audit committee. The Board of Directors is required to have an audit committee of at least three members who meet the independence and experience standards established by the NYSE and the Exchange Act. All of our members of the audit committee meet these independence and experience standards. In addition, Mr. Kind and Mr. Harris meet the Exchange Act definition of an audit committee financial expert. The audit committee assists the Board of Directors in its oversight of the integrity of our financial statements and our compliance with legal and regulatory requirements and corporate policies and controls. The audit committee has the sole authority to retain and terminate our independent registered public accounting firm, approve all auditing services and related fees and the terms thereof and pre-approve any non-audit services to be rendered by our independent registered public accounting firm. The audit committee is also responsible for

Table of Contents

confirming the independence and objectivity of our independent registered public accounting firm. Our independent registered public accounting firm has been given unrestricted access to the audit committee.

Conflicts Committee. Peter H. Kind, Alan N. Harris and Ronnie K. Irani serve as the members of the conflicts committee. Mr. Kind is the current chairman of the conflicts committee. The members of our conflicts committee may not be officers or employees of our general partner or directors, officers or employees of its affiliates, may not hold an ownership interest in our general partner or its affiliates other than common units or awards under any long-term incentive plan, equity compensation plan, or similar plan implemented by our general partner or the Partnership, and must meet the independence and experience standards established by the NYSE and the Exchange Act for audit committee members. All of the members of the conflicts committee meet these standards. The conflicts committee determines if the resolution of any conflict of interest referred to it by our general partner is in our best interests. There is no requirement that our general partner seek the approval of the conflicts committee for the resolution of any conflict. Any matters approved by the conflicts committee in good faith are deemed to be approved by all of our partners and not a breach by our general partner of any duties it may owe us or our unitholders. Any unitholder challenging any matter approved by the conflicts committee has the burden of proving that the members of the conflicts committee did not believe that the matter was in the best interests of the Partnership. Moreover, any acts taken or omitted to be taken in reliance upon the advice or opinions of experts such as legal counsel, accountants, appraisers, management consultants and investment bankers, where our general partner (or any members of the Board of Directors including any member of the conflicts committee) reasonably believes the advice or opinion to be within such person's professional or expert competence, are conclusively presumed to have been done or omitted in good faith.

Compensation Committee. Alan N. Harris, Sean Trauschke and R.A. Walker serve as the members of the compensation committee. The members of our compensation committee are not required to meet the independence standards established by the NYSE for compensation committee members. Mr. Harris is the current chairman of the compensation committee. The Board of Directors has delegated responsibility and authority to the board's Compensation Committee for the compensation of our named executive officers and independent directors. For more information on the role of the Compensation Committee and compensation program for our named executive officers and independent directors, see Item 11. "Executive Compensation."

Governance Guidelines

We have adopted Governance Guidelines to assist the Board in the exercise of its responsibilities. To promote open discussion among the non-management directors of our Board and among the independent directors of our Board, our Governance Guidelines provide that the non-management directors will meet separately in executive session periodically and that the independent directors will meet separately in executive session at least once a year. Currently, the chairman of the Board of Directors presides at the executive sessions of the non-management directors and the chairman of the audit committee presides at the executive sessions of the independent directors. The Partnership's definitions of independence are provided in the Partnership's Governance Guidelines, which are available under the "Governance" subsection of the "Investors" section of our website at www.enablemidstream.com.

Communications with the Board

Unitholders and other interested parties that wish to communicate with members of our Board of Directors, including the Chairman of the Board, the non-management directors individually or as a group, or the independent directors individually or as a group, may send correspondence to them in care of the General Counsel by mail to PO Box 24300, Oklahoma City, Oklahoma 73124-0300 or by email to gc@enablemidstream.com.

Section 16(a) Beneficial Ownership Reporting Compliance

Section 16(a) of the Exchange Act requires our directors, certain officers, persons who own more than 10% of a registered class of our equity securities to file reports with the SEC concerning their holdings of, and certain transactions in, our equity and derivative securities (e.g., options, convertible securities and other securities that derive their value from equity securities). Based solely upon our review of copies of filings from reporting persons, we do not believe that any of our directors or officers or any persons who own more than 10% of a registered class of our equity securities failed to file on a timely basis all of the report required under Section 16(a) of the Exchange Act.

Code of Ethics

Our general partner has adopted a Code of Business Conduct and Ethics that applies to the directors, officers of our general partner, the Partnership, and our subsidiaries. Our general partner has also adopted a Code of Ethics for Senior Financial Officers that applies to our chief executive officer, chief financial officer, chief accounting officer, treasurer and other

persons performing similar functions. We make available free of charge our Code of Business Conduct and Ethics, and Code of Ethics for Senior Financial Officers, as well as our Governance Guidelines, related party transactions policy, audit committee charter, compensation committee charter and insider trading policy under the "Governance" subsection of the "Investors" section of our website at www.enablemidstream.com.

Item 11. Executive Compensation

Compensation Discussion and Analysis

Overview

In this section, we describe and discuss the principles and policies used in setting the compensation of our named executive officers. Our named executive officers for the fiscal year ended December 31, 2020 were:

- Rodney J. Sailor, President and Chief Executive Officer,
- John P. Laws, Executive Vice President, Chief Financial Officer and Treasurer,
- Frank J. Antoine Jr., Senior Vice President Field Operations,
- Deanna J. Farmer, Executive Vice President and Chief Administrative Officer and
- · Mark C. Schroeder, Executive Vice President, General Counsel and Chief Ethics & Compliance Officer.

Objective and Design of Executive Compensation Program

We strive to provide compensation that is competitive, both on a total level and in individual components, both with our peers and with other likely competitors for executive talent. By competitive, we mean that total compensation and each element of compensation is within what we believe to be an appropriate range of the market level of compensation for similarly situated roles.

Our Compensation Committee bases compensation decisions on principles designed to align the interests of our named executive officers with those of our unitholders. Our overall compensation philosophy is pay for performance. We seek to motivate our named executive officers to achieve individual and business performance objectives by designing their compensation packages to align with our values, strategy, and financial results. We believe that our named executive officers should be rewarded for both the short-term and long-term success of the Partnership and, conversely, be subject to a degree of downside risk in the event that the Partnership does not achieve its performance objectives. As a result, actual compensation in a given year will vary based on our performance, and to a lesser extent, on qualitative appraisals of individual performance. We design the compensation packages for our named executive officers to have a significant percentage of their total compensation at risk, thus aligning each of our named executive officers with the short-term and long-term performance objectives of the Partnership and with the interests of our unitholders.

We maintain benefit programs for our employees, including our named executive officers, with the objective of retaining their services. Our benefits reflect competitive practices at the time the benefit programs were implemented and, in some cases, reflect our desire to maintain similar benefits treatment for all employees in similar positions. To the extent possible, we structure these programs to deliver benefits in a manner that is tax efficient to both the recipient and the Partnership. The Compensation Committee intends for its compensation design principles to protect and promote our unitholders' interests. We believe our compensation programs are consistent with best practices for sound governance.

Our Executive Compensation Program. The Compensation Committee of our Board of Directors oversees the compensation of our named executive officers, including base salary and short-term and long-term incentive awards. In addition, the Compensation Committee makes any remaining determinations with respect to compensation based upon the previous year's performance. With respect to any grant of equity as long-term incentive awards to our named executive officers, the Compensation Committee makes recommendations to the Board of Directors, but any such equity grants require the approval of the Board of Directors.

Role of Consultant. To provide advice on the form and amount of compensation for our named executive officers in 2020, our Compensation Committee engaged Mercer (US) Inc. (Mercer), an independent compensation consulting firm. Mercer's services included a compensation risk assessment and an analysis of 2020 base salaries, short-term incentive award targets, and

long-term incentive award targets. In order to assist with the assessment of the competitiveness of our 2020 named executive officer compensation, Mercer provided market data from the following peer group companies:

Cor	npany	Ticker
1.	Buckeye Partners LP	BPL
2.	Crestwood Equity Partners LP	CEQP
3.	DCP Midstream, LP	DCP
4.	EnLink Midstream Partners, LP	ENLK
5.	Equitrans Midstream Corporation	ETRN
6.	Magellan Midstream Partners, L.P.	MMP
7.	MPLX LP	MPLX
8.	NuStar Energy L.P.	NS
9.	ONEOK Inc.	OKE
10.	SemGroup Corporation	SEMG
11.	Targa Resources Corp.	TRGP
12.	Western Midstream Partners, LP	WES
13.	The Williams Companies, Inc.	WMB

The Compensation Committee reviews and assesses the independence and performance of its consultant in accordance with applicable SEC and NYSE rules on an annual basis in order to confirm that the consultant is independent and meets all applicable regulatory requirements. Prior to its engagement for 2020, the Compensation Committee reviewed the independence of Mercer and determined that it meets all applicable regulatory requirements for independence.

Role of Executive Officers. Of our executive officers, our Chief Executive Officer, Chief Financial Officer and Chief Administrative Officer have roles in determining executive compensation policies and programs. Our Chief Executive Officer, Chief Financial Officer and Chief Administrative Officer work with business unit and functional leaders along with our internal compensation staff to provide information to the Board of Directors and the Compensation Committee to help ensure that our compensation programs support our business strategy and goals. Our Chief Executive Officer also makes preliminary recommendations for base salary adjustments and short-term and long-term incentive levels for the named executive officers other than himself.

Our Chief Executive Officer and our Chief Administrative Officer also periodically review and recommend specific Partnership performance metrics to be used in awards under our short-term and long-term incentive plans. Our Chief Executive Officer and our Chief Administrative Officer work with the various business units and functional departments to develop these metrics, which are then presented to the Compensation Committee. As noted above, the Compensation Committee makes final decisions regarding executive compensation, except with respect to awards to our executive officers under our long-term incentive plan. With respect to such awards, the Compensation Committee makes recommendations to the Board of Directors, and the Board of Directors makes final award decisions.

Elements of Compensation

The total annual direct compensation program for our named executive officers consists of three components: (1) base salary; (2) a short-term cash incentive under our short-term incentive plan, which is based on a percentage of annual base salary; and (3) equity-based grants under our long-term incentive plan, which are based on a percentage of annual base salary. Under our compensation structure, the allocation between base salary, short-term incentive and long-term incentive varies depending upon job title and responsibility levels. We consider it generally appropriate for officers with more responsibility to have a larger portion of their compensation at risk.

Base Salary. We view base salary as the foundation of total compensation. Base salary recognizes the job being performed and the value of that job in the competitive market. We design base salaries to attract and retain the executive talent necessary for our continued success and provide an element of compensation that is not at risk in order to avoid fluctuations in compensation that could distract our named executive officers from the performance of their responsibilities. Any annual adjustments to the base salaries of our named executive officers are primarily intended to reflect changes in market data or increased experience and individual contribution of the executive. We set and adjust base salaries using market data from the

Table of Contents

Compensation Committee's consultant, and we target a reasonable range around the market median for each position, depending on the circumstances of the incumbent and the position.

Short-Term Incentives. The Enable Midstream Partners, LP Short-Term Incentive Plan applies to our officers and employees. Under our short-term incentive plan, we seek to encourage a high level of performance from our named executive officers through the establishment of predetermined Partnership goals, the attainment of which will require a high degree of competence and diligence on the part of those employees selected to participate, and which will be beneficial to us and our unitholders. We also seek to encourage a high level of performance from our named executive officers by providing for discretionary awards under our short-term incentive plan for individual performance.

The short-term incentive plan is administered by the Compensation Committee. The Compensation Committee approves the employees who will be participants for each plan year, determines the terms and conditions of awards for such participants, including any goals, determines whether goals are achieved, and whether any awards are paid. The Compensation Committee determines each named executive officer's short-term incentive target and whether each named executive officer receives any discretionary award. Determinations regarding who will be participants, the terms and conditions of awards, and each named executive officer's short-term incentive target are made using market data from the Compensation Committee's consultant. Payment is made in cash no later than March 15 of the year following the plan year and may be subject to any restrictions the Compensation Committee may determine. If eligible, a participant may defer all or a portion of the payment under the deferred compensation plan.

The Compensation Committee may amend, modify, suspend or terminate the short-term incentive plan for the purpose of meeting or addressing any changes in legal requirements or for any other purpose permitted by law, except that no amendment or alteration that would adversely affect the rights of any participant under any award previously granted to such participant may be made without the consent of such participant.

Long-Term Incentives. The Enable Midstream Partners, LP Long-Term Incentive Plan applies to our officers, independent directors and employees. The purpose of awards to our named executive officers under our long-term incentive plan is to compensate the named executive officers based on the performance of our common units and their continued employment during the vesting period in order to align their long-term interests with those of our unitholders. Compensating our named executive officers for the long-term performance of our common units supports our pay for performance philosophy. The long-term incentive plan provides for the following types of awards: restricted units, phantom units, appreciations rights, option rights, cash incentive awards, performance units, distribution equivalent rights, and other awards denominated in, payable in, valued in or otherwise based on or related to common units.

The long-term incentive plan is administered by the Compensation Committee. Generally, the Compensation Committee approves the participants, determines the award types and amounts, sets the terms and conditions for awards, including performance goals, and determines whether awards are paid, including determining whether performance goals have been met. With respect to any grant of equity as long-term incentive awards to our independent directors and our executive officers subject to reporting under Section 16 of the Exchange Act, the Compensation Committee makes recommendations to the Board of Directors and any such awards will only be effective upon the approval of the Board of Directors. The compensation consultant provides market data to assist the Compensation Committee in making decisions related to the administration of the long-term incentive plan, including determinations regarding the award types, amounts, terms and conditions and goals for our named executive officers. The long-term incentive plan limits the number of units that may be delivered pursuant to vested awards to 13,100,000 common units, subject to proportionate adjustment in the event of unit splits and similar events. Common units cancelled, forfeited, expired or cash settled are available for delivery pursuant to other awards.

The Board of Directors may terminate or amend the long-term incentive plan at any time with respect to any units for which a grant has not yet been made, including amending the long-term incentive plan to increase the number of units that may be granted subject to the requirements of the exchange upon which the common units are listed at that time. However, no change in any outstanding grant may be made that would be adverse to the participant without the consent of the participant.

Other Compensation and Benefits. Our named executive officers were also eligible to participate in our employee benefit plans and programs, including a medical benefits plan, a 401(k) plan and a non-qualified deferred compensation plan.

Clawback Policy. In May 2016, our Compensation Committee adopted a Clawback Policy for our executive officers. The policy provides that, in the event of an accounting restatement, the Compensation Committee may, within 12 months after the date the Partnership is required to prepare the restatement, require a current or former executive officer to forfeit or return incentive-based compensation they would not have received based on the restatement if the Compensation Committee determines that the restatement was caused, in whole or in part, by a willful act or omission of the current or former executive

officer. The policy applies to incentive-based compensation under our short-term incentive plan and long-term incentive plan, and to any other incentive-based compensation, granted on or after January 1, 2016.

Unit Ownership Guidelines. Our Compensation Committee has adopted Unit Ownership Guidelines for our independent directors and officers. We believe that our Unit Ownership Guidelines align the interests of our independent directors and named executive officers with the interests of our unitholders. The guidelines provide that: our Chief Executive Officer should own common units of the Partnership having a market value of five times base salary; our executive vice presidents should own common units of the Partnership having a market value of three times their respective base salaries; our senior vice presidents should own common units of the Partnership having a market value of two times their respective base salaries; and our independent directors should own common units of the Partnership having a market value of three times their respective annual base retainers. Our Compensation Committee reviews common unit ownership annually, based on the officer's current base salary or the independent director's current base retainer, and the average closing price for our common units for the previous calendar year. The guidelines were established with advice from the Compensation Committee's consultant.

In addition to units owned directly by our independent directors and officers, units owned indirectly (such as by a spouse or a trust) may be used to satisfy the ownership levels under the guidelines. The guidelines provide that our existing independent directors and officers should achieve and maintain the minimum ownership levels no later than five years from the adoption of the guidelines. The guidelines also provide that newly appointed independent directors and newly appointed or promoted officers should achieve and maintain the minimum ownership levels no later than five years from the date of appointment, hire or promotion.

Hedging Policy. As part of the Insider Trading Policy adopted by our Board of Directors, our directors, officers and certain designated employees are prohibited from engaging in forms of hedging or monetization transactions with respect to the Partnership's securities, such as prepaid variable forward contracts, equity swaps, collars and exchange funds, that allow an owner of securities to lock in much of the value of her or his holdings, often in exchange for all or part of the potential for upside appreciation in the security. These types transactions allow insiders to continue to own the securities without the full risks and rewards of the securities. When that occurs, the owner may not have the same objectives as the Partnership's other unit holders. Therefore, we have prohibited our directors, officers and certain designated employees from engaging in these types of transactions.

2020 Executive Compensation

As of December 31, 2020, the base salary, short-term incentive award targets, and long-term incentive award targets for our named executive officers were as follows:

Name	Base Salary	Short-Term Incentive Target	Long-Term Incentive Target
Rodney J. Sailor	743,122	100 %	450 %
John P. Laws	466,752	75 %	250 %
Frank J. Antoine Jr.	287,872	45 %	75 %
Deanna J. Farmer	382,034	70 %	160 %
Mark C. Schroeder	377,998	70 %	160 %

Base Salary. In February 2020, Mr. Sailor, Mr. Laws, Mr. Antoine, Ms. Farmer and Mr. Schroeder received base salary increases of 2.50%, 3.50%, 2.50%, 3.75%, and 3.00% respectively. These base salary increases were intended to better align the named executive officers with the market data for their roles.

Short-Term Incentives. For 2020, the target amount of the short-term incentive award for each named executive officer was a percentage of actual base salary paid during 2020, with a payout ranging from 0% to 150% of the target, subject to straight-line interpolation based on the level of achievement of performance goals established by the Compensation Committee. The award may be increased or decreased at the discretion of the Compensation Committee based on the performance of the named executive officer, but the award may not exceed 200% of the named executive officer's target.

For the 2020 award, the performance goals were based 80% on financial targets and 20% on safety targets. After the Partnership announced reductions in O&M and G&A and expansion capital on April 1, 2020 as part of our plan to strengthen our financial position in the wake of the COVID-19 pandemic, the Compensation Committee revised the 2020 financial targets to emphasize reductions in O&M and G&A and expansion capital. The final financial targets consisted of: (i) 35% on a DCF

Table of Contents

target (ii) 30% on operation and maintenance (O&M) and general and administrative (G&A) expense targets, and (iii) 15% on expansion capital.

The safety targets consisted of (i) 2.5% per quarter, for an overall 10% total recordable incidents (TRI) targets, which is derived from the Federal Occupational Safety and Health Act of 1970 standards for recordable injuries and illnesses (excluding hearing shifts, repetitive motion injuries, COVID-19, temporary labor laws and any recordable injury resulting from a non-preventable vehicle incident), (ii) 1.25% per quarter, for an overall 5% preventable vehicle incidents (PVI) targets, which is defined as one in which the driver failed to exercise every reasonable precaution to prevent the accident and (iii) 1.25% per quarter, for an overall 5% corporate driving score target, which is based on the ratio of speeding events to miles driven, where a speeding event is exceeding the speed limit by more than 5 miles per hour for more than 20 seconds as recorded in GPS devices installed in company vehicles. If the TRI or PVI for any quarter includes the death of any person, regardless of whether the decedent is a Partnership employee, a person seconded to the Partnership, or a third party, then the funding for TRI and PVI will be 0% for that quarter.

For each performance goal, the Compensation Committee established a minimum level of performance (at which a 50% payout would be made and below which no payout would be made), a target level of performance (at which a 100% payout would be made), and a maximum level of performance (at or above which a 150% payout would be made), except that the maximum level of performance for DCF was 100%. The level of payout may range from 0% to 150% (except for DCF which may range from 0% to 100%), subject to straight-line interpolation based on the actual performance achieved.

For the purpose of determining the level of performance achieved for each financial target, the Compensation Committee reserved the right to adjust DCF for (1) any increases or decreases resulting from changes in accounting principles that become effective after December 31, 2019; (2) any increases or decreases in DCF attributable to any new federal or state laws or regulations enacted after December 31, 2019; (3) any other adjustments in DCF occurring during the 2020 plan year approved by the Committee; and (4) adjustments to reflect the effect of any acquisitions or divestitures occurring during the 2020 plan year as permitted under the plan. The Committee reserved the right to adjust O&M and G&A for (1) increases or decreases in O&M and G&A attributable to a change in accounting principles effective after December 31, 2019; (2) any increases or decreases in O&M and G&A attributable to any new federal or state laws or regulations enacted after December 31, 2019; (3) any increases or decreases in O&M and G&A attributable to gains, losses, or impairments, except those attributable to the write down, abandonment or disposition of any assets never placed in service; (4) any other adjustments in O&M and G&A expenses occurring during the 2020 plan year approved by the Committee; and (5) adjustments to reflect the effect of any acquisitions or divestitures occurring during the 2020 plan year as permitted under the plan. The Committee reserved the right to adjust expansion capital upwards or downwards for 2020 expansion capital expenditures arising in connection with projects that are specifically approved by the Board, designed to meet contractual obligations or are for new business.

Table of Contents

The following table shows the minimum, target, and maximum levels of performance for the performance goals set for 2020, the actual level of performance as calculated pursuant to the terms of the awards, and the percentage payout of the targeted amount based on the actual level of performance and as authorized by the Compensation Committee:

	_	Minimum	Target	Maximum	Actual Performance	Payout % of Target
DCF		\$585 million	\$630 million	N/A	\$669 million	35.00%
O&M and G&A		\$515 million	\$500 million	\$485 million	\$497 million	32.59%
Expansion Capital		\$145 million	\$125 million	\$105 million	\$121 million	16.63%
Safety Targets						
TRI	Q1	3	2	1	3	1.25%
	Q2	3	2	1	1	3.75%
	Q3	3	2	1	9	<u> % </u>
	Q4	3	2	1	3	1.25%
PVI	Q1	5	4	2	4	1.25%
	Q2	5	4	2	3	1.56%
	Q3	5	4	2	10	<u> % </u>
	Q4	5	4	2	2	1.88%
Corporate Driving Score	Q1	94	95	97	95.202	1.31%
	Q2	94	95	97	96.254	1.64%
	Q3	94	95	97	97.809	1.88%
	Q4	94	95	97	97.783	1.87%

The DCF actual performance is the amount reported in our 2020 Non-GAAP financial measures, as adjusted for any increases or decreases resulting from changes in accounting principles that become effective after December 31, 2019. The O&M and G&A actual performance is the amount of O&M and G&A reported in our 2020 financial statements, as adjusted for any increases or decreases in O&M and G&A attributable to gains, losses, or impairments, except those attributable to the write down, abandonment or disposition of any assets never placed in service and for any increases or decreases resulting from changes in accounting principles that become effective after December 31, 2019. The expansion capital actual performance is the amount of capital expenditures as reported in our 2020 financial statements less maintenance capital expenditures as reported in our 2020 reconciliations of non-GAAP financial measures, as adjusted for certain planned expansion capital project expenditures that were delayed until 2021.

Long-Term Incentives. On March 2, 2020, each named executive officer received a long-term incentive award, allocated 65% to performance units and 35% to phantom units, in each case with distribution equivalent rights under the long-term incentive plan that will vest on March 2, 2023, subject to the satisfaction of vesting criteria. Our named executive officers received the following performance unit and phantom unit awards during 2020:

	Name	Performance Award	Phantom Award
Rodney J. Sailor		222,708	119,920
John P. Laws		77,712	41,846
Frank J. Antoine Jr.		14,379	7,743
Deanna J. Farmer		40,709	21,920
Mark C. Schroeder		40,278	21,689

The performance units awarded in 2020 have a payout ranging from 0% to 200% of the target based on the level of achievement of a performance goal established by the Board of Directors over a performance period of January 1, 2020 through December 31, 2022. Performance units earned will be paid in the Partnership's common units, and distribution equivalent rights will be paid in cash at vesting to the extent earned.

For the awards in 2020, the performance goal was based on the relative total unitholder return (TUR) of our common units over the performance period compared to a peer group. The peer group consists of the following companies, which were in the Alerian US Midstream Energy Index at the time of selection, which may be adjusted by the Compensation Committee, as necessary, from time to time:

Con	npany	Ticker
1.	Altus Midstream Company	ALTM
2.	Antero Midstream GP LP	AMGP
3.	BP Midstream Partners LP	BPMP
4.	CNX Midstream Partners LP	CNXM
5.	Crestwood Equity Partners LP	CEQP
6.	DCP Midstream, LP	DCP
7.	Delek Logistics Partners, LP	DKL
8.	Energy Transfer LP	ET
9.	EnLink Midstream, LLC	ENLC
10.	Enterprise Products Partners L.P.	EPD
11.	EQM Midstream Partners, LP	EQM
12.	Equitrans Midstream Corporation	ETRN
13.	Genesis Energy, L.P.	GEL
14.	Holly Energy Partners, L.P.	HEP
15.	Hess Midstream Partners LP	HESM
16.	Kinder Morgan, Inc.	KMI
17.	Magellan Midstream Partners, L.P.	MMP
18	Martin Midstream Partners L.P.	MMLP
19.	MPLX LP	MPLX
20.	NGL Energy Partners LP	NGL
21.	Noble Midstream Partners LP	NBLX
22.	NuStar Energy LP	NS
23.	Oasis Midstream Partners LP	OMP
24.	ONEOK, Inc.	OKE
25.	PBF Logistics LP	PBFX
26.	Phillips 66 Partners LP	PSXP
27.	Plains All American Pipeline, L.P.	PAA
28.	Plains GP Holdings, L.P.	PAGP
29.	Rattler Midstream LP	RTLR
30.	Shell Midstream Partners, L.P.	SHLX
31.	Summit Midstream Partners, LP	SMLP
32.	Tallgrass Energy, LP	TGE
33.	Targa Resources Corp.	TRGP
34.	TC PipeLines, LP	TCP
35.	USD Partners LP	USDP
36.	Western Midstream Partners LP	WES
37.	The Williams Companies, Inc.	WMB

The payout for the performance units will be determined as follows:

Percentile	Payout (% of Target) (1)
90th percentile and above	200 %
Above 75th percentile	151% - 199%
Above 50th percentile	101% - 150%
30th percentile and above	50% - 100%
Below 30th percentile	<u> </u>

⁽¹⁾ If our ranking falls between these percentages, vesting will be determined by straight-line interpolation.

Phantom units will be paid in the Partnership's common units, and distribution equivalent rights will be paid in cash during the term of the award. The vesting of both the performance unit and phantom unit awards is contingent upon the executive's employment with us on the vesting date. Notwithstanding the foregoing: (i) in the event the executive's employment is terminated due to death or disability, we terminate the executive's employment other than for cause within two years following a change in control, or the executive terminates his employment with us for good reason within two years following a change in control, the awards will vest; and (ii) in the event the executive's employment is terminated due to retirement, performance units will vest following the conclusion of the performance period based on the number of days during the three-year vesting period that they are employed by us and adjusted for performance achievement.

For both the performance unit and phantom unit awards to our named executive officers: (i) "good reason" means a material reduction in the executive's authority, duties or responsibilities, a decrease in the executive's base salary by more than 10%, a decrease in the executive's target award opportunities under our short-term incentive plan or long-term incentive plan by more than 10%; or a relocation of the executive's primary office by more than 50 miles, and (ii) termination "for cause" means a material act or willful misconduct that is materially detrimental to the Partnership, an act of dishonesty in the performance of duties, habitual unexcused absence(s) from work, willful failure to perform duties in any material respect, gross negligence in the performance of duties resulting in material damage or injury to the Partnership or any affiliate, any felony conviction, or any other conviction involving dishonesty, fraud or breach of trust.

Executive Compensation Tables

The following table summarizes the compensation for our named executive officers for the years ended December 31, 2020, 2019 and 2018. For all our named executive officers, the table includes all compensation awarded by or paid by us during the periods specified.

Summary Compensation Table for 2020

Name and Principal Position	Year	Salary (\$) (1)	Bonus (\$)	Stock Awards (\$) (2)	Option Awards (\$)	Non-Equity Incentive Plan Compensation (\$) (3)	All Other Compensation (\$) (4)	Total (\$)
(a)	(b)	(c)	(d)	(e)	(f)	(g)	(i)	(j)
Rodney J. Sailor	2020	768,219	_	2,336,038	_	782,500	332,406	4,219,163
President and Chief Executive Officer	2019	719,235	_	3,199,299	_	715,085	1,930,912	6,564,531
	2018	686,346	_	2,367,948	_	625,965	820,553	4,500,812
John P. Laws	2020	481,668	_	815,146	_	387,294	154,370	1,838,478
Executive Vice President, Chief Financial Officer and Treasurer	2019	446,445	_	1,363,042	_	332,902	641,368	2,783,757
	2018	414,920	_	924,700	_	283,813	186,470	1,809,903
Frank J. Antoine Jr.	2020	297,592	_	150,828		143,570	73,382	665,372
Senior Vice President - Field Operations								
Deanna J. Farmer	2020	394,071	_	427,005	_	295,736	107,878	1,224,690
Executive Vice President and Chief								
Administrative Officer	2019	365,334	_	712,282	_	254,259	468,041	1,799,916
	2018	350,593	_	534,846	_	220,088	278,466	1,383,993
Mark C. Schroeder	2020	390,421	_	422,491	_	278,395	116,610	1,207,917
Executive Vice President, General Counsel and Chief Ethics & Compliance								
Officer	2019	364,279	_	709,915	_	342,263	469,612	1,886,069
	2018	350,168	_	534,355	_	219,821	280,128	1,384,472

⁽¹⁾ Amounts in this column reflect the salary paid to executive officers. All named executive officers are paid according to a bi-weekly salary. In most years, our payroll calendar includes 26 bi-weekly payroll check dates. In 2020, our payroll calendar included 27 payroll check dates creating an increase in the salary amounts reflected in this table.

⁽²⁾ Amounts in this column reflect the aggregate grant date fair value amount of the Partnership equity-based unit awards granted to each named executive officer. The grant date fair value amount of performance unit awards is computed in accordance with FASB ASC Topic 718 based on the probable achievement level of the underlying performance conditions as of the grant date. Please refer to the Grants of Plan-Based Awards table for

2020 and the accompanying footnotes. Assuming achievement of the performance goals at the maximum level, the grant date fair value of the performance units granted in 2020 and included in this column would be \$3,117,912 for Mr. Sailor, \$1,087,968 for Mr. Laws, \$201,306 for Mr. Antoine, \$569,926 for Ms. Farmer, and \$563,892 for Mr. Schroeder. Assuming achievement of the performance goals at the maximum level, the grant date fair value of the performance units granted in 2019 and included in this column would be \$4,551,114 for Mr. Sailor, \$1,938,980 for Mr. Laws, \$1,013,221 for Ms. Farmer, and \$1,009,869 for Mr. Schroeder. Assuming achievement of the performance goals at the maximum level, the grant date fair value of the performance units granted in 2018 and included in this column would be \$3,318,502 for Mr. Sailor, \$1,295,888 for Mr. Laws, \$749,524 for Ms. Farmer, and \$748,852 for Mr. Schroeder. The grant date fair value amount of phantom unit awards is computed in accordance with FASB ASC Topic 718. See Note 19 to the financial statements for a discussion of the valuation assumptions used for these awards.

- (3) Amounts in this column reflect amounts earned under the Partnership's Short-Term Incentive Plan.
- (4) The following table sets forth the elements of All Other Compensation for 2020, 2019 and 2018.

Name		401(k) Plan Employer Contributions (\$)	Non-Qualified Matching Contributions (\$)	Distribution Equivalent Rights (\$)	Supplemental Life Insurance (\$)	Long Term Disability (\$)	Other (\$) (5)	Total (\$)
Rodney J. Sailor	2020	31,350	131,813	165,617	2,878	748		332,406
	2019	30,800	117,172	1,779,485	2,735	720	_	1,930,912
	2018	30,250	132,074	655,703	1,806	720	_	820,553
John P. Laws	2020	31,350	58,253	63,365	654	748	_	154,370
	2019	30,800	49,528	559,698	622	720	_	641,368
	2018	30,250	52,402	102,678	420	720	_	186,470
Frank J. Antoine Jr.	2020	18,580	22,560	28,616	2,878	748	_	73,382
Deanna J. Farmer	2020	31,350	39,966	34,811	1,003	748	_	107,878
	2019	30,800	33,596	401,959	966	720	_	468,041
	2018	30,250	40,367	206,163	966	720	_	278,466
Mark C. Schroeder	2020	31,350	49,245	32,389	2,878	748	_	116,610
	2019	30,800	33,451	401,869	2,772	720	_	469,612
	2018	30,250	40,264	206,122	2,772	720	_	280,128

(5) None of our named executive officers received perquisites valued in excess of \$10,000 in 2020.

Grants of Plan-Based Awards Table for 2020

The following Grants of Plan-Based Awards Table summarizes the grants of plan-based awards made to named executive officers during 2020.

Name	Grant Date	Board Approval Date		ure Payouts Und tive Plan Award		Estimated F Incer	uture Payouts U	Under Equity ds (2)	All Other Stock Awards: Number of Shares of Stock or Units (#) (3)	Grant Date Fair Value of Stock Awards (\$) (4)
			Threshold (\$)	Target (\$)	Maximum (\$)	Threshold (#)	Target (#)	Maximum (#)		
(a)	(b)		(c)	(d)	(e)	(f)	(g)	(h)	(i)	(1)
Rodney J. Sailor	02/13/2020	02/13/2020	384,110	768,219	1,536,438	_	_	_	_	_
	03/02/2020	02/13/2020	_	_	_	111,354	222,708	445,416	_	1,558,956
	03/02/2020	02/13/2020	_	_	_	_	_	_	119,920	777,082
John P. Laws	02/13/2020	02/13/2020	180,626	361,251	722,502	_	_	_	_	_
	03/02/2020	02/13/2020	_	_	_	38,856	77,712	155,424	_	543,984
	03/02/2020	02/13/2020	_	_	_	_	_	_	41,846	271,162
Frank J. Antoine Jr.	02/13/2020	02/13/2020	66,958	133,916	267,832	_	_	_	_	_
	03/02/2020	02/13/2020	_	_	_	7,189	14,379	28,758	_	100,653
	03/02/2020	02/13/2020	_	_	_	_	_	_	7,743	50,175
Deanna J. Farmer	02/13/2020	02/13/2020	137,925	275,850	551,700	_	_	_	_	_
	03/02/2020	02/13/2020	_	_	_	20,354	40,709	81,418	_	284,963
	03/02/2020	02/13/2020	_	_	_	_	_	_	21,920	142,042
Mark C. Schroeder	02/13/2020	02/13/2020	136,642	273,295	546,590	_	_	_	_	_
	03/02/2020	02/13/2020	_	_	_	20,139	40,278	80,556	_	281,946
	03/02/2020	02/13/2020	_	_	_	_	_	_	21,689	140,545

- (1) Amounts in columns (c), (d) and (e) of the Grants of Plan-Based Awards Table for 2020 above represent the threshold, target and maximum amounts that would be payable to named executive officers pursuant to the 2020 annual incentive awards made under the Enable Midstream Partners, LP Short-Term Incentive Plan. The Short-Term Incentive Plan was designed with a funding trigger that requires threshold performance for the plan to payout. If threshold performance is not met, no payments will be made. For each performance measure, established thresholds were set (at which 50% payout would be made), a target level of performance (at which a 100% payout would be made) and a maximum level of performance (at or above which a 150% payout would be made) based on eligible earnings. The award may be increased or decreased at the Compensation Committee's discretion based on the performance of the named executive officer, but the award may not exceed 200% of the named executive officer's target. As discussed in the Compensation Discussion and Analysis above, the amount that each executive officer will receive is dependent upon Partnership performance against DCF (35%), O&M and G&A (30%), expansion capital (15%), and safety (20%) targets.
- (2) Amounts in columns (f), (g) and (h) above represent awards of performance units under Enable Midstream Partners, LP Long-Term Incentive Plan. All payouts of such performance units will be made in units and any accumulated distribution equivalent rights will be paid in cash to the extent earned. Due to their variable nature, accumulated distribution equivalent rights are not disclosed in the table above. The conditions of the 2020 award provide that the executive officer will receive from 0% to 200% of the performance units awarded depending upon the Partnership's total unitholder return of a group of 37 peer companies over a performance period from January 1, 2020 through December 31, 2022. Total unit holder return includes both price appreciation and cash distributions over the performance period. Price appreciation is determined by comparing the average closing price of units of the Partnership or any company in the peer group for the 20 trading days preceding the performance period and for the last 20 trading days during the performance period. Cash distributions for the Partnership or any company in the peer group are assumed to have been reinvested in additional units on the date two days prior to the distribution record date. At the end of the performance period, the terms of these performance units provide for payout of 100% of the performance units granted if total unitholder return is at or above the 90th percentile of the peer group, with higher payouts for performance units provide for payouts of less than 100% of the performance units granted if the Partnership's total unitholder return is below the 50th percentile of the peer group, with no payout for performance below the 30th percentile.
- (3) Amounts in column (i) above represent the number of phantom unit awards granted to each of our named executive officers under the Enable Midstream Partners, LP Long-Term Incentive Plan.
- (4) Amounts reflect the grant date fair value computed in accordance with FASB ASC Topic 718 based on a probable value of these awards or target value, of 100% payout. See Note 19 to the financial statements for further information.

Outstanding Equity Awards at 2020 Fiscal Year-End Table

	Unit Awards							
Name	Number of Units That Have Not Vested (#)	Market Value of Units That Have Not Vested (\$)	Equity Incentive Plan Awards: Number of Unearned Units or Other Rights That Have Not Vested (#)	Equity Incentive Plan Awards: Market Value of Unearned Units or Other Rights That Have Not Vested (\$)				
(a)	(g)	(h)	(i)	(j)				
Rodney J. Sailor	119,920 (1)	606,795	222,708 (4)	1,171,444				
	61,419 (2)	310,780	114,063 (5)	599,971				
	50,477 (3)	255,414	46,871 (6)	246,541				
John P. Laws	41,846 (1)	211,741	77,712 (4)	408,765				
	26,167 (2)	132,405	48,596 (5)	255,615				
	19,712 (3)	99,743	18,303 (6)	96,274				
Frank J. Antoine Jr.	7,743 (7)	39,180	14,379 (4)	75,634				
	3,259 (8)	16,491	9,079 (5)	47,756				
	4,164 (3)	21,070	3,123 (6)	16,427				
	20,449 (9)	103,472						
Deanna J. Farmer	21,920 (1)	110,915	40,709 (4)	214,129				
	13,675 (2)	69,196	25,394 (5)	133,572				
	11,402 (3)	57,694	10,586 (6)	55,682				
Mark C. Schroeder	21,689 (10)	109,746	40,278 (4)	211,862				
	9,086 (11)	45,975	25,310 (5)	133,131				
	11,391 (3)	57,638	10,577 (6)	55,635				

- (1) This amount represents a time-based phantom unit award under the Enable Midstream Partners Long-Term Incentive Plan scheduled to vest on March 2, 2023. Values were calculated based on a \$5.26 closing price of the Partnership's common units, as reported on the NYSE at December 31, 2020.
- (2) This amount represents a time-based phantom unit award under the Enable Midstream Partners Long-Term Incentive Plan scheduled to vest on March 1, 2022. Values were calculated based on a \$5.26 closing price of the Partnership's common units, as reported on the NYSE at December 31, 2020.
- (3) This amount represents a time-based phantom unit award under the Enable Midstream Partners Long-Term Incentive Plan scheduled to vest on March 1, 2021. Values were calculated based on a \$5.26 closing price of the Partnership's common units, as reported on the NYSE at December 31, 2020.
- (4) This amount represents a performance unit award under the Enable Midstream Partners Long-Term Incentive Plan. The performance cycle began on January 1, 2020 and ends December 31, 2022. The number of units listed reflects the number of units paid at target performance. The value of the awards was calculated based on target payout of 100% and a \$5.26 closing price of the Partnership's common units, as reported on the NYSE at December 31, 2020. This award will vest on March 2, 2023.
- (5) This amount represents a performance unit award under the Enable Midstream Partners Long-Term Incentive Plan. The performance cycle began on January 1, 2019 and ends December 31, 2021. The number of units listed reflects the number of units paid at target performance. The value of the awards was calculated based on target payout of 100% and a \$5.26 closing price of the Partnership's common units, as reported on the NYSE at December 31, 2020. This award will vest on March 1, 2022.
- (6) This amount represents a performance unit award under the Enable Midstream Partners Long-Term Incentive Plan. The performance cycle began on January 1, 2018 and ended December 31, 2020. The number of units listed reflects the number of units paid at threshold performance. The value of the awards was calculated based on threshold payout of 50% and a \$5.26 closing price of the Partnership's common units, as reported on the NYSE at December 31, 2020. On February 17, 2021, the Compensation Committee determined that, based on the performance level attained, this award will not vest.
- (7) This amount represents a time-based phantom unit award under the Enable Midstream Partners Long-Term Incentive Plan, of which 2,581 units will vest on March 2, 2021, 2,581 units will vest on March 1, 2022 and 2,581 units will vest on March 2, 2023. Values were calculated based on a \$5.26 closing price of the Partnership's common units, as reported on the NYSE at December 31, 2020.
- (8) This amount represents a time-based phantom unit award under the Enable Midstream Partners Long-Term Incentive Plan, of which 1,630 units will vest on March 1, 2021 and 1,629 units will vest on March 1, 2022. Values were calculated based on a \$5.26 closing price of the Partnership's common units, as reported on the NYSE at December 31, 2020.
- (9) This amount represents a time-based phantom unit award under the Enable Midstream Partners Long-Term Incentive Plan, which will vest on March 31, 2021. Values were calculated based on a \$5.26 closing price of the Partnership's common units, as reported on the NYSE at December 31, 2020.
- (10) This amount represents a time-based phantom unit award under the Enable Midstream Partners Long-Term Incentive Plan, of which 7,230 units will vest on March 2, 2021, 7,230 units will vest on March 2, 2022 and 7,229 units will vest on March 2, 2023. Values were calculated based on a \$5.26 closing price of the Partnership's common units, as reported on the NYSE at December 31, 2020.
- (11) This amount represents a time-based phantom unit award under the Enable Midstream Partners Long-Term Incentive Plan, of which 4,543 units will vest on March 1, 2021 and 4,543 units will vest on March 1, 2022. Values were calculated based on a \$5.26 closing price of the Partnership's common units, as reported on the NYSE at December 31, 2020.

2020 Option Exercises and Units Vested Table

	Unit Awards	s
Name	Number of Units Acquired on Vesting (#)	Value Realized on Vesting (\$) (1)
(a)	(d)	(e)
Rodney J. Sailor	41,490 (2)	257,238
John P. Laws	14,259 (2)	88,406
Frank J. Antoine Jr.	3,660 (2)	22,692
	1,630 (3)	10,106
Deanna J. Farmer	9,756 (2)	60,487
Mark C. Schroeder	9,732 (2)	60,338
	4,543 (3)	28,167

- (1) The value of the awards was calculated based on the closing price of the Partnership's common units, as reported on the NYSE on the date of vesting.
- (2) These amounts reflect the distribution of time-based phantom units granted on March 1, 2017. The units vested on March 1, 2020
- (3) These amounts reflect the distribution of time-based phantom units granted on March 1, 2019. The units vested on March 1, 2020.

2020 Nonqualified Deferred Compensation Table

Name	Executive Contributions in Last FY (\$) (1)	Registrant Contributions in Last FY (\$) (2)	Aggregate Earnings in Last FY (\$) (3)	Aggregate Withdrawals/Distributions (\$)	Aggregate Balance at Last FYE (\$) (4)
(a)	(b)	(c)	(d)	(e)	(f)
Rodney J. Sailor	_	131,813	88,048	_	807,589
John P. Laws	_	58,253	34,459	_	280,034
Frank J. Antoine Jr.	257,865	22,560	5,692	_	1,237,146
Deanna J. Farmer	_	39,966	26,368	_	232,730
Mark C. Schroeder	_	49,245	42,414	_	272,545

- (1) The amounts disclosed in this column reflect named executive officer contributions to the plan during the fiscal year and are reported as compensation in the "Salary" column of the Summary Compensation Table.
- (2) The amounts disclosed in this column reflect registrant contributions to the plan during the fiscal year and are reported as compensation in the "Non-Qualified Matching Contributions" column of the All Other Compensation Table included in footnote 4 to the Summary Compensation Table.
- (3) Represents earnings on invested funds in each named executive officer's individual account. Earnings are not above-market or preferential.
- (4) The amounts disclosed in this column include the aggregate balance at the end of the last completed fiscal year end of the named executive officer's account and amounts that will be credited to the named executive officer's account in February 2021 with respect to the last completed fiscal year. Of the amounts disclosed, the following amounts were reported as compensation to the named executive officer in the Summary Compensation Table for previous years: Mr. Sailor, \$249,246; Mr. Laws, \$101,931; Mr. Antoine, \$0; Ms. Farmer, \$73,964; and Mr. Schroeder, \$73,715. Of the amounts disclosed, no amounts were reported as compensation to Mr. Antoine in the Summary Compensation Table for previous years because he was not a named executive officer in previous years.

The Enable Midstream Partners Deferred Compensation Plan, a nonqualified deferred compensation plan, was adopted in 2014 and, beginning in 2015, provides a tax-deferred savings plan for certain highly-compensated employees, including our named executive officers, who are selected by the Partnership and whose participation in the partnership sponsored 401(k) plan is restricted due to compensation and contribution limitations of the Internal Revenue Code. Eligible employees may voluntarily defer up to 70% of their base salary and 100% of their bonus earned under the Enable Midstream Partners, LP Short Term Incentive Plan. In addition, the Partnership may make company matching and annual contributions on behalf of employees whose compensation is above the Internal Revenue Code's compensation limitation for 401(k) plans. Participating employees have full discretion over how their contributions to the Deferred Compensation Plan are invested among the offered investment options, and earnings on amounts contributed to the Deferred Compensation Plan are calculated in the same manner and at the same rate as earnings on actual investments. Investment options under the deferred compensation plan mirror those of the Partnership's 401(k) plan. Distributions under the deferred compensation plan are payable upon a separation of service or a "change in control" in either a lump sum or annual installment payments payable over five or ten years at the election of the applicable participant. All amounts in a participant's account are recorded in a notional account. The Partnership has established a "rabbi" trust to hold amounts that are contributed under the deferred compensation plan; however, such amounts contributed to the trust remain assets of the Partnership and subject to the claims of its creditors. For purposes of the Deferred

Table of Contents

Compensation Plan, a "change in control" is defined as a change in the ownership of the employer, a change in effective control of the employer, or a change in the ownership of a substantial portion of the assets of the employer.

Potential Payments Upon Termination or Change-in-Control

Change of Control Plan

Our Compensation Committee of the Board has adopted the Enable Midstream Partners, LP Change of Control Plan to help recruit and retain executives. The change of control benefits are "double trigger," meaning the executive must experience a covered termination during the two years after a change of control. The plan provides that a covered termination occurs if an executive's employment is terminated for any reason other than death, disability, cause or resignation by the executive other than for good reason. The plan also provides that a change of control occurs if: (i) anyone, other than an affiliate of Enable GP, becomes the beneficial owner of more than 50% of the general partner interest in the Partnership; (ii) a plan of complete liquidation of Enable GP or the Partnership is approved; (iii) Enable GP or the Partnership sell or otherwise dispose of all or substantially all of its assets in one or more transactions to anyone other than an affiliate of Enable GP unless either CenterPoint and its affiliates or OGE Energy and its affiliates own at least 50% of the voting securities of the acquirer; or (iv) anyone other than Enable GP or an affiliate of Enable GP becomes the general partner of the Partnership.

The plan provides the following change of control benefits for each of our named executive officers:

- for the President and Chief Executive Officer, a lump-sum cash payment of 2.99 times his annual base salary and short-term incentive plan award target;
- for each Executive Vice President, a lump-sum cash payment of 2.0 times his or her annual base salary and short-term incentive plan award target; and
- for any other officer who is not an Executive Vice President, a lump-sum cash payment of 1.5 times his or her annual base salary and short-term incentive plan award target.

For each of our officers, the plan also provides for a lump-sum cash payment in an amount equal to his or her target bonus under the short-term incentive plan based on eligible earnings through the date of termination and cash payments for certain health and welfare and outplacement benefits. The payment of change of control benefits are subject to the executive's execution, without revocation, of a general waiver and release of claims. The plan also contains standard confidentiality, non-disparagement and non-solicitation provisions.

Long-Term Incentives

Awards to our named executive officers under our long-term incentive plan include change of control benefits. The change of control benefits are "double trigger," meaning the executive must experience a covered termination during the two years after a change of control for accelerated vesting to occur. Awards to our named executive officers under the Long-Term Incentive Plan will vest in the event: (i) we terminate the executive's employment other than for cause within two years following a change in control; or (ii) the executive terminates his or her employment for good reason within two years following a change in control. In the event of a qualifying termination following a change in control, performance unit awards will vest at the greater of target or actual performance. For more information regarding the awards to our named executive officers under our long-term incentive plan, see "Executive Compensation Tables" above.

The following table reflects the potential payments that would be made to our named executive officers under our change of control plan and our long-term incentive plan awards, assuming a termination date of December 31, 2020 and using the closing price of the Partnership's common units of \$5.26 as reported on the NYSE at December 31, 2020.

Other Benefits

The named executive officers may also receive other payments upon termination or a change of control to which they were already entitled to or vested in on such date including amounts under the Deferred Compensation Plan in accordance with the terms of the plan (see "2020 Nonqualified Deferred Compensation").

Name	Cash Severance Payment Upon Change in Control & Covered Termination (\$) (1)	Short-Term Incentive Plan Payment Upon Change in Control & Covered Termination (\$) (2)	Health and Welfare Benefit Payment Upon Change in Control & Covered Termination (\$) (3)	Outplacement Assistance Payment Upon Change in Control & Covered Termination (\$) (4)	Under Long-Term Incentive Plans Upon Change in Control & Covered Termination (\$) (5)	Total (\$)
Rodney J. Sailor	4,541,059	768,219	28,841	25,000	4,088,646	9,451,765
John P. Laws	1,669,700	361,251	38,405	25,000	1,557,269	3,651,625
Frank J. Antoine Jr.	631,381	133,916	15,384	25,000	386,317	1,191,998
Deanna J. Farmer	1,340,064	275,850	19,291	25,000	837,454	2,497,659
Mark C. Schroeder	1,330,264	273,294	38,405	25,000	808,811	2,475,774

⁽¹⁾ Reflects the lump-sum cash payment of the change of control benefit, plus any accrued salary and vacation. The change of control benefit for Mr. Sailor reflects 2.99 times his base salary and short-term incentive target. The change of control benefit for Mr. Laws, Ms. Farmer and Mr. Schroeder reflects 2.00 times their base salary and short-term incentive target. The change of control benefit for Mr. Antoine reflects 1.50 times his base salary and short-term incentive target.

(2) Reflects the lump-sum cash payment of each named executive officer's target short-term incentive bonus.

(4) Reflects the lump-sum cash payment for outplacement assistance.

Potential Severance Payments to Current Chief Executive Officer

Mr. Sailor will be offered a severance agreement that will provide a cash payment of 1.0 times his annual base salary and short-term incentive plan award target upon a termination of his employment for any reason other than death, disability, cause, or resignation other than for good reason that is not a "covered termination" under our change of control plan (described above).

The following table reflects the potential payments that would be made to Mr. Sailor if his severance agreement was effective as of December 31, 2020.

Name	Cash Severance (\$) (1)	Total (\$)
Rodney J. Sailor	1,486,244	1,486,244

⁽¹⁾ Reflects the cash payment of 1.0 times his annual base salary of \$743,122 and his short-term incentive plan award target of \$743,122 as of December 31, 2020.

Pay Ratio Disclosure

As mandated by the Dodd-Frank Act, Item 402(u) of Regulation S-K requires us to disclose the ratio of the compensation of our Chief Executive Officer to the total compensation of our median employee. Mr. Sailor, our Chief Executive Officer, had 2020 annual total compensation of \$4,219,164. Our median employee had 2020 annual total compensation of \$117,047. As a result, the ratio of Mr. Sailor's 2020 annual total compensation to our median employee's 2020 annual total compensation was approximately 36 to 1.

Mr. Sailor's 2020 annual total compensation is reported in the Summary Compensation Table provided in this Form 10-K and includes the dollar value of Mr. Sailor's base salary and bonus (cash and non-cash). Consistent with the calculation of Mr.

⁽³⁾ Reflects the lump-sum cash payment for health and welfare benefit coverage. The benefit for Mr. Sailor reflects the sum of the Employer's portion of the annual premium for medical, dental and vision times 2.99. The benefit for Mr. Laws, Ms. Farmer and Mr. Schroeder reflects the sum of the Employer's portion of the annual premium for medical, dental and vision times 2.00. The benefit for Mr. Antoine reflects the sum of the Employer's portion of the annual premium for medical, dental and vision times 1.50.

⁽⁵⁾ Amounts above include the value of all unvested phantom unit awards and, if applicable, the value of any distribution equivalent rights. All performance unit awards will vest and be paid out as if the applicable performance goals had been satisfied at target levels or actual performance, whichever is greater. The amounts above include the value of all unvested performance unit awards, assuming target level payout and, if applicable, the value of any distribution equivalent rights.

Table of Contents

Sailor's 2020 annual total compensation, our median employee's 2020 annual total compensation includes the dollar value of her or his wages plus overtime and bonus (cash and non-cash).

We chose December 31, 2020 as the date to identify our median employee, and we identified our median employee using a cash compensation measure consistently applied to all employees, which included each employee's cash base salary or wages plus overtime and cash bonus paid under our short-term incentive plan. This measure consistently excluded non-cash compensation, such as non-cash bonus, and also consistently excluded certain cash compensation, such as 401(k) matching contributions. In identifying our median employee, we included both our direct employees and employees of OGE Energy that are seconded to the Partnership because OGE is an affiliated third party. The cash compensation for our direct employees was derived from our payroll records and for employees of OGE that are seconded to the Partnership was derived from OGE Energy's payroll records, in each case for the period from January 1, 2020 through December 31, 2020.

Compensation Committee Report

The Compensation Committee reviewed and discussed the Compensation Discussion and Analysis with management. Based upon this review and discussion, the Compensation Committee recommended that the Compensation Discussion and Analysis be included in the Partnership's Annual Report on Form 10-K for the fiscal year ended December 31, 2020, as filed with the Securities and Exchange Commission.

Alan N. Harris Sean Trauschke R. A. Walker

Director Compensation

The directors of Enable GP currently are Luke R. Corbett, Robert G. Gwin, Alan N. Harris, Ronnie K. Irani, Peter H. Kind, Rodney J. Sailor, and Sean Trauschke, R.A. Walker. In addition, Kristie L. Colvin, Monica Karuturi, Sarah Stafford, Charles B. Walworth serve as alternate directors. Messrs. Corbett and Trauschke, who serve as the representatives of OGE Energy on the Board of Directors, and Messrs. Gwin and Walker, who serve as the representatives of CenterPoint Energy on the Board of Directors, do not receive compensation from Enable GP for their service as directors. In addition, Mr. Sailor, who serves as President and Chief Executive Officer of Enable GP, does not receive any additional compensation for his service as director. Messrs. Harris, Irani and Kind, our "independent directors," who are not officers or employees of Enable GP and who are not representatives of either of our sponsors, received the compensation from Enable GP described below for their service in 2020.

Under the director compensation program approved by the Compensation Committee for 2020, each independent director receives an annual retainer of \$100,000 per year and a grant of a number of common units equal to \$100,000 divided by the average closing price of our common units on the NYSE for the 20 trading days prior to the date of grant. In addition, Mr. Kind receives a fee of \$10,000 per transaction referred to the Conflicts Committee as chairman of the Conflicts Committee and all other participating independent directors receive a fee of \$5,000 per transaction referred to the Conflicts Committee, although no fees were paid to the Conflicts Committee in 2020. Mr. Kind, as the chairman of the Audit Committee, receives an annual retainer for his service of \$20,000, and Mr. Harris, as the chairman of the Compensation Committee, receives an annual retainer for his services of \$15,000.

In addition to compensation, Enable GP's independent directors are reimbursed for out-of-pocket expenses incurred in connection with attending meetings of the Board of Directors and its committees. Also, all of our directors are indemnified for their actions associated with being directors to the fullest extent permitted under Delaware law.

Non-employee directors are also eligible to participate in the Enable Midstream Partners Deferred Compensation Plan, which is not tax-qualified under Section 401 of the Internal Revenue Code and allows participants to defer receipt of certain compensation. The plan allows non-employee directors to defer up to 100% of their cash director fees for a calendar year. Participating directors have full discretion over how their contributions to the plan are invested among the investment options. Earnings on amounts contributed to the plan are calculated in the same manner and at the same rate as earnings on actual investments. A participant's earnings under the plan are not subsidized. None of our non-employee directors participated in the plan in 2020. For additional information of the plan, see the narrative following the "2020 Nonqualified Deferred Compensation Table".

The following table sets forth the compensation earned by the independent directors of Enable GP in 2020:

Name	Fees Earned or Paid in Cash (\$)	Stock Awards (\$) (1)	Option Awards (\$)	Non-Equity Incentive Plan Compensation (\$)	All Other Compensation (\$)	Total (\$)
Alan N. Harris	115,000	90,188				205,188
Ronnie K. Irani	100,000	90,188	_	_	_	190,188
Peter H. Kind	120,000	90,188	_	_	_	210,188

⁽¹⁾ Reflects the aggregate grant date fair value of 2020 unit awards computed in accordance with FASB ASC Topic 718. Awards granted to independent directors vested immediately. See Note 19 to the financial statements for further information.

Item 12. Security Ownership of Certain Beneficial Owners and Management and Related Stockholder Matters

The following table shows the beneficial ownership of units of Enable Midstream Partners, LP as of January 29, 2021 based solely on SEC filings, held by:

- each person or group of persons known by us to be a beneficial owner of 5% or more of the then outstanding units;
- each member of our general partner's board of directors;
- · each named executive officer of our general partner; and
- all directors and executive officers of our general partner as a group.

Percentage of common units is based on 435,565,067 common units outstanding as of January 29, 2021.

	Common beneficially	Series A Preferred Units beneficially owned		
Name of beneficial owner	Number	Percentage	Number	Percentage
CenterPoint Energy, Inc. (1)(6)	233,856,623	53.7 %	14,520,000	100 %
OGE Energy Corp. (2)(7)	110,982,805	25.5 %	_	_
Kristie L. Colvin (1)	<u> </u>	*	_	_
Luke R. Corbett (2)	_	*	_	_
Robert G. Gwin (1)	_	*	_	_
Alan N. Harris (3)	115,617	*	_	_
Ronnie K. Irani (3)	46,110	*	_	_
Monica Karuturi (1)	_	*	_	_
Peter H. Kind ⁽³⁾	61,941	*	_	_
Sarah Stafford (2)	_	*	_	_
Sean Trauschke (2)	21,000	*	_	_
R.A. Walker (1)	_	*	_	_
Charles B. Walworth (2)	_	*	_	_
Rodney J. Sailor (3)	741,055	*	_	_
John P. Laws (3)	207,468	*	_	_
Frank J. Antoine Jr. (5)	78,807	*	_	_
Deanna J. Farmer (3)	171,741	*	_	_
Mark C. Schroeder (4)	171,255	*	_	_
All directors and executive officers as a group (16 people)	1,499,377	*	_	_

Less than 1%

Beneficial Ownership of General Partner Interest

CenterPoint Energy and OGE Energy collectively own our general partner. Our general partner owns a non-economic general partner interest in us and the incentive distribution rights.

^{(1) 1111} Louisiana Street, Houston, Texas 77002

^{(2) 321} North Harvey, P.O. Box 321, Oklahoma City, OK 73101

^{(3) 499} West Sheridan Ave, Suite 1500, Oklahoma City, Oklahoma 73102

^{(4) 910} Louisiana Street, Houston, Texas 77002

^{(5) 5300} Northshore Cove, N. Little Rock, Arkansas, 72118

⁽⁶⁾ Based on a Schedule 13D/A filed with the SEC pursuant to the Exchange Act on December 4, 2020. The common units reported represent the aggregated beneficial ownership by CenterPoint Energy, together with its wholly owned subsidiaries. CenterPoint Energy may be deemed to have sole voting power with respect to 233,856,623 common units. CenterPoint Energy has no shared voting or dispositive power with respect to any of the common units shown. CenterPoint Energy also holds 14,520,000 Series A Preferred Units.

⁽⁷⁾ Based on a Schedule 13G filed with the SEC pursuant to the Exchange Act on February 11, 2015. The common units reported represent the aggregated beneficial ownership by OGE Energy Corp., together with its wholly owned subsidiaries. OGE Energy Corp. may be deemed to have sole voting power with respect to 110,982,805 common units. OGE Energy Corp. has no shared voting or dispositive power with respect to any of the common units shown.

Equity Compensation Plan Information

Plan Category	Number of Securities to be Issued Upon Exercise of Outstanding Options, Warrants, and Rights	Weighted-Average Price of Outstanding Options, Warrants and Rights	Number of Securities Remaining Available for Future Issuance Under Equity Compensation Plan (Excluding Securities Reflected in Column(a))
	(a)	(b)	(c)
Equity Compensation Plans Approved By Security Holders (1)	N/A	N/A	N/A
Equity Compensation Plans Not Approved By Security Holders (2)	_	_	5,234,214

⁽¹⁾ Our Long-Term Incentive Plan was adopted by our general partner for the benefit of our officers, directors and employees. See Item 11. "Executive Compensation-Compensation Discussion and Analysis." The plan provides for the issuance of a total of 13,100,000 common units under the plan.

Item 13. Certain Relationships and Related Transactions, and Director Independence

As of December 31, 2020, CenterPoint Energy owns 233,856,623 common units, representing 53.7% of our common units, and 14,520,000 Series A Preferred Units, representing 100% of our Series A Preferred Units. As of December 31, 2020, OGE Energy owns 110,982,805 common units, representing 25.5% of our common units. Together, CenterPoint Energy and OGE Energy own an aggregate 79.2% of our common units. In addition, CenterPoint Energy owns a 50% management interest and a 40% economic interest in our general partner, and OGE Energy owns a 50% management interest and a 60% economic interest in our general partner. Enable GP, our general partner, owns the non-economic general partner interest in us and all of the incentive distribution rights from us.

Distributions and Payments to Our General Partner and Its Affiliates

The following information summarizes the distributions and payments made or to be made by us to our general partner and its affiliates in connection with our ongoing operation and any liquidation. These distributions and payments were determined by and among affiliated entities and, consequently, may not equal the distributions and payments that would result from arm's-length negotiations.

Distributions of Available Cash to Our General Partner and Its Affiliates

We generally make cash distributions to unitholders pro rata, including affiliates of our general partner as holders of an aggregate of 344,839,428 common units as of December 31, 2020. In addition, if distributions exceed the minimum quarterly distribution and other higher target levels, our general partner will be entitled to increasing percentages of the distributions, up to 50% of the distributions above the highest target level.

Payments to Our General Partner and Its Affiliates

Pursuant to the services agreements, we will reimburse CenterPoint Energy and OGE Energy and their respective affiliates for the payment of certain operating expenses and for the provision of various general and administrative services for our benefit. Please see "—Services Agreements."

Our general partner and its affiliates are entitled to reimbursement for any other expenses they incur on our behalf and any other necessary or appropriate expenses allocable to us or reasonably incurred by our general partner and its affiliates in connection with operating our business to the extent not otherwise covered by the services agreements. Our Partnership Agreement provides that our general partner will determine any such expenses that are allocable to us in good faith.

Withdrawal or Removal of Our General Partner

If our general partner withdraws or is removed, its incentive distribution rights will either be sold to the new general partner for cash or converted into common units, in each case for an amount equal to the fair market value of those interests.

Please read "The Partnership Agreement—Withdrawal or Removal of the General Partner."

Liquidation

Upon our liquidation, the partners, including our general partner, will be entitled to receive liquidating distributions according to their particular capital account balances.

Transactions with CenterPoint Energy and OGE Energy

Registration Rights Related to Common Units

In connection with our initial public offering, the Partnership entered into a registration rights agreement with certain of our unitholders, including affiliates of CenterPoint Energy and OGE Energy. Affiliates of CenterPoint Energy and OGE Energy each have certain rights to require the Partnership to file and maintain a registration statement with respect to the resale of their common units. We are not obligated to effect more than three such demand registrations for CenterPoint Energy and OGE Energy combined. Affiliates of CenterPoint Energy and OGE Energy also each have certain rights to request to "piggyback" onto any registration statement filed by the partnership for the sale of common units by the Partnership (other than pursuant to a demand registration discussed above, or other than for an employee benefit plan) to resell their common units. We have agreed to pay certain expenses in connection with such demand and piggyback registrations and associated resales of common units, excluding any underwriting discounts, selling commissions, transfer taxes applicable to the sale of any common units and any fees and disbursements of the selling unitholder's counsel or any other advisor of the selling unitholder.

Registration Rights Related to Preferred Units

At the closing of the private placement of Series A Preferred Units, the Partnership entered into a registration rights agreement with CenterPoint Energy, pursuant to which, among other things, CenterPoint Energy has certain rights to require the Partnership to file and maintain a registration statement with respect to the resale of the Series A Preferred Units and any other series of preferred units or common units representing limited partnership interests in the Partnership that are issuable upon conversion of the Series A Preferred Units.

Services Agreements

In connection with our formation, we entered into services agreements with each of CenterPoint Energy and OGE Energy pursuant to which they have provided certain administrative services to us that are generally consistent with the level and type of services they provided to each of their respective businesses prior to our formation. The initial term of the services agreements ended April 30, 2016, and the services agreements now continue on a year-to-year basis unless terminated by us at the end of any annual period with at least 90 days' notice. We may also terminate each services agreement, or the provision of any services thereunder, with the approval of our Board of Directors with at least 180 days' notice; provided, however, that the services agreement with OGE Energy, and the provision of payroll and benefit administration services thereunder, may not be terminated until the transitional seconding agreement between the Partnership and OGE Energy is terminated.

Originally, the services provided by CenterPoint Energy and OGE Energy included accounting, finance, legal, risk management, information technology, human resources, and other administrative services. Over time, we have reduced our reliance on administrative services provided by CenterPoint Energy and OGE Energy and, as a result, exercised our option to terminate most of the services provided under the services agreements. As of December 31, 2020, the services provided by OGE Energy primarily consisted of payroll and benefit administration services related to the transitional seconding agreement between the Partnership and OGE Energy.

We are required to reimburse CenterPoint Energy and OGE Energy for their direct expenses or, where the direct expenses cannot reasonably be determined, an allocated cost as set forth in the agreements. Unless otherwise approved by the Board of Directors, our reimbursement obligations are capped at amounts set forth in our annual budget. Under the services agreement, we reimbursed a de minimis amount to CenterPoint Energy and less than \$1 million to OGE Energy, respectively, for the year ended December 31, 2020.

Employee Secondment

In connection with our formation, we entered into an employee transition agreement with CenterPoint Energy and OGE Energy and a transitional seconding agreement with each of CenterPoint Energy and OGE Energy in May 2013, pursuant to which they agreed to second certain of their employees to us. The Partnership transitioned seconded employees from

Table of Contents

CenterPoint Energy and OGE Energy to the Partnership effective January 1, 2015, except for certain employees who are participants under OGE Energy's defined benefit and retiree medical plans, who remain seconded to the Partnership, subject to certain termination rights of the Partnership and OGE Energy. Each of the seconded employees works full time for us and our subsidiaries but remains employed by OGE Energy. We are required to reimburse OGE Energy for certain employment-related costs, including base salary and short and long-term compensation costs and OGE Energy's share of costs related to taxes, insurance and other benefit matters under the agreements. The Partnership's reimbursement of OGE Energy for seconded employee costs arising out of OGE Energy's defined benefit and retiree medical plans is fixed at actual cost subject to a cap of \$5 million in 2020 and thereafter, unless and until secondment is terminated.

Omnibus Agreement

In connection with our formation, we entered into an omnibus agreement that primarily addresses competition restrictions on CenterPoint Energy and OGE Energy. The omnibus agreement provides that both CenterPoint Energy and OGE Energy are prohibited from, directly or indirectly, owning, operating, acquiring or investing in any business engaged in midstream operations located within the United States, other than through us. This requirement applies to both CenterPoint Energy and OGE Energy for so long as either CenterPoint Energy or OGE Energy holds any interest in our general partner or at least 20% of our common units. "Midstream operations" generally means, subject to certain exceptions, the gathering, compression, treatment, processing, blending, transportation, storage, isomerization and fractionation of crude oil and natural gas, its associated production water and enhanced recovery materials such as carbon dioxide, and its respective constituents and the following products: methane, NGLs (Y-grade, ethane, propane, normal butane, isobutane and natural gasoline), condensate, and refined products and distillates (gasoline, refined product blendstocks, olefins, naphtha, aviation fuels, diesel, heating oil, kerosene, jet fuels, fuel oil, residual fuel oil, heavy oil, bunker fuel, cokes, and asphalts).

The prohibition on CenterPoint Energy and OGE Energy either directly or indirectly, owning, operating, acquiring or investing in any business engaged in midstream operations, other than through us, is subject to the following exceptions. CenterPoint Energy or OGE Energy may acquire a business engaged in midstream operations if:

- Such party intends to cease using the midstream operations assets of the business within 12 months of the acquisition of such business; or
- Such party acquires a business with midstream operations having a value in excess of \$50 million (or \$100 million in the aggregate with any of
 such party's other midstream operations assets), and it offers to us the opportunity to acquire the midstream operations assets of such business.

Tax Sharing Agreement

In connection with our formation, we entered into a tax sharing agreement with CenterPoint Energy, OGE Energy and Enable GP on May 1, 2013 pursuant to which we agreed to reimburse them for state income and franchise taxes attributable to our activities (including the activities of our direct and indirect subsidiaries) that is reported on their state income or franchise tax returns filed on a combined or unitary basis. Our general partner is responsible for determining whether CenterPoint Energy and OGE Energy is required to include our activities on a consolidated, combined or unitary tax return. Reimbursements under the agreement equal the amount of tax that we and our subsidiaries would be required to pay if we were to file a consolidated, combined or unitary tax return separate from CenterPoint Energy or OGE Energy. We are required to pay the reimbursement within 90 days of CenterPoint Energy or OGE Energy filing the combined or unitary tax return on which our activity is included, subject to certain prepayment provisions.

Reimbursement of Expenses of Our General Partner

Our general partner does not receive any management fee or other compensation for its management of our partnership; however, our general partner is reimbursed by us for (i) all salary, bonus, incentive compensation and other amounts paid to any employee of the general partner that manages our business and (ii) all overhead and general and administrative expenses allocable to us that are incurred by the general partner. Our Partnership Agreement provides that our general partner determines the expenses that are allocable to us.

Transportation, Storage and Commodity Transactions with Affiliates of CenterPoint Energy and OGE Energy

Transportation and Storage Agreements with CenterPoint Energy

EGT provides natural gas transportation and storage services to CenterPoint Energy's LDCs in Arkansas, Louisiana, Oklahoma and Northeast Texas under a combination of contracts that include the following types of services: firm transportation, firm transportation with seasonal demand, firm storage, no-notice transportation with storage and maximum rate firm transportation. The firm transportation, firm transportation with seasonal demand, firm storage and no-notice transportation with storage contracts were extended and have term running through March 31, 2030. The maximum rate firm transportation contracts were also extended and have terms running through March 31, 2024. For the year ended December 31, 2020, we recorded revenues from CenterPoint Energy's LDCs of \$100 million for natural gas transportation and storage services.

We repair and maintain our transportation systems as necessary to continue the safe and reliable operations of our pipelines. From time to time, the repair and maintenance of our pipelines impacts the delivery points where our customers receive natural gas from our transportation systems. On occasion, those impacts require our customers to modify their receipt facilities in order to continue to receive natural gas from our pipelines. Under those circumstances, we may agree to reimburse the costs that our customers incur to make the required modifications. For the year ended December 31, 2020, we reimbursed CenterPoint Energy's LDCs less than \$1 million in connection with receipt facility modifications that were necessitated by the repair and maintenance of our pipelines.

Transportation and Storage Agreements with OGE Energy

EOIT provides no-notice load-following transportation and storage services to four of OGE Energy's generating facilities. Service is provided to three generating facilities under a transportation agreement with a primary term through May 1, 2024, which will remain in effect from year to year thereafter unless either party provides notice of termination to the other party at least 180 days prior to the commencement of the succeeding annual period. Service is provided to one additional generating facility in Muskogee, Oklahoma under a transportation agreement with a primary term through December 1, 2038. For the year ended December 31, 2020, we recorded revenues from OGE Energy of \$38 million for natural gas transportation and storage services.

Natural Gas Sales and Purchases

From time to time, we sell natural gas volumes to affiliates of CenterPoint Energy and OGE Energy or purchase natural gas volumes from affiliates of CenterPoint Energy through a combination of forward, monthly and daily transactions. We enter into these physical natural gas transactions in the normal course of business based upon relevant market prices. In the year ended December 31, 2020, we recorded revenues of \$1 million from gas sales to CenterPoint Energy and revenues of \$10 million from gas sales to OGE Energy. In addition, we recorded \$1 million and \$24 million for costs of natural gas purchases from CenterPoint Energy and OGE Energy in the year ended December 31, 2020 respectively.

Review, Approval or Ratification of Transactions with Related Persons

The Board of Directors has adopted a related party transactions policy providing that the Board of Directors or its authorized committee will review on at least a quarterly basis all related person transactions that are required to be disclosed under SEC rules and, when appropriate, initially authorize or ratify all such transactions. In the event that the Board of Directors or its authorized committee considers ratification of a related person transaction and determines not to so ratify, the related party transactions policy will provide that our management will make all reasonable efforts to cancel or annul the transaction.

The related party transactions policy provides that, in determining whether or not to recommend the initial approval or ratification of a related person transaction, the Board of Directors or its authorized committee should consider all of the relevant facts and circumstances available, including (if applicable) but not limited to: (1) whether there is an appropriate business justification for the transaction; (2) the benefits that accrue to us as a result of the transaction; (3) the terms available to unrelated third parties entering into similar transactions; (4) the impact of the transaction on a director's independence (in the event the related person is a director, an immediate family member of a director or an entity in which a director or an immediate family member of a director is a partner, shareholder, member or executive officer); (5) the availability of other sources for comparable products or services; (6) whether it is a single transaction or a series of ongoing, related transactions; and (7) whether entering into the transaction would be consistent with the code of business conduct and ethics.

Pursuant to our related party transactions policy, the Board of Directors has authorized natural gas transportation and storage agreements with CenterPoint Energy and OGE Energy and their respective affiliates as well as natural gas sale and purchase transactions with CenterPoint Energy and OGE Energy and their respective affiliates. With respect to natural gas transportation and storage agreements, the Board of Directors has determined that because the rates, charges, and other terms for transportation and storage services are subject to regulation, the terms available to CenterPoint Energy and OGE Energy are on terms no less favorable to us than those generally provided to or available from unrelated third parties entering into similar transactions. With respect to natural gas sale and purchase transactions, the Board of Directors has determined that because there is a robust, liquid market for natural gas, with transparent price determination by market conditions with reference to indexes, the terms available to CenterPoint Energy and OGE Energy are on terms no less favorable to us than those generally provided to or available from unrelated third parties entering into similar transactions.

Many of the other related party transactions policy described above were entered into prior to the closing of our initial public offering and, as a result, were not reviewed under our related party transactions policy. These transactions were entered into by and among affiliated entities and, consequently, may not reflect terms that would result from arm's-length negotiations. Because some of these agreements relate to our formation and, by their nature, would not occur in a third-party situation, it is not possible to determine what the differences would be in the terms of these transactions when compared to the terms of transactions with an unaffiliated third party. We believe the terms of these agreements to be comparable to the terms of agreements used in similarly structured transactions.

Director Independence

Because we are a publicly traded partnership, the NYSE does not require our Board of Directors to have a majority of independent directors. For a discussion of the independence of our Board of Directors, please see "Item 10. Directors, Executive Officers and Corporate Governance—Management of the Partnership."

Item 14. Principal Accountant Fees and Services

We have engaged Deloitte & Touche LLP as our independent registered public accounting firm. The following table summarizes the fees we have paid Deloitte & Touche LLP to audit the Partnership's annual Consolidated Financial Statements and for other services for each of the last two fiscal years:

	_	2020	2019
		(In th	ousands)
Audit fees	\$	1,732	\$ 1,741
Audit-related fees		40	237
Tax		69	179
Total	\$	1,841	\$ 2,157

Audit fees are primarily for audit of the Partnership's Consolidated Financial Statements and reviews of the Partnership's financial statements included in the Form 10-Qs.

Audit-related fees for the years ended December 31, 2020 and 2019, include fees associated with comfort letters issued in connection with registration statements filed by the Partnership or its affiliates.

Tax fees represent amounts we were billed in each of the years presented for professional services rendered in connection with tax compliance, tax advice and tax planning. This category primarily includes services relating to the preparation of Unitholder annual K-1 statements in 2019, and the preparation of U.S. federal and state income tax returns for Enable Midstream Partners, LP in 2019 and 2020. These services primarily relate to the tax years ended December 31, 2019 and 2018.

Audit Committee Approval of Audit and Non-Audit Services

The Audit Committee of the Enable GP Board of Directors is responsible for pre-approving audit and non-audit services performed by Deloitte & Touche LLP. In addition to its approval of the audit engagement, the Audit Committee takes action at least annually to authorize the independent auditor's performance of several specific types of services within the categories of audit-related services and tax services. Audit-related services include assurance and related services that are reasonably related to the performance of the audit or review of the financial statements or that are traditionally performed by the independent

auditor. Tax services include compliance-related services such as services involving tax filings, as well as consulting services such as tax planning, transaction analysis and opinions. Additional services are subject to preapproval if they are outside the specific types of services included in the periodic approvals or if they are in excess of the fee limitations in the periodic approvals. The Audit Committee may delegate preapproval authority to one or more members, provided that the delegated decision must be presented to the Audit Committee at its next scheduled meeting.

The Audit Committee has approved the appointment of Deloitte & Touche LLP as our independent registered public accounting firm to conduct the audit of the Partnership's Consolidated Financial Statements for the year ended December 31, 2020.

Part IV

Item 15. Exhibits and Financial Statement Schedules

The following exhibits are filed as part of this report:

(1) Financial Statements

The financial statements required by this Item 15(a)(1) are set forth in Item 8.

(2) Financial Statement Schedules

No schedules are required to be presented.

(3) Exhibits:

Exhibits not incorporated by reference to a prior filing are designated by a cross (+); all exhibits not so designated are incorporated by reference to a prior filing as indicated. Management contracts and compensatory plans and arrangements are designated by a star (*).

Agreements included as exhibits are included only to provide information to investors regarding their terms. Agreements listed below may contain representations, warranties and other provisions that were made, among other things, to provide the parties thereto with specified rights and obligations and to allocate risk among them, and no such agreement should be relied upon as constituting or providing any factual disclosures about Enable Midstream Partners, LP, any other persons, any state of affairs or other matters.

Exhibit Number	Description	Report or Registration Statement	SEC File or Registration Number	Exhibit Reference
<u>2.1</u>	Master Formation Agreement dated as of March 14, 2013 by and among CenterPoint Energy, Inc., OGE Energy Corp., Bronco Midstream Holdings, LLC and Bronco Midstream Holdings II, LLC	Registrant's registration statement on Form S-1, filed on November 26, 2013	File No. 333- 192542	Exhibit 2.1
<u>2.2</u>	Agreement and Plan of Merger, dated as of February 16, 2021 by and among Energy Transfer LP. Elk Merger Sub LLC. Elk GP Merger Sub LLC, Enable Midstream Partners, LP, Enable GP, LLC, solely for purposes of Section 2.1(a)(i).therein, LE GP, LLC and, solely for purposes of Section 1.1(b)(i), CenterPoint Energy, Inc. **	Registrant's Form 8-K filed February 17, 2021	File No. 001- 36413	Exhibit 2.1
<u>3.1</u>	Certificate of Limited Partnership of CenterPoint Energy Field Services LP, as amended	Registrant's registration statement on Form S-1, filed on November 26, 2013	File No. 333- 192542	Exhibit 3.1
<u>3.2</u>	Fifth Amended and Restated Agreement of Limited Partnership of Enable Midstream Partners, LP	Registrant's Form 8-K filed November 15, 2017	File No. 001- 36413	Exhibit 3.1
<u>4.1</u>	Specimen Unit Certificate representing common units (included with Second Amended and Restated Agreement of Limited Partnership of Enable Midstream Partners, LP as Exhibit A thereto)	Registrant's Form 8-K filed April 22, 2014	File No. 001- 36413	Exhibit 3.1
<u>4.2</u>	<u>Indenture, dated as of May 27, 2014, between Enable Midstream Partners, LP and U.S. Bank National Association, as trustee</u>	Registrant's Form 8-K filed May 29, 2014	File No. 001- 36413	Exhibit 4.1
4.3	First Supplemental Indenture, dated as of May 27, 2014, by and among Enable Midstream Partners, LP, CenterPoint Energy Resources Corp., as guarantor, and U.S. Bank National Association, as trustee	Registrant's Form 8-K filed May 29, 2014	File No. 001- 36413	Exhibit 4.2

4.4	Registration Rights Agreement, dated as of May 27, 2014, by and among Enable Midstream Partners, LP, CenterPoint Energy Resources Corp., as guarantor, and RBS Securities Inc., Merrill Lynch, Pierce, Fenner & Smith Incorporated, Credit Suisse Securities (USA) LLC, and RBC Capital Markets, LLC, as representatives of the initial purchasers	Registrant's Form 8-K filed May 29, 2014	File No. 001-36413	Exhibit 4.3
<u>4.5</u>	Registration Rights Agreement, dated as of February 18, 2016, by and between Enable Midstream Partners, LP and CenterPoint Energy, Inc.	Registrant's Form 8-K filed February 19, 2016	File No. 001- 36413	Exhibit 4.1
<u>4.6</u>	Second Supplemental Indenture, dated as of March 9, 2017, by and among Enable Midstream Partners, LP, CenterPoint Energy Resources Corp., as guarantor, and U.S. Bank National Association, as trustee	Registrant's Form 8-K filed March 9, 2017	File No. 001- 36413	Exhibit 4.2
<u>4.7</u>	<u>Third Supplemental Indenture, dated as of May 10, 2018, between Enable Midstream Partners, LP and U.S. Bank National Association, as trustee</u>	Registrant's Form 8-K filed May 10, 2018	File No. 001- 36413	Exhibit 4.2
<u>4.8</u>	Fourth Supplemental Indenture, dated as of September 13, 2019, between Enable Midstream Partners, LP and U.S. Bank National Association, as trustee	Registrant's Form 8-K filed September 13, 2019	File No. 001- 36413	Exhibit 4.2
<u>4.9</u>	Description of Common Units	Registrant's Form 10-K filed February 19, 2020	File No. 001- 36413	Exhibit 4.9
<u>10.1</u>	Omnibus Agreement dated as of May 1, 2013 among CenterPoint Energy, Inc., OGE Energy Corp., Enogex Holdings LLC and CenterPoint Energy Field Services LP	Registrant's registration statement on Form S-1, filed on November 26, 2013	File No. 333- 192542	Exhibit 10.6
<u>10.2</u>	Services Agreement, dated as of May 1, 2013 between CenterPoint Energy, Inc. and CenterPoint Energy Field Services LP	Registrant's registration statement on Form S-1, filed on November 26, 2013	File No. 333- 192542	Exhibit 10.7
10.3	Services Agreement, dated as of May 1, 2013 between OGE Energy Corp. and CenterPoint Energy Field Services LP	Registrant's registration statement on Form S-1, filed on November 26, 2013		Exhibit 10.8
<u>10.4</u>	Employee Transition Agreement, dated as of May 1, 2013 among CNP OGE GP LLC, CenterPoint Energy, Inc. and OGE Energy Corp	Registrant's registration statement on Form S-1, filed on November 26, 2013	File No. 333- 192542	Exhibit 10.9
10.5	CNP Transitional Seconding Agreement, dated as of May 1, 2013 between CenterPoint Energy Field Services LP and CenterPoint Energy, Inc.	Registrant's registration statement on Form S-1, filed on November 26, 2013		Exhibit 10.10
<u>10.6</u>	OGE Transitional Seconding Agreement, dated as of May 1, 2013 between CenterPoint Energy Field Services LP and OGE Energy Corp	Registrant's registration statement on Form S-1, filed on November 26, 2013		Exhibit 10.11
10.7	Registration Rights Agreement dated as of May 1, 2013 by and among CenterPoint Energy Field Services LP, CenterPoint Energy Resources Corp., OGE Enogex Holdings LLC, and Enogex Holdings LLC	Registrant's registration statement on Form S-1, filed on November 26, 2013	File No. 333- 192542	Exhibit 10.12
10.8*	OGE Energy Corp. Involuntary Severance Benefits Plans for Officers (applicable only to officers of Enogex LLC seconded to Enable Midstream Partners, LP or Enable GP, LLC or one of its subsidiaries)	Registrant's registration statement on Form S-1, filed on November 26, 2013		Exhibit 10.13
10.9*	Enable Midstream Partners, LP Long Term Incentive Plan	Registrant's registration statement on Form S-1, filed on March 17, 2014	File No. 333- 192542	Exhibit 10.18
<u>10.10*</u>	Enable Midstream Partners, LP Short Term Incentive Plan	Registrant's registration statement on Form S-1, filed on March 17, 2014	File No. 333- 192542	Exhibit 10.19
<u>10.11</u>	First Amendment to Employee Transition Agreement, dated as of October 22, 2014 by and among Enable GP, LLC, CenterPoint Energy, Inc. and OGE Energy Corp	Registrant's Form 10-Q filed November 4, 2014	File No. 001- 36413	Exhibit 10.1
<u>10.12</u>	First Amendment to OGE Transitional Seconding Agreement, dated as of October 22, 2014, between OGE Energy Corp. and Enable Midstream Partners, LP	Registrant's Form 10-Q filed November 4, 2014	File No. 001- 36413	Exhibit 10.2
<u>10.13</u>	First Amendment to Services Agreement, dated as of October 22, 2014, between OGE Energy Corp and Enable Midstream Partners, LP	Registrant's Form 10-Q filed November 4, 2014	File No. 001- 36413	Exhibit 10.3
<u>10.14*</u>	First Amendment to Enable Midstream Partners, LP Short Term Incentive Plan	Registrant's Form 10-K filed on February 18, 2015	File No. 001- 36413	Exhibit 10.16
<u>10.15*</u>	Form of Annual Performance Unit Award Agreement for Senior Officers under the Enable Midstream Partners, LP Long Term Incentive Plan	Registrant's Form 8-K filed June 3, 2015	File No. 001- 36413	Exhibit 10.1
<u>10.16*</u>	Form of Annual Restricted Unit Award Agreement for Senior Officers under the Enable Midstream Partners, LP Long Term Incentive Plan	Registrant's Form 8-K filed June 3, 2015	File No. 001- 36413	Exhibit 10.2
10.17	Amended and Restated Revolving Credit Agreement dated April 6, 2018 by and among Enable Midstream Partners, LP and Citibank, N.A., as sole administrative agent, Citigroup Global Markets, Inc., Merrill Lynch, Pierce, Fenner & Smith Incorporated, RBC Capital Markets, MUFG Bank, LTD, and Wells Fargo Securities, as joint lead arrangers and joint bookrunners, Bank of America, N.A. and Wells Fargo Bank, N.A., as co-syndication agents, Royal Bank of Canada and MUFG Bank, LTD., as co-documentation agents, and the several lenders from time to time party thereto and the letter of credit issuers from time to time party thereto relating to a \$1,750,000,000 five-year unsecured revolving credit facility	Registrant's Form 8-K filed April 9, 2018	File No. 001- 36413	Exhibit 10.1

<u>10.18</u>	Term Loan Agreement, dated as of January 29, 2019, by and among Enable Midstream Partners, LP and Bank of America, N.A., as administrative agent, and the several lenders from time to time party thereto relating to a \$1,000,000,000 three-year unsecured term loan facility	Registrant's Form 10-Q filed May 1, 2019	, File No. 001- 36413	Exhibit 10.1
<u>10.19*</u>	Enable Midstream Partners Deferred Compensation Plan effective January 1, 2015	Registrant's Form 10-K filed on February 17, 2016	File No. 001- 36413	Exhibit 10.21
10.20*	Enable Midstream Partners Deferred Compensation Plan Adoption Agreement effective January 1, 2015	Registrant's Form 10-K filed on February 17, 2016	File No. 001- 36413	Exhibit 10.22
<u>10.21*</u>	Second Amendment to Enable Midstream Partners, LP Short Term Incentive Plan Effective February 16, 2016	Registrant's Form 10-K filed on February 17, 2016	File No. 001- 36413	Exhibit 10.23
10.22*	Enable Midstream Partners, LP Long Term Incentive Plan Annual Performance Unit Award Agreement for Senior Officers	Registrant's Form 10-K filed on February 17, 2016	File No. 001- 36413	Exhibit 10.24
10.23*	Enable Midstream Partners, LP Long Term Incentive Plan Annual Phantom Unit Award Agreement for Senior Officers	Registrant's Form 10-K filed on February 17, 2016	File No. 001- 36413	Exhibit 10.25
10.24*	Special Severance Agreement and General Release by and between Enable Midstream Services, LLC and Paul A. Weissgarber	Registrant's Form 10-Q filed May 4, 2016	File No. 001- 36413	Exhibit 10.2
10.25	<u>Purchase Agreement by and between Enable Midstream Partners, LP and CenterPoint Energy, Inc. dated January 28, 2016</u>	Registrant's Form 8-K filed February 1, 2016	File No. 001- 36413	Exhibit 10.1
10.26	ATM Equity Offering Sales Agreement dated as of May 12, 2017	Registrant's Form 8-K filed May 12 2017	File No. 001- , 36413	Exhibit 1.1
<u>10.27*</u>	First Amendment to Enable Midstream Partners Deferred Compensation Plan Adoption Agreement effective January 1, 2015	Registrant's Form 10-Q filed August 1, 2017	File No. 001- 36413	Exhibit 10.2
10.28*	Enable Midstream Partners, LP Long Term Incentive Plan Annual Performance Unit Award Agreement for Senior Officers	Registrant's Form 10-K filed on February 19, 2019	File No. 001- 36413	Exhibit 10.29
10.29*	Enable Midstream Partners, LP Long Term Incentive Plan Annual Phantom Unit Award Agreement for Senior Officers	Registrant's Form 10-K filed on February 19, 2019	File No. 001- 36413	Exhibit 10.30
10.30*	Enable Midstream Partners, LP Change of Control Plan	Registrant's Form 10-Q filed August 5, 2020	File No. 001- 36413	Exhibit 10.1
<u>10.31</u>	Support Agreement, dated as of February 16, 2021, by and among Energy Transfer LP, Elk Merger Sub LLC, Elk GP Merger Sub LLC, Enable Midstream Partners, LP, Enable GP, LLC and CenterPoint Energy, Inc.	Registrant's Form 8-K filed February 17, 2021	File No. 001- 36413	Exhibit 10.1
10.32	Support Agreement, dated as of February 16, 2021, by and among Energy Transfer LP, Elk Merger Sub LLC, Elk GP Merger Sub LLC, Enable Midstream Partners, LP, Enable GP, LLC and OGE Energy Corp.	Registrant's Form 8-K filed February 17, 2021	File No. 001- 36413	Exhibit 10.2
<u>+21.1</u>	Subsidiaries of the Partnership			
<u>+23.1</u>	Consent of Deloitte & Touche, LLP			
<u>+31.1</u>	Rule 13a-14(a)/15d-14(a) Certification of principal executive officer pursuant to Section 302 of the Sarbanes-Oxley Act of 2002			
<u>+31.2</u>	Rule 13a-14(a)/15d-14(a) Certification of principal financial officer pursuant to Section 302 of the Sarbanes-Oxley Act of 2002			
<u>+32.1</u>	Section 1350 Certification of principal executive officer			
<u>+32.2</u>	Section 1350 Certification of principal financial officer			
+101.INS	XBRL Instance Document			
+101.SCH	XBRL Taxonomy Schema Document			
+101.PRE	XBRL Taxonomy Presentation Linkbase Document			
+101.LAB	XBRL Taxonomy Label Linkbase Document			
	XBRL Taxonomy Label Linkbase Document			
	XBRL Definition Linkbase Document			
+104	Cover Page Interactive Data File - the cover page XBRL tags are embedded within the Inline XBRL document contained in Exhibit 101			

^{**} All schedules to the Merger Agreement have been omitted pursuant to Item 601(b)(2) of Regulation S-K. A copy of any omitted schedule and/or exhibit will be furnished to the SEC upon request.

Pursuant to Item 601(b)(4)(iii)(A) of Regulation S-K, Enable Midstream Partners, LP has not filed as exhibits to this Form 10-K certain long-term debt instruments, including indentures, under which the total amount of securities authorized does not exceed 10% of the total assets of Enable Midstream Partners, LP and its subsidiaries on a consolidated basis. Enable Midstream Partners, LP hereby agrees to furnish a copy of any such instrument to the SEC upon request.

Item 16. Form 10-K Summary

Not applicable.

SIGNATURE

Pursuant to the requirements of the Securities Exchange Act of 1934, the Registrant has duly caused this report to be signed on its behalf by the undersigned, thereunto duly authorized.

ENABLE MIDSTREAM PARTNERS, LP

(Registrant)

By: ENABLE GP, LLC Its general partner

Date: February 24, 2021 By: /s/ Tom Levescy

Tom Levescy

Senior Vice President, Chief Accounting Officer and Controller

(Principal Accounting Officer)

Pursuant to the requirements of the Securities Exchange Act of 1934, the Registrant has duly caused this report to be signed on its behalf by the undersigned, thereunto duly authorized.

<u>Signature</u>	<u>Title</u>	<u>Date</u>
/s/ Rodney J. Sailor Rodney J. Sailor	President and Chief Executive Officer and Director (Principal Executive Officer)	February 24, 2021
/s/ John P. Laws John P. Laws	Executive Vice President, Chief Financial Officer and Treasurer (Principal Financial Officer)	February 24, 2021
/s/ Tom Levescy Tom Levescy	Senior Vice President, Chief Accounting Officer and Controller (Principal Accounting Officer)	February 24, 2021
/s/ Robert G. Gwin Robert G. Gwin	Chairman of the Board	February 24, 2021
/s/ Luke R. Corbett Luke R. Corbett	Director	February 24, 2021
/s/ Sean Trauschke Sean Trauschke	Director	February 24, 2021
/s/ R. A. Walker R.A. Walker	Director	February 24, 2021
/s/ Alan N. Harris Alan N. Harris	Director	February 24, 2021
/s/ Ronnie K. Irani Ronnie K. Irani	Director	February 24, 2021
/s/ Peter H. Kind Peter H. Kind	Director	February 24, 2021

Subsidiaries of Enable Midstream Partners, LP

Subsidiary	State of Incorporation
Enable Gas Gathering, LLC	Oklahoma
Enable Gas Transmission, LLC	Delaware
Enable Gathering & Processing, LLC	Oklahoma
Enable Oklahoma Intrastate Transmission, LLC	Delaware
Enable Products, LLC	Oklahoma

CONSENT OF INDEPENDENT REGISTERED PUBLIC ACCOUNTING FIRM

We consent to the incorporation by reference in Registration Statement No. 333-212192 on Form S-3D, Registration Statement No. 333-195226 on Form S-8 and Registration No. 333-224698 on Form S-3ASR of our reports dated February 24, 2021 relating to the consolidated financial statements of Enable Midstream Partners, LP and subsidiaries, (collectively the "Partnership"), and the effectiveness of the Partnership's internal control over financial reporting, appearing in this Annual Report on Form 10-K of the Partnership for the year ended December 31, 2020.

/s/ DELOITTE & TOUCHE LLP

Oklahoma City, Oklahoma February 24, 2021

CERTIFICATIONS

- I, Rodney J. Sailor, certify that:
- 1. I have reviewed this annual report on Form 10-K of Enable Midstream Partners, LP;
- 2. Based on my knowledge, this report does not contain any untrue statement of a material fact or omit to state a material fact necessary to make the statements made, in light of the circumstances under which such statements were made, not misleading with respect to the period covered by this report;
- 3. Based on my knowledge, the financial statements, and other financial information included in this report, fairly present in all material respects the financial condition, results of operations and cash flows of the registrant as of, and for, the periods presented in this report;
- 4. The registrant's other certifying officer(s) and I are responsible for establishing and maintaining disclosure controls and procedures (as defined in Exchange Act Rules 13a-15(e) and 15d-15(e)) and internal control over financial reporting (as defined in Exchange Act Rules 13a-15(f) and 15d-15(f)) for the registrant and have:
- a) Designed such disclosure controls and procedures, or caused such disclosure controls and procedures to be designed under our supervision, to ensure that material information relating to the registrant, including its consolidated subsidiaries, is made known to us by others within those entities, particularly during the period in which this report is being prepared;
- b) Designed such internal control over financial reporting, or caused such internal control over financial reporting to be designed under our supervision, to provide reasonable assurance regarding the reliability of financial reporting and the preparation of financial statements for external purposes in accordance with generally accepted accounting principles;
- c) Evaluated the effectiveness of the registrant's disclosure controls and procedures and presented in this report our conclusions about the effectiveness of the disclosure controls and procedures, as of the end of the period covered by this report based on such evaluation; and
- d) Disclosed in this report any change in the registrant's internal control over financial reporting that occurred during the registrant's most recent fiscal quarter (the registrant's fourth fiscal quarter in the case of an annual report) that has materially affected, or is reasonably likely to materially affect, the registrant's internal control over financial reporting; and
- 5. The registrant's other certifying officer(s) and I have disclosed, based on our most recent evaluation of internal control over financial reporting, to the registrant's auditors and the audit committee of the registrant's board of directors (or persons performing the equivalent functions):
- a) All significant deficiencies and material weaknesses in the design or operation of internal control over financial reporting which are reasonably likely to adversely affect the registrant's ability to record, process, summarize and report financial information; and
- b) Any fraud, whether or not material, that involves management or other employees who have a significant role in the registrant's internal control over financial reporting.

Date: February 24, 2021

/s/ Rodney J. Sailor

Rodney J. Sailor President and Chief Executive Officer, Enable GP, LLC, the General Partner of Enable Midstream Partners, LP (Principal Executive Officer)

CERTIFICATIONS

- I, John P. Laws, certify that:
- 1. I have reviewed this annual report on Form 10-K of Enable Midstream Partners, LP;
- 2. Based on my knowledge, this report does not contain any untrue statement of a material fact or omit to state a material fact necessary to make the statements made, in light of the circumstances under which such statements were made, not misleading with respect to the period covered by this report;
- 3. Based on my knowledge, the financial statements, and other financial information included in this report, fairly present in all material respects the financial condition, results of operations and cash flows of the registrant as of, and for, the periods presented in this report;
- 4. The registrant's other certifying officer(s) and I are responsible for establishing and maintaining disclosure controls and procedures (as defined in Exchange Act Rules 13a-15(e) and 15d-15(e)) and internal control over financial reporting (as defined in Exchange Act Rules 13a-15(f) and 15d-15(f)) for the registrant and have:
- a) Designed such disclosure controls and procedures, or caused such disclosure controls and procedures to be designed under our supervision, to ensure that material information relating to the registrant, including its consolidated subsidiaries, is made known to us by others within those entities, particularly during the period in which this report is being prepared;
- b) Designed such internal control over financial reporting, or caused such internal control over financial reporting to be designed under our supervision, to provide reasonable assurance regarding the reliability of financial reporting and the preparation of financial statements for external purposes in accordance with generally accepted accounting principles;
- c) Evaluated the effectiveness of the registrant's disclosure controls and procedures and presented in this report our conclusions about the effectiveness of the disclosure controls and procedures, as of the end of the period covered by this report based on such evaluation; and
- d) Disclosed in this report any change in the registrant's internal control over financial reporting that occurred during the registrant's most recent fiscal quarter (the registrant's fourth fiscal quarter in the case of an annual report) that has materially affected, or is reasonably likely to materially affect, the registrant's internal control over financial reporting; and
- 5. The registrant's other certifying officer(s) and I have disclosed, based on our most recent evaluation of internal control over financial reporting, to the registrant's auditors and the audit committee of the registrant's board of directors (or persons performing the equivalent functions):
- a) All significant deficiencies and material weaknesses in the design or operation of internal control over financial reporting which are reasonably likely to adversely affect the registrant's ability to record, process, summarize and report financial information; and
- b) Any fraud, whether or not material, that involves management or other employees who have a significant role in the registrant's internal control over financial reporting.

Date: February 24, 2021

/s/ John P. Laws

John P. Laws

Executive Vice President, Chief Financial Officer and Treasurer, Enable GP, LLC, the General Partner of Enable Midstream Partners, LP (Principal Financial Officer)

CERTIFICATION PURSUANT TO 18 U.S.C. SECTION 1350 AS ADOPTED PURSUANT TO SECTION 906 OF THE SARBANES-OXLEY ACT OF 2002

In connection with the annual report of Enable Midstream Partners, LP (the Partnership) on Form 10-K for the period ended December 31, 2020, as filed with the Securities and Exchange Commission (the Report), I, Rodney J. Sailor, President and Chief Executive Officer of Enable GP, LLC, the general partner of the Partnership, certify, pursuant to 18 U.S.C. Section 1350, as adopted pursuant to Section 906 of the Sarbanes-Oxley Act of 2002, that:

- 1. The Report fully complies with the requirements of Section 13(a) or 15(d) of the Securities Exchange Act of 1934; and
- 2. The information contained in the Report fairly presents, in all material respects, the financial condition and results of operations of the Partnership.

Date: February 24, 2021

/s/ Rodney J. Sailor

Rodney J. Sailor President and Chief Executive Officer, Enable GP, LLC, the General Partner of Enable Midstream Partners, LP (Principal Executive Officer)

CERTIFICATION PURSUANT TO 18 U.S.C. SECTION 1350 AS ADOPTED PURSUANT TO SECTION 906 OF THE SARBANES-OXLEY ACT OF 2002

In connection with the annual report of Enable Midstream Partners, LP (the Partnership) on Form 10-K for the period ended December 31, 2020, as filed with the Securities and Exchange Commission (the Report), I, John P. Laws, Executive Vice President, Chief Financial Officer, and Treasurer of Enable GP, LLC, the general partner of the Partnership, certify, pursuant to 18 U.S.C. Section 1350, as adopted pursuant to Section 906 of the Sarbanes-Oxley Act of 2002, that:

- 1. The Report fully complies with the requirements of Section 13(a) or 15(d) of the Securities Exchange Act of 1934; and
- 2. The information contained in the Report fairly presents, in all material respects, the financial condition and results of operations of the Partnership.

Date: February 24, 2021

/s/ John P. Laws

John P. Laws
Executive Vice President, Chief Financial Officer and Treasurer, Enable GP, LLC, the General Partner of Enable Midstream Partners, LP
(Principal Financial Officer)